MICHIGAN DEPARTMENT OF CORRECTIONS 2013 STATISTICAL REPORT

Rick Snyder, Governor

Daniel H. Heyns, Director Michigan Department of Corrections

June 23, 2014 (See next page for a list of revisions and releases.)

Release History

April 4, 2014 • Initial Release includes A Section

June 23, 2014 • Added B, C, D, E, F, H & J Sections

2013 STATISTICAL REPORT

INTRODUCTION

Since the 2000 edition of the MDOC Statistical Report, bound paper copies have no longer been produced and distributed. Instead, these annual statistical reports are published only on the official MDOC web site on the Internet. The MDOC home page web address is http://www.michigan.gov/corrections, and the Statistical Reports are located under the *Publications & Information* link.

The crime breakdowns in the core tables of the first three sections of the report, regarding felony court dispositions, prison intake and prison population, are all based on the longer 10-character offense codes, as was first shown in the 1999 report. They are also sorted by offense code rather than by crime frequency or maximum term. Since the new sort order keeps sequential offense codes together, similar crimes that have identical maximum penalties are no longer consolidated. This new level of detail provides much richer information than in the past.

However, the additional detail also makes the crime tables much longer; the reader must be careful to watch for related offense codes when attempting to examine the data for a particular type of crime. For example, several separate offense codes now appear for the crime of first degree criminal sexual conduct (750.520B--) in each crime table, because each code represents a specific characteristic of the offense.

Summary narrative reflecting on the Department's observations about what the data show has again been kept to a minimum, as the Department now produces a separate Annual Report for that purpose.

Section Overview

This report is divided into ten major sections (A-J).

- Section A, Court Dispositions, contains data on statewide felony court dispositions broken down by offense, sentencing jurisdiction, and type of disposition.
- Section B, Prison Commitments, provides prison intake data by the number and characteristics of new prisoners received by the Department.
- Section C, Prisoner Population, presents descriptions of Michigan's correctional facilities

- and statistics regarding the characteristics of the prisoner population.
- Section D, Parole Board, summarizes data on offender movement to parole and Parole Board activity and decisions, and examines the parole outcomes.
- Section E, Probation and Parole Supervision, contains data and information regarding the community supervision programs and functions of the Department's Field Operations Administration (FOA).
- Section F, Department Operations, contains data and information about a variety of Department programs and administrative functions/operations.
 Section F contains the following subsections:
 - Prisoner Program, Misconduct and Litigation Statistics
 - Michigan State Industries
 - Bureau of Health Care Services
 - Department Expenditures and Personnel Summaries
- Section G, Prisoner Reentry, was a new section in 2005 and reflects the development of the statewide initiative by several stakeholders, one of whom is MDOC. The first year that prisoners were paroled to the community under this initiative was in 2005.
- Section H, Community Reentry Program and Electronic Monitoring, brings the Residential Reentry Program and the Intensive Detention Reentry Program under the umbrella of Prisoner Reentry, along with RF electronic tether and GPS monitoring.
- Section I, Special Alternative Incarceration Program (SAI), is administered by the Correctional Facilities Administration with Cooper Street Correctional Facility serving administratively as the parent institution. SAI has been redesigned to operate under Prisoner Reentry principles.
- Section J, Office of Community Corrections, provides data regarding the utilization of community sanctions and services for non-violent offenders in order to reduce admissions to prison.

Table of Contents

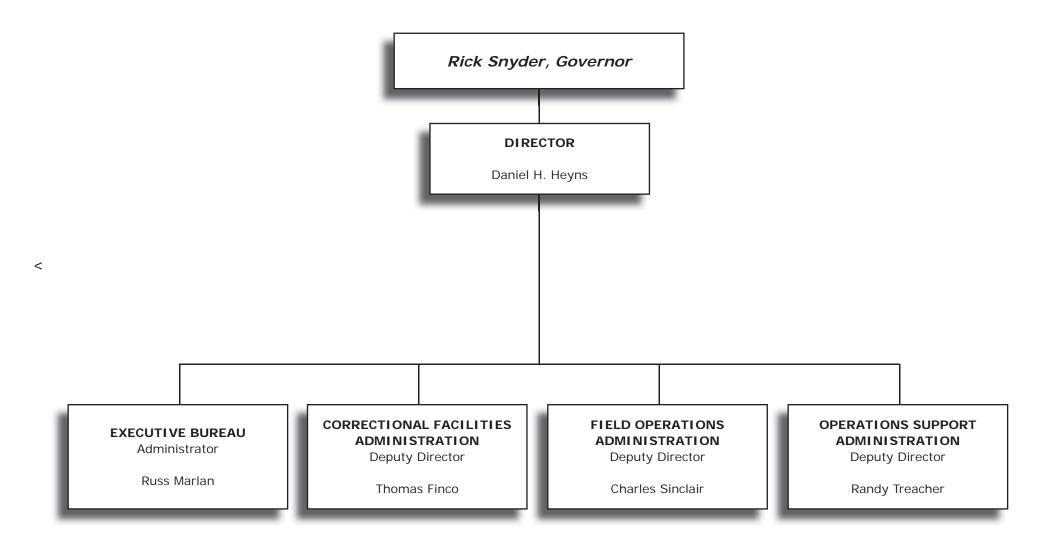
		CTIONCONTENTS	
DEP	ARTM	ENT ORGANIZATIONAL CHART	v
Α.	COU	RT DISPOSITIONS	A- 1
	Α	Statewide Prison Commitment Rates, 2003 - 2013	A- 2
		2013 Criminal Court Dispositions (Offenders) by FOA Region and County	
	A1	- All Offenses	A- 4
	A1a	- Non-Assaultive Offenses	A- 6
	A1b	- Drug Offenses	A- 8
	A1c	- Assaultive Offenses	A-10
		2013 Criminal Court Dispositions by Offense and Type of Disposition	
	A2	- All Offenses	A-12
	A2a	- Non-Assaultive Offenses	A-45
	A2b	- Drug Offenses	A-65
	A2c	- Assaultive Offenses	A-69
В.	PRIS	SON COMMITMENTS	B-1
	B1a	Annual Prison Intake (Excluding "Additional Sentence Imposed"), 1999 - 2013	B- 2
	B1b	Reported Index Crimes and Prison Intake (Excluding "Additional Sentence	
		Imposed"), 2006 - 2013	B- 3
		2013 Prison Commitments by Minimum Term Distribution (Including "Additional	
		Sentence Imposed")	
	B2	- All Offenses	B- 4
	B2a	- Non-Assaultive Offenses	
	B2b	- Drug Offenses	B-30
	B2c	- Assaultive Offenses	B-32
	B3	2013 Commitments by Minimum Term Distribution for Women - All Offenses	
	B4a	Commitments by Age and Gender, 1994 - 2013	
	B4b	2013 Commitments by Age, Race and Gender	
	B5	2013 Commitments by Race and Gender	
	B5a	Commitments by Race and Gender, 1994 - 2013	
	В6	Commitments by Type, 1994 - 2013	
	В7	Commitments by Major Crime Types, 1994 - 2013	B-52
C.		SONER POPULATION	
		of Correctional Facilities by Region as of December 31, 2013	
	2013	MDOC Facilities Listing and Facility Descriptions	
	С	Net Operating Capacity by Security Level as of December 31, 2013	
	Ca	Year-End Prison Population (Institutions), 1999 - 2013	
	Cb	Total Prisoner Population, Prison Commitments and Michigan Census, 1954 - 2013	
	Сс	Trends in Prisoner Population, Prison Commitments and Michigan Census, 1954 - 2013	C-13
	0.1	2013 Total Prisoner Population by Minimum Term Distribution	0.1
	C1	- All Offenses	
	C1a	- Non-Assaultive Offenses	
	C1b	- Drug Offenses	
	C1c	- Assaultive Offenses	C-49

	C2	- All Offenses	C 60
	C2	Age Breakdown of Prisoner Population by Location	
	C3	- Total Prisoner Population	C-70
	СЗа	- White Prisoner Population	
	C3b	- Non-White Prisoner Population	C-74
	C4	2013 Prisoner Movement Summary: Institutions Only	C-76
	C5	Prisoner Escapes From Secure DOC Custody, 2006 - 2013	C-77
D.	PAR	OLE BOARD	
	D	Annual Movements to Parole, Calendar Years 1999 - 2013	D- 2
	D1	Parole Board Activity, Calendar Years 1993 - 2013	D- 3
	D1a	2013 Parole Board Action	D- 4
	D3	Three-Year Follow-Up Outcomes of Offenders Who Paroled in 1998 to 2010 by Year	
		(Flat Three-Year Follow-Up Regardless of Parole Status)	D- 5
E.	PRO	BATION AND PAROLE SUPERVISION	E- 1
	Мар	of Field Operations Administration Regions and Areas as of December 31, 2013	
	E1	Violations of Parole Supervision 2004 - 2013	
	E2a	2013 Field Operations Personnel Distribution	
	E2b	2013 Field Operations Funds Distribution	
	E3a	2013 Field Operations Work Distribution - Investigations	
	E3b	2013 Field Operations Work Distribution - Supervision	
	E4	Number of Pre-Sentence Investigations, 2004 - 2012	
	E5	Average Number of <i>Parolees</i> Supervised, 2004 - 2012	
	E6	Average Number of <i>Probationers</i> Supervised, 2004 - 2012	E- 8
F.	DEP	ARTMENT OPERATIONS	F- 1
	PRIS	SONER PROGRAM, MISCONDUCT AND LITIGATION STATISTICS	
	F1	2013 Prisoner Faith Preferences	
	F2	Institutional Academic and Vocational Program Statistics, FY 2013	
	F3a	2013 Prisoner Misconduct: Totals, Class I & II Charges	
	F3b	2013 Prisoner Misconduct: Totals, Class I Charges	
	F3c	2013 Prisoner Misconduct: Totals, Class II Charges	
	F4	Litigation Statistics, 2009 - 2013	
	MIC	HIGAN STATE INDUSTRIES	
	F5	Industries Seven-Year History of Total Sales and Net Margin, FY 2007 - 2013	
	F6	Comparison of Total Sales and Net Margin From Factory Operations, FY 2012 - 2013	
	F7	2013 Hourly Pay Schedule	F-12
	BUR	EAU OF HEALTH CARE SERVICES	
	F8	Health Care Expenditures Profile, FY 2004 - 2013	F-14
	F9	Trend of Per Prisoner Health Care Expenditures Under Direct Control of MDOC,	
		FY 2004 - 2013	F-15
	(The	re is no F-10.)	

	DEP	ARTMENT EXPENDITURES AND PERSONNEL SUMMARIES	F-16
	F11	Gross Expenditures and Encumbrances Excluding Capital Outlay, FY 2013	F-17
	F11a	Corrections Operating Expenditures, FY 2013	F-18
	F12	Number of Employees as of December 21, 2013	F-19
	F12a	Corrections Officers as of December 21, 2013	F-20
G.	MICI	HIGAN PRISONER REENTRY	G-1
Н.	СОМ	MUNITY REENTRY PROGRAM AND ELECTRONIC MONITORING (2012 - 2013)	H- 1
	H1	New Community Reentry Program Participants Monthly by Program Site	H- 2
	H2	Community Reentry Program Terminations Monthly by Program Site	H- 3
	НЗ	End-of-Month Community Reentry Program Populations by Program Site	
	H4	New Electronic Monitoring Participants Monthly by Offender Type	H- 5
	H5	Monthly Electronic Monitoring Terminations by Offender Type	
	Н6	End of Month Electronic Monitoring Populations by Offender Type	H- 7
	H7	Monthly GPS Electronic Tether Program Activity (2012)	H- 8
Ι.	SPEC	CIAL ALTERNATIVE INCARCERATION PROGRAM (SAI)	I - 1
J.	OFFI	CE OF COMMUNITY CORRECTIONS (OCC)	J-1
	J1	Offenders Enrolled in P.A. 511 Community Corrections Programs, FY 2013	J- 2
	J2	Grants Awarded, FY 2013	
	13	FV 2013 Prohation Residential Services	

MICHIGAN DEPARTMENT OF CORRECTIONS Organizational Chart

As of December 31, 2012



Court Dispositions



This section contains data on statewide felony court dispositions broken down by offense, sentencing county and type of disposition. Offenders may have committed multiple offenses that the felony courts handle as a single court disposition or sentencing event. Both offender-based data and offense-based data have distinct uses that are not interchangeable, therefore, offender-based data is presented in **A1 Series of Tables**, and offense-specific data is presented in **A2 Series of Tables**.

New as of the 2011 Statistical Report: The A1 and A2 Series of Tables were improved as they were converted from the retiring mainframe to newer technology. The improvements were in a number of areas: breakdown by County instead of by Circuit Court; clearer disposition groupings prioritized by the degree of offender incapacitation; inclusion of previously unreported offenses; and a more uniform method of aggregating offenses (crimes) into offenders (people). These improvements have resulted in more offenders being reported in the 2011 A1 Series of Tables and more offenses being reported in the 2011 A2 Series of Tables than in similar tables for prior years. In order to provide a historical context for the improved 2011 tables, improved versions of the previously published years 2003 through 2010 have been published in a report titled, 'MDOC Statistical Report Supplement: Court Dispositions (A1 and A2 Series of Tables, Revised Using Improved Data Analysis Methodology)'. This report also includes tables for 2011, and has been posted on the MDOC website.

Tables A and **A1** through **A1c** aggregate multiple offenses and/or disposition (sentencing) dates into offenders. In other words, offenders with multiple offenses and/or multiple dispositions from the same sentencing county during the year were reported as follows:

- Offenses/Dispositions for the same offender that occurred on different days were reported as separate disposition events. (It is possible that these separate events were combination events, as discussed in the next bullet.)
- Offenses/Dispositions for the same offender that occurred on the same day were aggregated together into one disposition event using the following sequence in order to report the most severe details for the disposition:
- The most severe disposition was reported (e.g., a disposition to prison was reported over a disposition to jail).

- If the dispositions were of equal severity, then the disposition with the longest minimum term was reported.
- If the dispositions and minimum terms were of equal severity, then the disposition with the longest maximum term was reported. (Minimum term is used as the first severity tie-breaker, since it represents the minimum penalty imposed by the judge based on the mitigating/aggravating facts of the offender's current criminal activity, whereas the maximum term represents the Legislature's statutory limitations on judicial discretion for the current criminal activity.)

The **A1 Series of Tables** are based on offenders, so multiple offenses/dispositions for the same offender are aggregated and reported per the above sequence.

Table A shows the statewide prison commitment rates of offenders for the current year and the previous ten years.

Table A1 shows the court dispositions of offenders broken down by disposition type and by sentencing county within each of the two Field Operations Administration (FOA) regions.

Tables A1a through **A1c** show the information in **Table A1** broken down by major crime categories (i.e., non-assaultive, drug and assaultive offenses).

The **A2 Series of Tables** are based on all offenses, so multiple offenses/dispositions for the same offender are reported individually by offense.

Table A2 shows the court dispositions of offenses broken down by disposition type and offense.

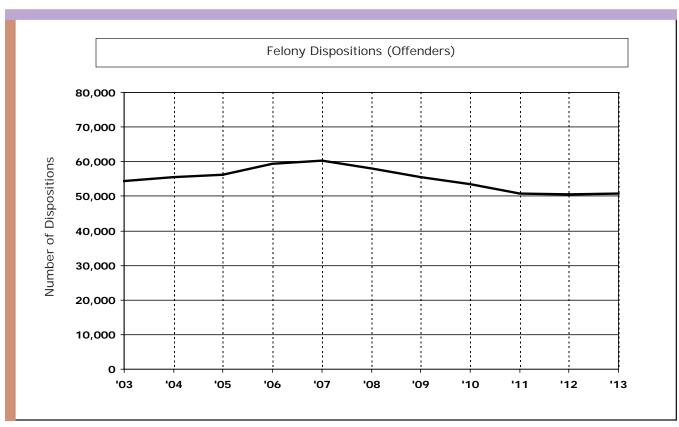
Tables A2a through **A2c** show the information in **Table A2** broken down by major crime categories (i.e., non-assaultive, drug and assaultive offenses).

The crimes in the **A2 Series of Tables** are sorted by Michigan Compiled Law (MCL) numbers and Prosecuting Attorney's Coordinating Council (PACC) codes (the sort order used since 1999). Since this sort order keeps related codes together, similar crimes that have identical maximum penalties are not consolidated. This level of detail provides much richer information, but the reader must be careful to watch for related codes when attempting to examine the frequency and disposition pattern for a particular type of crime. For example, several separate offense codes appear for the crime of first degree criminal sexual conduct (750.520B--) because each code represents a specific characteristic of the offense.

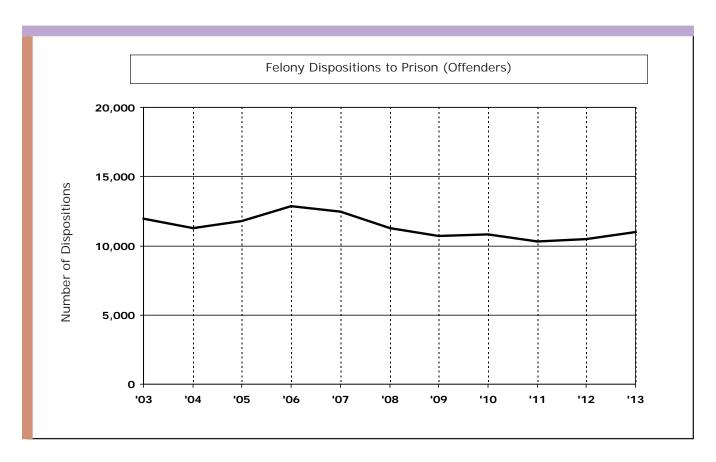
▲ Statewide Prison Commitment Rates

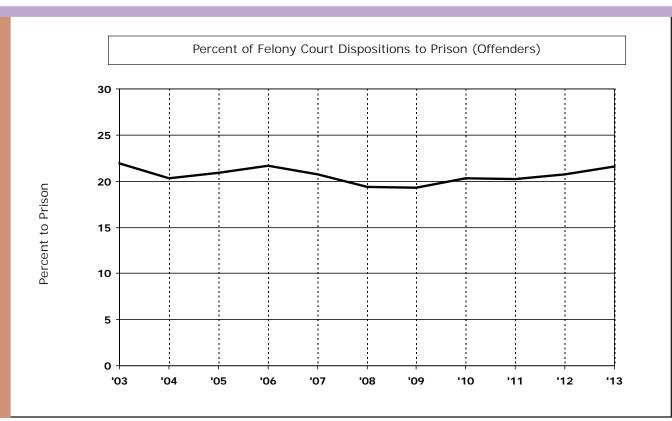
Calendar Years 2003 - 2013

Year	Felony Dispositions (Offenders)	Felony Dispositions to Prison	Percent of Felony Dispositions to Prison
2003	54,482	11,934	21.9
2004	55,545	11,260	20.3
2005	56,155	11,761	20.9
2006	59,357	12,859	21.7
2007	60,177	12,480	20.7
2008	58,113	11,292	19.4
2009	55,592	10,702	19.3
2010	53,422	10,831	20.3
2011	50,862	10,287	20.2
2012	50,641	10,476	20.7
2013	50,817	10,969	21.6



Source: OMNI Court Disposition Extracts





A1 2013 Criminal Court Dispositions (Offenders) by FOA Region and County — All Offenses

Page 1 of 2

									Percents		
				Jail/	Proba-				Jail/	Proba-	
	Total	Prison 1	Jail	Probation ²	tion ²	Other ³	Prison 1	Jail	Probation ²	tion ²	Other ³
STATE TOTALS	50,817	10,969	10,201	18,041	11,229	377	21.6	20.1	35.5	22.1	.7
FOA METROPOLITAN	30,617	10,969	10,201	16,041	11,227	3//	21.0	20.1	35.5	22.1	.,
REGION TOTALS	22,073	4,525	3,705	5,877	7,883	83	20.5	16.8	26.6	35.7	.4
50 Macomb	4,332	657	850	1,555	1,216	54	15.2	19.6	35.9	28.1	1.2
63 Oakland	5,499	1,130	1,342	2,454	559	14	20.5	24.4	44.6	10.2	.3
81 Washtenaw	1,180	295	253	277	346	9	25.0	21.4	23.5	29.3	.8
82 Wayne	11,062	2,443	1,260	1,591	5,762	6	22.1	11.4	14.4	52.1	.1
FOA OUTSTATE											
REGION TOTALS	28,744	6,444	6,496	12,164	3,346	294	22.4	22.6	42.3	11.6	1.0
01 Alcona	56	8	7	24	16	1	14.3	12.5	42.9	28.6	1.8
02 Allers	46	13	10	22	1	,	28.3	21.7	47.8	2.2	
03 Allegan	501	101 44	94 41	282 77	20	4 2	20.2	18.8 22.9	56.3	4.0	.8
04 Alpena 05 Antrim	179 44	28	41	14	15 2		24.6 63.6	22.9	43.0 31.8	8.4 4.5	1.1
06 Arenac	55	28 6	9	32	8		10.9	16.4	58.2	4.5 14.5	
07 Baraga	29	11	10	7	1		37.9	34.5	24.1	3.4	
08 Barry	242	1	25	194	14	8	.4	10.3	80.2	5.8	3.3
09 Bay	603	135	64	303	100	1	22.4	10.6	50.2	16.6	.2
10 Benzie	35	13	1	14	7	•	37.1	2.9	40.0	20.0	
11 Berrien	1,383	285	452	548	81	17	20.6	32.7	39.6	5.9	1.2
12 Branch	171	59	12	98	1	1	34.5	7.0	57.3	.6	.6
13 Calhoun	870	153	299	124	289	5	17.6	34.4	14.3	33.2	.6
14 Cass	351	62	106	179	4		17.7	30.2	51.0	1.1	
15 Charlevoix	55	10	23	19	3		18.2	41.8	34.5	5.5	
16 Cheboygan	183	32	55	83	13		17.5	30.1	45.4	7.1	
17 Chippewa	215	72	61	76	5	1	33.5	28.4	35.3	2.3	.5
18 Clare	163	28	6	73	56		17.2	3.7	44.8	34.4	
19 Clinton	154	41	10	96	6	1	26.6	6.5	62.3	3.9	.6
20 Crawford	121	27	18	55	18	3	22.3	14.9	45.5	14.9	2.5
21 Delta 22 Dickinson	163 119	28 40	69 14	61 51	5 14		17.2 33.6	42.3 11.8	37.4 42.9	3.1 11.8	
23 Eaton	408	101	54	240	12	1	24.8	13.2	58.8	2.9	.2
24 Emmet	151	50	13	80	8	'	33.1	8.6	53.0	5.3	.2
25 Genesee	2,256	472	389	881	488	26	20.9	17.2	39.1	21.6	1.2
26 Gladwin	136	35	8	67	26		25.7	5.9	49.3	19.1	
27 Gogebic	45	14	8	20	3		31.1	17.8	44.4	6.7	
28 Grand Traverse	200	85	26	85	4		42.5	13.0	42.5	2.0	
29 Gratiot	186	64	17	102	2	1	34.4	9.1	54.8	1.1	.5
30 Hillsdale	96	42	3	51			43.8	3.1	53.1		
31 Houghton	54	5	18	31			9.3	33.3	57.4		
32 Huron	129	23	33	73			17.8	25.6	56.6		
33 Ingham	1,205	266	357	547	27	8	22.1	29.6	45.4	2.2	.7
34 Ionia	321	134	46	138	_	3	41.7	14.3	43.0		.9
35 Iosco	96	15	27	47	7		15.6	28.1	49.0	7.3	
36 Iron	53	9	6	37	1		17.0	11.3	69.8	1.9	4 4
37 Isabella 38 Jackson	615 903	67 242	108	420 445	13 28	7 2	10.9	17.6 20.6	68.3 49.3	2.1	1.1
39 Kalamazoo	1,870	242	186 720	504	345	28	26.8 14.6	38.5	27.0	3.1 18.4	.2 1.5
40 Kalkaska	97	19	24	40	345		19.6	24.7	41.2	9.3	5.2
41 Kent	3,169	871	905	918	407	68	27.5	28.6	29.0	12.8	2.1
42 Keweenaw	4	2	1	1	707		50.0	25.0	25.0	12.0	
43 Lake	61	9	13	36	3		14.8	21.3	59.0	4.9	
44 Lapeer	353	44	104	199	5	1	12.5	29.5	56.4	1.4	.3
45 Leelanau	36	15	3	16	2		41.7	8.3	44.4	5.6	
46 Lenawee	298	109	18	137	34		36.6	6.0	46.0	11.4	
47 Livingston	691	187	136	298	65	5	27.1	19.7	43.1	9.4	.7
48 Luce	34	14	5	14	1		41.2	14.7	41.2	2.9	

A1 2013 Criminal Court Dispositions (Offenders) by FOA Region and County — All Offenses

Page 2 of 2

			I								
									Percents		
				Jail/	Proba-				Jail/	Proba-	
	Total	Prison 1	Jail	Probation ²	tion ²	Other ³	Prison ¹	Jail	Probation ²	tion 2	Other ³
STATE TOTALS	50,817	10,969	10,201	18,041	11,229	377	21.6	20.1	35.5	22.1	.7
(Cont'd.)											
FOA OUTSTATE											
REGION TOTALS	28,744	6,444	6,496	12,164	3,346	294	22.4	22.6	42.3	11.6	1.0
49 Mackinac	42	1	15	19	5	2	2.4	35.7	45.2	11.9	4.8
51 Manistee	83	37	2	31	13		44.6	2.4	37.3	15.7	
52 Marquette	200	68	27	78	26	1	34.0	13.5	39.0	13.0	.5
53 Mason	131	33	2	96			25.2	1.5	73.3		
54 Mecosta	282	51	23	205	2	1	18.1	8.2	72.7	.7	.4
55 Menominee	52	2	20	27	3		3.8	38.5	51.9	5.8	
56 Midland	257	51	9	115	82		19.8	3.5	44.7	31.9	
57 Missaukee	50	17	1	32			34.0	2.0	64.0		
58 Monroe	707	168	92	428	18	1	23.8	13.0	60.5	2.5	.1
59 Montcalm	216	73	23	118	1	1	33.8	10.6	54.6	.5	.5
60 Montmorency	42	5	9	19	9		11.9	21.4	45.2	21.4	
61 Muskegon	1,333	307	258	749	17	2	23.0	19.4	56.2	1.3	.2
62 Newaygo	270	68	33	143	24	2	25.2	12.2	53.0	8.9	.7
64 Oceana	116	10	44	57	5		8.6	37.9	49.1	4.3	
65 Ogemaw	150	32	31	78	7	2	21.3	20.7	52.0	4.7	1.3
66 Ontonagon	6	1	1	4			16.7	16.7	66.7		
67 Osceola	89	19	11	56	3		21.3	12.4	62.9	3.4	
68 Oscoda	34	3	8	18	4	1	8.8	23.5	52.9	11.8	2.9
69 Otsego	123	37	26	47	12	1	30.1	21.1	38.2	9.8	.8
70 Ottawa	822	78	184	366	156	38	9.5	22.4	44.5	19.0	4.6
71 Presque Isle	55	7	12	26	6	4	12.7	21.8	47.3	10.9	7.3
72 Roscommon	194	37	23	93	38	3	19.1	11.9	47.9	19.6	1.5
73 Saginaw	1,408	374	196	340	484	14	26.6	13.9	24.1	34.4	1.0
74 St. Clair	988	199	368	345	76		20.1	37.2	34.9	7.7	
75 St. Joseph	380	90	142	144	3	1	23.7	37.4	37.9	.8	.3
76 Sanilac	132	17	39	70	5	1	12.9	29.5	53.0	3.8	.8
77 Schoolcraft	27	5	6	16			18.5	22.2	59.3		
78 Shiawassee	232	55	13	142	22		23.7	5.6	61.2	9.5	
79 Tuscola	422	74	63	175	97	13	17.5	14.9	41.5	23.0	3.1
80 Van Buren	525	107	182	170	59	7	20.4	34.7	32.4	11.2	1.3
83 Wexford	171	54	19	98			31.6	11.1	57.3		

¹ Includes HYTA Prison.

Source: OMNI Court Disposition Extracts

² Includes Delayed and Suspended Sentences, HYTA Probation, and SAI Probation.

 $^{^{\}rm 3}$ Includes Restitution, Fines, Costs, Community Service and DHS sentences.

A1a 2013 Criminal Court Dispositions (Offenders) by FOA Region and County — Non-Assaultive Offenses

Page 1 of 2

						ı					
									Percents		
	Total	Prison ¹	Jail	Jail/ Probation ²	Proba- tion ²	Other ³	Prison ¹	Jail	Jail/ Probation ²	Proba- tion ²	Other ³
STATE TOTALS	25,412	5,014	5,095	9,398	5,701	204	19.7	20.0	37.0	22.4	.8
FOA METROPOLITAN		-7,511	-,	1,010	-7						
REGION TOTALS	11,235	2,127	1,919	3,084	4,056	49	18.9	17.1	27.4	36.1	.4
50 Macomb	1,795	302	374	644	442	33	16.8	20.8	35.9	24.6	1.8
63 Oakland	3,011	557	750	1,389	305	10	18.5	24.9	46.1	10.1	.3
81 Washtenaw	644	134	145	166	195	4	20.8	22.5	25.8	30.3	.6
82 Wayne	5,785	1,134	650	885	3,114	2	19.6	11.2	15.3	53.8	.0
FOA OUTSTATE											
REGION TOTALS	14,177	2,887	3,176	6,314	1,645	155	20.4	22.4	44.5	11.6	1.1
01 Alcona	35	5	4	15	10	1	14.3	11.4	42.9	28.6	2.9
02 Alger	21	5	4	12			23.8	19.0	57.1		
03 Allegan	190	27	43	109	9	2	14.2	22.6	57.4	4.7	1.1
04 Alpena	79	14	29	29	7		17.7	36.7	36.7	8.9	
05 Antrim	17	9		7	1		52.9		41.2	5.9	
06 Arenac	29	3	6	16	4		10.3	20.7	55.2	13.8	
07 Baraga	15	5	3	6	1	_	33.3	20.0	40.0	6.7	
08 Barry	101		12	81	7	1		11.9	80.2	6.9	1.0
09 Bay	329	59	35	170	65		17.9	10.6	51.7	19.8	
10 Benzie	20	127	1	6	4	_	45.0	5.0	30.0	20.0	1 1
11 Berrien 12 Branch	635 85	127 29	195	270 49	36 1	7	20.0 34.1	30.7	42.5 57.6	5.7 1.2	1.1
13 Calhoun	388	55	143	63	125	2	14.2	7.1 36.9	16.2	32.2	.5
14 Cass	160	24	48	86	125		15.0	30.9	53.8	1.3	.5
15 Charlevoix	20	5	40	5	1		25.0	45.0	25.0	5.0	
16 Cheboygan	98	11	38	40	9		11.2	38.8	40.8	9.2	
17 Chippewa	118	36	32	49			30.5	27.1	41.5	.8	
18 Clare	76	10	1	34	31		13.2	1.3	44.7	40.8	
19 Clinton	91	22	4	60	5		24.2	4.4	65.9	5.5	
20 Crawford	63	15	11	21	14	2	23.8	17.5	33.3	22.2	3.2
21 Delta	81	8	35	35	3		9.9	43.2	43.2	3.7	
22 Dickinson	50	12	6	26	6		24.0	12.0	52.0	12.0	
23 Eaton	230	45	30	148	6	1	19.6	13.0	64.3	2.6	.4
24 Emmet	66	30	5	31			45.5	7.6	47.0		
25 Genesee	1,084	208	195	450	221	10	19.2	18.0	41.5	20.4	.9
26 Gladwin	81	19	6	37	19		23.5	7.4	45.7	23.5	
27 Gogebic	11	2	4	4	1		18.2	36.4	36.4	9.1	
28 Grand Traverse	121	42	19	56	4		34.7	15.7	46.3	3.3	
29 Gratiot	80	33	5	40	1	1	41.3	6.3	50.0	1.3	1.3
30 Hillsdale	48	24		24			50.0		50.0		
31 Houghton	32	3	13	16			9.4	40.6	50.0		
32 Huron	70	11	17	42	0.4		15.7	24.3	60.0	2.4	
33 Ingham	613	115	180	294	21	3	18.8	29.4	48.0	3.4	.5
34 Ionia 35 Iosco	153	64	22 12	64 27	3	3	41.8	14.4	41.8	E 7	2.0
35 10SC0 36 Iron	53 36	11 5	6	27	3 1		20.8 13.9	22.6 16.7	50.9 66.7	5.7 2.8	
37 Isabella	292	38	50	193		6	13.9	17.1	66.1	1.7	2.1
38 Jackson	530	127	99	285	19		24.0	17.1	53.8	3.6	۷.۱
39 Kalamazoo	763	79	307	224	136	17	10.4	40.2	29.4	17.8	2.2
40 Kalkaska	50	6	12	22	6	4	12.0	24.0	44.0	12.0	8.0
41 Kent	1,617	392	453	528	211	33	24.2	28.0	32.7	13.0	2.0
42 Keweenaw	1	1					100.0				
43 Lake	36	6	8	20	2		16.7	22.2	55.6	5.6	
44 Lapeer	221	29	70	119	2	1	13.1	31.7	53.8	.9	.5
45 Leelanau	21	10	2	8	1		47.6	9.5	38.1	4.8	
46 Lenawee	139	38	8	78	15		27.3	5.8	56.1	10.8	
47 Livingston	348	105	64	150	24	5	30.2	18.4	43.1	6.9	1.4
48 Luce	19	9	2	8			47.4	10.5	42.1		

A1a 2013 Criminal Court Dispositions (Offenders) by FOA Region and County — Non-Assaultive Offenses

Page 2 of 2

									Percents		
				Jail/	Proba-				Jail/	Proba-	
	Total	Prison 1	Jail	Probation ²	tion 2	Other ³	Prison 1	Jail	Probation ²	tion 2	Other ³
STATE TOTALS	25,412	5,014	5,095	9,398	5,701	204	19.7	20.0	37.0	22.4	.8
(Cont'd.)											
FOA OUTSTATE											
REGION TOTALS	14,177	2,887	3,176	6,314	1,645	155	20.4	22.4	44.5	11.6	1.1
49 Mackinac	19		6	10	3			31.6	52.6	15.8	
51 Manistee	41	19	1	15	6		46.3	2.4	36.6	14.6	
52 Marquette	90	35	13	30	12		38.9	14.4	33.3	13.3	
53 Mason	60	12		48			20.0		80.0		
54 Mecosta	123	27	12	83	1		22.0	9.8	67.5	.8	
55 Menominee	27	1	11	14	1		3.7	40.7	51.9	3.7	
56 Midland	160	28	2	72	58		17.5	1.3	45.0	36.3	
57 Missaukee	23	5	1	17			21.7	4.3	73.9		
58 Monroe	381	94	39	232	15	1	24.7	10.2	60.9	3.9	.3
59 Montcalm	107	35	12	59		1	32.7	11.2	55.1		.9
60 Montmorency	20	3	3	11	3		15.0	15.0	55.0	15.0	
61 Muskegon	627	123	125	368	9	2	19.6	19.9	58.7	1.4	.3
62 Newaygo	156	32	20	89	14	1	20.5	12.8	57.1	9.0	.6
64 Oceana	38	3	8	26	1		7.9	21.1	68.4	2.6	
65 Ogemaw	70	14	15	38	2	1	20.0	21.4	54.3	2.9	1.4
66 Ontonagon	5	1	1	3			20.0	20.0	60.0		
67 Osceola	46	8	7	30	1		17.4	15.2	65.2	2.2	
68 Oscoda	10	1	3	3	2	1	10.0	30.0	30.0	20.0	10.0
69 Otsego	49	13	11	19	6		26.5	22.4	38.8	12.2	
70 Ottawa	480	33	102	235	87	23	6.9	21.3	49.0	18.1	4.8
71 Presque Isle	43	5	10	20	5	3	11.6	23.3	46.5	11.6	7.0
72 Roscommon	89	19	10	40	20		21.3	11.2	44.9	22.5	
73 Saginaw	693	202	88	169	229	5	29.1	12.7	24.4	33.0	.7
74 St. Clair	531	87	184	212	48		16.4	34.7	39.9	9.0	
75 St. Joseph	135	18	61	52	3	1	13.3	45.2	38.5	2.2	.7
76 Sanilac	88	9	31	45	2	1	10.2	35.2	51.1	2.3	1.1
77 Schoolcraft	21	3	4	14			14.3	19.0	66.7		
78 Shiawassee	107	23	10	66	8		21.5	9.3	61.7	7.5	
79 Tuscola	220	36	32	97	45	10	16.4	14.5	44.1	20.5	4.5
80 Van Buren	227	32	90	75	24	6	14.1	39.6	33.0	10.6	2.6
83 Wexford	75	24	10	41			32.0	13.3	54.7		

¹ Includes HYTA Prison.

Source: OMNI Court Disposition Extracts

² Includes Delayed and Suspended Sentences, HYTA Probation, and SAI Probation.

³ Includes Restitution, Fines, Costs, Community Service and DHS sentences.

A1b 2013 Criminal Court Dispositions (Offenders) by FOA Region and County — Drug Offenses

Page 1 of 2

				,							
									Percents		
				Jail/	Proba-				Jail/	Proba-	
	Total	Prison ¹	Jail	Probation ²	tion 2	Other ³	Prison 1	Jail	Probation ²	tion 2	Other ³
STATE TOTALS	13,268	1,420	3,110	5,020	3,606	112	10.7	23.4	37.8	27.2	.8
FOA METROPOLITAN			•								
REGION TOTALS	5,860	425	1,184	1,725	2,503	23	7.3	20.2	29.4	42.7	.4
50 Macomb	1,780	100	357	689	618	16	5.6	20.1	38.7	34.7	.9
63 Oakland	1,251	125	366	614	144	2	10.0	29.3	49.1	11.5	.2
81 Washtenaw	221	31	55	45	88	2	14.0	24.9	20.4	39.8	.9
82 Wayne FOA OUTSTATE	2,608	169	406	377	1,653	3	6.5	15.6	14.5	63.4	.1
REGION TOTALS	7,408	995	1,926	3,295	1,103	89	13.4	26.0	44.5	14.9	1.2
01 Alcona	10	1	1,920	3,293	5	07	10.0	10.0	30.0	50.0	1.2
02 Alger	10	'	3	6	1		10.0	30.0	60.0	10.0	
03 Allegan	168	28	24	107	8	1	16.7	14.3	63.7	4.8	.6
04 Alpena	52	10	9	28	3	2	19.2	17.3	53.8	5.8	3.8
05 Antrim	17	11		5	1	_	64.7		29.4	5.9	
06 Arenac	17	1	2	10	4		5.9	11.8	58.8	23.5	
07 Baraga	9	1	7	1			11.1	77.8	11.1		
08 Barry	84		9	63	5	7		10.7	75.0	6.0	8.3
09 Bay	120	18	16	66	19	1	15.0	13.3	55.0	15.8	.8
10 Benzie	6	1		4	1		16.7		66.7	16.7	
11 Berrien	363	31	141	155	26	10	8.5	38.8	42.7	7.2	2.8
12 Branch	42	11	3	28		_	26.2	7.1	66.7		
13 Calhoun	221	19	76	23	100	3	8.6	34.4	10.4	45.2	1.4
14 Cass	124	15	36	71	2		12.1	29.0	57.3	1.6	
15 Charlevoix	26	3	12 12	9 27	2		11.5	46.2	34.6	7.7	
16 Cheboygan 17 Chippewa	50 42	11 10	13	15	3	1	22.0 23.8	24.0 31.0	54.0 35.7	7.1	2.4
18 Clare	42	8	2	23	15	'	16.7	4.2	47.9	31.3	2.4
19 Clinton	30	6	5	18	13	1	20.0	16.7	60.0	31.3	3.3
20 Crawford	37	4	5	25	3		10.8	13.5	67.6	8.1	0.0
21 Delta	45	3	26	15	1		6.7	57.8	33.3	2.2	
22 Dickinson	40	14	5	18	3		35.0	12.5	45.0	7.5	
23 Eaton	113	29	16	65	3		25.7	14.2	57.5	2.7	
24 Emmet	54	11	3	35	5		20.4	5.6	64.8	9.3	
25 Genesee	629	44	121	251	205	8	7.0	19.2	39.9	32.6	1.3
26 Gladwin	26	3	1	18	4		11.5	3.8	69.2	15.4	
27 Gogebic	23	9	2	12			39.1	8.7	52.2		
28 Grand Traverse	33	10	6	17			30.3	18.2	51.5		
29 Gratiot	71	11	10	50			15.5	14.1	70.4		
30 Hillsdale 31 Houghton	21 11	5	2 1	14 10			23.8	9.5 9.1	66.7 90.9		
31 Houghton 32 Huron	35	6	1 11	18			17.1	31.4	51.4		
33 Ingham	245	26	80	134	3	2	10.6	32.7	54.7	1.2	.8
34 Ionia	75	17	14	44	3	_	22.7	18.7	58.7	1.2	.5
35 Iosco	20		5	14	1		/	25.0	70.0	5.0	
36 Iron	8	2		6	,		25.0		75.0		
37 Isabella	197	8	45	140	4		4.1	22.8	71.1	2.0	
38 Jackson	170	29	42	92	7		17.1	24.7	54.1	4.1	
39 Kalamazoo	681	73	275	181	143	9	10.7	40.4	26.6	21.0	1.3
40 Kalkaska	29	6	7	13	3		20.7	24.1	44.8	10.3	
41 Kent	685	99	263	176	127	20	14.5	38.4	25.7	18.5	2.9
42 Keweenaw	1		1				[100.0			
43 Lake	11	1	2	8	_		9.1	18.2	72.7		
44 Lapeer	51	1	14	34	2		2.0	27.5	66.7	3.9	
45 Leelanau 46 Lenawee	8 78	2 26	1 4	36	1		25.0 33.3	12.5 5.1	50.0 46.2	12.5 15.4	
46 Lenawee 47 Livingston	78 167	26 31	38	64	12 34		33.3 18.6	22.8	38.3	20.4	
48 Luce	8	1	30 1	5	1		12.5	12.5	62.5	12.5	
TO LUCC	٥	'	- 1	7	1		12.3	12.3	02.3	12.3	<u> </u>

A1b 2013 Criminal Court Dispositions (Offenders) by FOA Region and County — Drug Offenses

Page 2 of 2

									Percents		
				Jail/	Proba-				Jail/	Proba-	
	Total	Prison 1	Jail	Probation ²	tion ²	Other ³	Prison 1	Jail	Probation ²	tion ²	Other ³
STATE TOTALS	13,268	1,420	3,110	5,020	3,606	112	10.7	23.4	37.8	27.2	.8
(Cont'd.)											
FOA OUTSTATE											
REGION TOTALS	7,408	995	1,926	3,295	1,103	89	13.4	26.0	44.5	14.9	1.2
49 Mackinac	13	1	4	5	1	2	7.7	30.8	38.5	7.7	15.4
51 Manistee	20	5	1	8	6		25.0	5.0	40.0	30.0	
52 Marquette	60	6	11	36	6	1	10.0	18.3	60.0	10.0	1.7
53 Mason	31	6	2	23			19.4	6.5	74.2		
54 Mecosta	93	11	7	74	1		11.8	7.5	79.6	1.1	
55 Menominee	21		9	10	2			42.9	47.6	9.5	
56 Midland	44	8	3	18	15		18.2	6.8	40.9	34.1	
57 Missaukee	10	6		4			60.0		40.0		
58 Monroe	169	17	36	113	3		10.1	21.3	66.9	1.8	
59 Montcalm	46	11	6	29			23.9	13.0	63.0		
60 Montmorency	5			1	4				20.0	80.0	
61 Muskegon	330	39	75	212	4		11.8	22.7	64.2	1.2	
62 Newaygo	49	12	5	24	7	1	24.5	10.2	49.0	14.3	2.0
64 Oceana	49		30	15	4			61.2	30.6	8.2	
65 Ogemaw	57	6	13	34	3	1	10.5	22.8	59.6	5.3	1.8
66 Ontonagon	1			1					100.0		
67 Osceola	25	4	2	17	2		16.0	8.0	68.0	8.0	
68 Oscoda	18	2	5	9	2		11.1	27.8	50.0	11.1	
69 Otsego	56	14	9	26	6	1	25.0	16.1	46.4	10.7	1.8
70 Ottawa	152	8	31	48	54	11	5.3	20.4	31.6	35.5	7.2
71 Presque Isle	2		1	1				50.0	50.0		
72 Roscommon	55	5	12	26	10	2	9.1	21.8	47.3	18.2	3.6
73 Saginaw	281	21	50	73	134	3	7.5	17.8	26.0	47.7	1.1
74 St. Clair	252	37	112	83	20		14.7	44.4	32.9	7.9	
75 St. Joseph	157	45	52	60			28.7	33.1	38.2		
76 Sanilac	13		2	9	2			15.4	69.2	15.4	
77 Schoolcraft	1		1					100.0			
78 Shiawassee	72	8	3	51	10		11.1	4.2	70.8	13.9	
79 Tuscola	83	10	12	34	26	1	12.0	14.5	41.0	31.3	1.2
80 Van Buren	171	44	55	47	24	1	25.7	32.2	27.5	14.0	.6
83 Wexford	61	13	5	43			21.3	8.2	70.5		

¹ Includes HYTA Prison.

Source: OMNI Court Disposition Extracts

² Includes Delayed and Suspended Sentences, HYTA Probation, and SAI Probation.

 $^{^{\}rm 3}$ Includes Restitution, Fines, Costs, Community Service and DHS sentences.

A1c 2013 Criminal Court Dispositions (Offenders) by FOA Region and County — Assaultive Offenses

Page 1 of 2

				, ,							
									Percents		
				Jail/	Proba-				Jail/	Proba-	
	Total	Prison ¹	Jail	Probation ²	tion 2	Other ³	Prison 1	Jail	Probation ²	tion 2	Other ³
STATE TOTALS	12,137	4,535	1,996	3,623	1,922	61	37.4	16.4	29.9	15.8	.5
FOA METROPOLITAN		.,,,,,	.,,,,	0,020	-77==						
REGION TOTALS	4,978	1,973	602	1,068	1,324	11	39.6	12.1	21.5	26.6	.2
50 Macomb	757	255	119	222	156	5	33.7	15.7	29.3	20.6	.7
63 Oakland	1,237	448	226	451	110	2	36.2	18.3	36.5	8.9	.2
81 Washtenaw	315	130	53	66	63	3	41.3	16.8	21.0	20.0	1.0
82 Wayne	2,669	1,140	204	329	995	1	42.7	7.6	12.3	37.3	.0
FOA OUTSTATE											
REGION TOTALS	7,159	2,562	1,394	2,555	598	50	35.8	19.5	35.7	8.4	.7
01 Alcona	11	2	2	6	1		18.2	18.2	54.5	9.1	
02 Allger	15	8	3 27	4	2	1	53.3	20.0	26.7	2.1	.7
03 Allegan 04 Alpena	143 48	46 20	3	66	3 5	ı	32.2 41.7	18.9 6.3	46.2 41.7	2.1 10.4	. /
05 Antrim	10	8	<u> </u>	20	5		80.0	0.3	20.0	10.4	
06 Arenac	9	2	1	6			22.2	11.1	66.7		
07 Baraga	5	5					100.0		00.7		
08 Barry	57	1	4	50	2		1.8	7.0	87.7	3.5	
09 Bay	154	58	13	67	16		37.7	8.4	43.5	10.4	
10 Benzie	9	3		4	2		33.3		44.4	22.2	
11 Berrien	385	127	116	123	19		33.0	30.1	31.9	4.9	
12 Branch	44	19	3	21		1	43.2	6.8	47.7		2.3
13 Calhoun	261	79	80	38	64		30.3	30.7	14.6	24.5	
14 Cass	67	23	22	22			34.3	32.8	32.8		
15 Charlevoix	9	2	2	5			22.2	22.2	55.6		
16 Cheboygan	35	10	5	16	4		28.6	14.3	45.7	11.4	
17 Chippewa	55	26	16	12	1		47.3	29.1	21.8	1.8	
18 Clare	39	10	3	16	10		25.6	7.7	41.0	25.6	
19 Clinton	33	13	1	18	1		39.4	3.0	54.5	3.0	
20 Crawford	21	8	2	9	1	1	38.1	9.5	42.9	4.8	4.8
21 Delta	37	17	8	11	1		45.9	21.6	29.7	2.7	
22 Dickinson 23 Eaton	29 65	14 27	3 8	7 27	5 3		48.3 41.5	10.3 12.3	24.1 41.5	17.2 4.6	
24 Emmet	31	9	5	14	3		29.0	16.1	45.2	4.6 9.7	
25 Genesee	543	220	73	180	62	8	40.5	13.4	33.1	11.4	1.5
26 Gladwin	29	13	1	12	3	O	44.8	3.4	41.4	10.3	1.5
27 Gogebic	11	3	2	4	2		27.3	18.2	36.4	18.2	
28 Grand Traverse	46	33	1	12			71.7	2.2	26.1		
29 Gratiot	35	20	2	12	1		57.1	5.7	34.3	2.9	
30 Hillsdale	27	13	1	13			48.1	3.7	48.1		
31 Houghton	11	2	4	5			18.2	36.4	45.5		
32 Huron	24	6	5	13			25.0	20.8	54.2		
33 Ingham	347	125	97	119	3	3	36.0	28.0	34.3	.9	.9
34 Ionia	93	53	10	30			57.0	10.8	32.3		
35 Iosco	23	4	10	6	3		17.4	43.5	26.1	13.0	
36 Iron	9	2		7		-	22.2	46.0	77.8		_
37 Isabella	126	21	13	87	4	1	16.7	10.3	69.0	3.2	.8
38 Jackson	203	86	45	68	2	2	42.4	22.2	33.5	1.0	1.0
39 Kalamazoo 40 Kalkaska	426 18	121 7	138 5	99 5	66	2 1	28.4 38.9	32.4 27.8	23.2 27.8	15.5	.5
41 Kent	867	380	189	214	69	15	43.8	21.8	24.7	8.0	5.6 1.7
42 Keweenaw	2	1	107	1	07	13	50.0	۷.۱۵	50.0	0.0	1.7
43 Lake	14	2	3	8	1		14.3	21.4	57.1	7.1	
44 Lapeer	81	14	20	46	1		17.3	24.7	56.8	1.2	
45 Leelanau	7	3		4	•		42.9		57.1		
46 Lenawee	81	45	6	23	7		55.6	7.4	28.4	8.6	
47 Livingston	176	51	34	84	7		29.0	19.3	47.7	4.0	
48 Luce	7	4	2	1			57.1	28.6	14.3		

A1c 2013 Criminal Court Dispositions (Offenders) by FOA Region and County — Assaultive Offenses

Page 2 of 2

									Percents		
				Jail/	Proba-				Jail/	Proba-	
	Total	Prison ¹	Jail	Probation ²	tion ²	Other ³	Prison ¹	Jail	Probation ²	tion 2	Other ³
STATE TOTALS	12,137	4,535	1,996	3,623	1,922	61	37.4	16.4	29.9	15.8	.5
(Cont'd.)											
FOA OUTSTATE											
REGION TOTALS	7,159	2,562	1,394	2,555	598	50	35.8	19.5	35.7	8.4	.7
49 Mackinac	10		5	4	1			50.0	40.0	10.0	
51 Manistee	22	13		8	1		59.1		36.4	4.5	
52 Marquette	50	27	3	12	8		54.0	6.0	24.0	16.0	
53 Mason	40	15		25			37.5		62.5		
54 Mecosta	66	13	4	48		1	19.7	6.1	72.7		1.5
55 Menominee	4	1		3			25.0		75.0		
56 Midland	53	15	4	25	9		28.3	7.5	47.2	17.0	
57 Missaukee	17	6		11			35.3		64.7		
58 Monroe	157	57	17	83			36.3	10.8	52.9		
59 Montcalm	63	27	5	30	1		42.9	7.9	47.6	1.6	
60 Montmorency	17	2	6	7	2		11.8	35.3	41.2	11.8	
61 Muskegon	376	145	58	169	4		38.6	15.4	44.9	1.1	
62 Newaygo	65	24	8	30	3		36.9	12.3	46.2	4.6	
64 Oceana	29	7	6	16			24.1	20.7	55.2		
65 Ogemaw	23	12	3	6	2		52.2	13.0	26.1	8.7	
66 Ontonagon	0										
67 Osceola	18	7	2	9			38.9	11.1	50.0		
68 Oscoda	6			6					100.0		
69 Otsego	18	10	6	2			55.6	33.3	11.1		
70 Ottawa	190	37	51	83	15	4	19.5	26.8	43.7	7.9	2.1
71 Presque Isle	10	2	1	5	1	1	20.0	10.0	50.0	10.0	10.0
72 Roscommon	50	13	1	27	8	1	26.0	2.0	54.0	16.0	2.0
73 Saginaw	434	151	58	98	121	6	34.8	13.4	22.6	27.9	1.4
74 St. Clair	205	75	72	50	8		36.6	35.1	24.4	3.9	
75 St. Joseph	88	27	29	32			30.7	33.0	36.4		
76 Sanilac	31	8	6	16	1		25.8	19.4	51.6	3.2	
77 Schoolcraft	5	2	1	2			40.0	20.0	40.0		
78 Shiawassee	53	24		25	4		45.3		47.2	7.5	
79 Tuscola	119	28	19	44	26	2	23.5	16.0	37.0	21.8	1.7
80 Van Buren	127	31	37	48	11		24.4	29.1	37.8	8.7	
83 Wexford	35	17	4	14			48.6	11.4	40.0		

¹ Includes HYTA Prison.

Source: OMNI Court Disposition Extracts

 $^{^{\}rm 2}$ Includes Delayed and Suspended Sentences, HYTA Probation, and SAI Probation.

 $^{^{\}rm 3}$ Includes Restitution, Fines, Costs, Community Service and DHS sentences.

2013 Criminal Court Dispositions by Offense and Type of Disposition — All Offenses

Page 1 of 33

		G	RAND TOTAL
			%
			VIOLATIONS
			ATTEMPTS
	Compiled Laws	Offense	Max. Penalty
	28.2143-A	Lien Info Unauthorized Disclosure,	MISD
		93 Days Misdemeanor	ATTEMPTS
	28.243A	Fingerprinting - Refusal	MISD
		3 1 3	ATTEMPTS
	28.2931	State ID Card - False Application	5
		11	ATTEMPTS
	28.2951A-A	State ID Card - Alter/Forge/Use	10
	20127017171	to Commit Felony	ATTEMPTS
	28.2951B-A	State ID Card - Alter/Forge/Use	5
	20.2701271	to Commit Felony or Misdemeanor	ATTEMPTS
	28.2952-A	State ID Card - Alter/Forge Intent to	5 ATTEMPTS
	20.2702 //	Deliver/Possess 2 or More	ATTEMPTS
	28.425K2A	Weapons - Pistols, Carrying Concealed	
	20. 1201(27)	While Under the Influence	ATTEMPTS
	28.729	Sex Offender - Fail to Register	4
	20.729	Sex Offender - Fail to Register	•
	28.7291A	Sex Offender - Fail to Register	ATTEMPTS 4
	20.7271A	Sex Offender - Fail to Register	•
	28.7291B	Sex Offender - Fail to Register,	ATTEMPTS 7
	20.72910	2nd Offense	-
	28.7291C	Sex Offender - Fail to Register,	ATTEMPTS 10
	20.72910	3rd Offense	
	28.7292	Sex Offenders - Failure to Comply w/	ATTEMPTS MISD
	20.7292	Duties	
	28.7292C	Sex Offender - Fail to Report,	ATTEMPTS 4
	20.72920	3rd Offense	•
1	28.7293		ATTEMPTS MISD
	20.7293	Sex Offender - Fail to Sign	
	20.7204	Registration	ATTEMPTS
	28.7294	Sex Offenders - Refusing/Failing	MISD
	20 7200	to Pay Registration Fee	ATTEMPTS
	28.729B	Sex Offenders - Failure to Comply w/	
	20 72424	Reporting Duties - 2nd Offense	ATTEMPTS
	28.7342A	Student Safety Zone - Work/	MISD
	20 72524	Loiter Student Safety Zana Decidency	ATTEMPTS
	28.7352A	Student Safety Zone - Residency	MISD
	00 70707	Violation	ATTEMPTS
	28.7352B	Student Safety Zone - Residency	2
	FF 2042	Violation - 2nd Offense	ATTEMPTS
	55.3019	Notary Public - General Violations	MISD
	75.500:	D.I. A. 1/0 1 2 2	ATTEMPTS
	75.50C4	Police Animal/Search & Rescue	MISD
		Dog, Harassing	ATTEMPTS
	125.14471C1	Housing - MSHDA - False Pretenses,	5
		\$1K - <\$20K	ATTEMPTS
	168.4991	Election Law - Voter Registration -	MISD
		False Statement	ATTEMPTS
	168.544C6	Nominating/Initiative Petitions -	MISD
		Signing Falsely	ATTEMPTS

DISPOSITIONS							
			Jail/				
Total	Prison ¹	Jail		Probation ²	Other ³		
76,446	19,731	16,957	24,186	14,796	776		
	26%	22%	32%	19%	1%		
69,971	19,067	15,354	22,287	12,574	689		
6,475	664	1,603	1,899	2,222	87		
5				5			
7		6			1		
5	1			3	1		
1				1			
3			3				
4	1		2		1		
1		1					
7		2	3	2			
472	110	171	129	50	12		
86	1	51	21	10	3		
15	2	9	4				
7	1	2	1	2	1		
63	15	27	14	6	1		
21	4	10	5	2			
343	38	152	92	51	10		
20		10	6	3	1		
1		1					
3		1		2			
1			1				
2		1		1			
2		2					
14		11		1	2		
1			1				
1				1			
1		1					
1				1			
1		1					
16			1	15			

2013 Criminal Court Dispositions by Offense and Type of Disposition — All Offenses

Page 2 of 33

		(GRAND TOTAL
			%
			VIOLATIONS
			ATTEMPTS
	Compiled Laws	Offense	Max. Penalty
-	168.932C	Election Law - Falsifying Return/Reco	rds 5
		, , , , , , , , , , , , , , , , , , ,	ATTEMPTS
	205.271A	Taxes - Fail to File/False Return	5
			ATTEMPTS
	205.271B	Taxes - Aid & Abet Tax Evasion File	5
•	200.27.12	False Returns	ATTEMPTS
_	205.274	Taxes - General Violations	MISD
1 1	203.274	Taxes - General Violations	ATTEMPTS
-	205.4282	Tobacco Products Tax Act	5
1	200.7202	Violation Felony	ATTEMPTS
	205.4282-A	Tobacco Products Tax Act Violations	5 ATTEMPTS
1	20J.420Z-A	Sell w/o Tax Stamp	attempts
	205.4283	Tobacco Products Tax Act Violations	ATTEMPTS 1
1	203.4203		•
	205 4204	Misdemeanor	ATTEMPTS
4	205.4284	Tobacco Products Tax Act Violations	MISD
			ATTEMPTS
4	257.215	Operating - Unregistered Vehicle	MISD
_			ATTEMPTS
2	257.22559	Improper Use of License Plates	MISD
_			ATTEMPTS
2	257.233	Temporary Registration Plate	MISD
_		Violations	ATTEMPTS
2	257.233A6	Motor Vehicles - Odometer	5
		Tampering	ATTEMPTS
2	257.234	Motor Vehicle Code - Failure to	MISD
		Transfer Title	ATTEMPTS
2	257.254	Motor Vehicle Code - Intent to	10
		Pass False Title	ATTEMPTS
2	257.2551	License Plates - Commercial Vehicle	MISD
		Expired/None	ATTEMPTS
2	257.256	License Plate/Registration/Title	MISD
		Unlawful Use	ATTEMPTS
2	257.257	License Documents/Plates -	5
		Forgery	ATTEMPTS
	257.301	Operating - No/Multiple Licenses	MISD
			ATTEMPTS
	257.31010	Driver's License - Forged, Possessio	
1		2. 30.00	ATTEMPTS
	257.3107A	Driver's License - Forge w/ Intent	10
1		to Commit Crime Max 10 Yrs+	ATTEMPTS
	257.3107B	Driver's License - Forge w/ Intent	5
	_07.01070	to Commit Crime Max 6mos-<10 yr	_
-	257.3109	Driver's License - Forged,	5 ATTEMPTS
1	207.0109	_	
)	Possession of 2 or More	ATTEMPTS
4	257.311	Operate w/o License	MISD
<u> </u>	257.046		ATTEMPTS
2	257.312	Operate w/ Restricted License	MISD
			ATTEMPTS

	DISPOSITIONS							
				Jail/				
	Total	Prison ¹	Jail		Probation ²	Other ³		
	76,446	19,731	16,957	24,186	14,796	776		
		26%	22%	32%	19%	1%		
	69,971	19,067	15,354	22,287	12,574	689		
	6,475	664	1,603	1,899	2,222	87		
	10				10			
	6			3	3			
	1			1				
	1		1					
	11	1	2	1	6	1		
	2			2				
	1				1			
	1				1			
	1				1			
	1				1			
	3		2			1		
			_					
	1		1					
	1				1			
	2	2						
	1			1				
	ı			'				
	29	4	8	9	8			
	10	4	2	2	6			
	10		1		0			
	42		20	5	16	1		
	72							
	47	7	10	9	21			
	10		3	2	5			
	55	1	33	11	6	4		
						-		
	3		2		1			
			_					
	4	3	1					
	4		2	1	1			
	4	1	1		2			
	16		7	4	4	1		
	21		17	4				
7								

2013 Criminal Court Dispositions by Offense and Type of Disposition — All Offenses

Page 3 of 33

GRAND TOTAL WIOLATIONS ATTEMPTS Compiled Laws Offense Departing - Motorcycles/Mopeds w/o Endorsement Endorsement 257.312A Operate w/ Forged/Altered License/ False ID MISD ATTEMPTS MISD ATTEMPTS MISD ATTEMPTS MISD ATTEMPTS 257.325 Motor Vehicle - Allowing Unlicensed Minor to Operate Evidence of Insurance Evidence of Insurance Insurance Certificates - Possess/ Sale of Stolen/Counterfeit ATTEMPTS 257.329 Insurance Certificates - Possess/ Sale of Stolen/Counterfeit ATTEMPTS 257.601C2 Moving Violation - Injury to Operator of Implement of Husbandry ATTEMPTS 257.601D1 Moving Violation - Causing Death MISD ATTEMPTS 257.602A Police Officer - Refuse to Obey MISD Traffic Order 257.602A3-A Police Officer - Flee - 4th Degree (Vehicle Code) ATTEMPTS 257.602A4-A Police Officer - Flee - 3rd Degree (Vehicle Code) ATTEMPTS 257.602A5 Police Officer - Flee - 1st Degree (Vehicle Code) ATTEMPTS 257.617 Fail to Stop at Accident - Serious Impairment/Death ACCIdent ATTEMPTS 257.622 Fail to Report Accident - At Fault Death Result Death Result ATTEMPTS 257.621 Fail to Stop at Personal Injury ACCIdent ACCIdent ACCIdent ATTEMPTS ATTEMPTS 257.622 Fail to Report Accident to Fixtures ATTEMPTS 257.624 Alcohol - Open Container in Vehicle MISD ATTEMPTS 257.625 Operating Vehicle Intoxicated ATTEMPTS ATTEMPTS ATTEMPTS 257.624A Alcohol - Possession By Minor in MisD ATTEMPTS 257.625 Operating Vehicle Intoxicated ATTEMPTS ATTEMPTS ATTEMPTS ATTEMPTS ATTEMPTS 257.625 Operating Vehicle Intoxicated ATTEMPTS ATTEMPTS			
Compiled Laws Offense WIDLATIONS ATTEMPTS Max. Penalty Penalty Max. Penalty Max. Penalty Penalty Max. Penalty Penalty Max. Penalty Pe			
Compiled Laws Offense WIDLATIONS ATTEMPTS Max. Penalty Penalty Max. Penalty Max. Penalty Penalty Max. Penalty Penalty Max. Penalty Pe			
Compiled Laws Offense WIDLATIONS ATTEMPTS Max. Penalty Penalty Max. Penalty Max. Penalty Penalty Max. Penalty Penalty Max. Penalty Pe			
Compiled Laws Offense WIDLATIONS ATTEMPTS Max. Penalty Penalty Max. Penalty Max. Penalty Penalty Max. Penalty Penalty Max. Penalty Pe			GRAND TOTAL
Compiled Laws			
Compiled Laws Offense ATTEMPTS Max. Penalty 257.312A Operating - Motorcycles/Mopeds w/ Endorsement ATTEMPTS MISD ATTEMPTS 257.324 Operate w/ Forged/Altered License/ False ID MISD ATTEMPTS 257.325 Motor Vehicle - Allowing Unlicensed Minor to Operate ATTEMPTS 257.328 Motor Vehicle Code - Producing False Evidence of Insurance MISD ATTEMPTS 257.329 Insurance Certificates - Possess/ Sale of Stolen/Counterfeit ATTEMPTS 257.3291 Insurance Certificates - Possess/ Sale of Stolen/Counterfeit ATTEMPTS 257.601C2 Moving Violation - Injury to Operator of Implement of Husbandry ATTEMPTS 257.601D1 Moving Violation - Causing Death MISD ATTEMPTS ATTEMPTS 257.602D2 Police Officer - Refuse to Obey MISD ATTEMPTS ATTEMPTS 257.602A2 Police Officer - Flee - 4th Degree (Vehicle Code) ATTEMPTS 257.602A3-A Police Officer - Flee - 3rd Degree (Vehicle Code) ATTEMPTS 257.602A4-A Police Officer - Flee - 1st Degree (Vehicle Code) ATTEMPTS 257.602A5 Police Officer - Flee - 1st Degree (Vehicle Code) ATTEMPTS 257.6173 Fall to Stop at Accident -			
Compiled Laws Offense Max. Penalty 257.312A Operating - Motorcycles/Mopeds w/o Endorsement ATTEMPTS 257.324 Operate w/ Forged/Altered License/False ID MISD 257.325 Motor Vehicle - Allowing Unlicensed Minor to Operate MISD 257.328 Motor Vehicle Code - Producing False Evidence of Insurance ATTEMPTS 257.329 Insurance Certificates - Possess/Sale of Stolen/Counterfeit ATTEMPTS 257.3291 Insurance Certificates - Possess/Sale of Stolen/Counterfeit ATTEMPTS 257.601C2 Moving Violation - Injury to Operator of Implement of Husbandry ATTEMPTS 257.601C2 Moving Violation - Causing Death MISD ATTEMPTS 257.602 Police Officer - Refuse to Obey MISD ATTEMPTS 257.602 Police Officer - Refuse to Obey MISD ATTEMPTS 257.602A2 Police Officer - Flee - 4th Degree (Vehicle Code) ATTEMPTS 257.602A3-A Police Officer - Flee - 3rd Degree (Vehicle Code) ATTEMPTS 257.602A4-A Police Officer - Flee - 1st Degree (Vehicle Code) ATTEMPTS 257.602A5 Police Officer - Flee - 1st Degree (Vehicle Code) ATTEMPTS 257.617 Fail to Stop at Ac			
Departing - Motorcycles/Mopeds w/o Endorsement	0	055	
Endorsement			
257.324	257.312A	Operating - Motorcycles/Mopeds w/c) MISD
False ID			ATTEMPTS
Misparsis	257.324	Operate w/ Forged/Altered License/	MISD
Minor to Operate ATTEMPTS 257.328 Motor Vehicle Code - Producing False Evidence of Insurance ATTEMPTS 257.329 Insurance Certificates - Possess/ 5ale of Stolen/Counterfeit ATTEMPTS 257.3291 Insurance Certificates - Possess/ 5ale of Stolen/Counterfeit ATTEMPTS 257.601C2 Moving Violation - Injury to Operator of Implement of Husbandry ATTEMPTS 257.601D1 Moving Violation - Causing Death MISD ATTEMPTS 257.602 Police Officer - Refuse to Obey MISD Traffic Order ATTEMPTS 257.602A2 Police Officer - Flee - 4th Degree (Vehicle Code) ATTEMPTS 257.602A3-A Police Officer - Flee - 3rd Degree (Vehicle Code) ATTEMPTS 257.602A4-A Police Officer - Flee - 2nd Degree (Vehicle Code) ATTEMPTS 257.602A5 Police Officer - Flee - 1st Degree 10 (Vehicle Code) ATTEMPTS 257.602A6 Police Officer - Flee - 1st Degree 15 (Vehicle Code) ATTEMPTS 257.6017 Fail to Stop at Accident - Serious 5 Impairment/Death ATTEMPTS 257.617 Fail to Stop at Accident - At Fault 15 Death Result ATTEMPTS 257.617A Fail to Stop at Personal Injury 1 Accident Accident ATTEMPTS 257.618 Fail to Stop at Property Damage MISD Accident (Attended Vehicle) ATTEMPTS 257.620 Fail to Report Accident to Fixtures MISD Accident (Attended Vehicle) ATTEMPTS 257.621 Failure to Report Accident to Fixtures MISD ACCIDENT (Attended Vehicle) ATTEMPTS 257.622 Fail to Report Accident to Fixtures MISD ACCIDENT (Attended Vehicle) ATTEMPTS 257.624A Alcohol - Open Container in Vehicle MISD ATTEMPTS 257.625 Operating Vehicle Intoxicated Tis ATTEMPTS 257.625 Operating Vehicle Intoxicated MISD ATTEMPTS		False ID	ATTEMPTS
Minor to Operate ATTEMPTS 257.328 Motor Vehicle Code - Producing False Evidence of Insurance ATTEMPTS 257.329 Insurance Certificates - Possess/ 5ale of Stolen/Counterfeit ATTEMPTS 257.3291 Insurance Certificates - Possess/ 5ale of Stolen/Counterfeit ATTEMPTS 257.601C2 Moving Violation - Injury to Operator of Implement of Husbandry ATTEMPTS 257.601D1 Moving Violation - Causing Death MISD ATTEMPTS 257.602 Police Officer - Refuse to Obey MISD Traffic Order ATTEMPTS 257.602A2 Police Officer - Flee - 4th Degree (Vehicle Code) ATTEMPTS 257.602A3-A Police Officer - Flee - 3rd Degree (Vehicle Code) ATTEMPTS 257.602A4-A Police Officer - Flee - 2nd Degree (Vehicle Code) ATTEMPTS 257.602A5 Police Officer - Flee - 1st Degree 10 (Vehicle Code) ATTEMPTS 257.602A6 Police Officer - Flee - 1st Degree 15 (Vehicle Code) ATTEMPTS 257.6017 Fail to Stop at Accident - Serious 5 Impairment/Death ATTEMPTS 257.617 Fail to Stop at Accident - At Fault 15 Death Result ATTEMPTS 257.617A Fail to Stop at Personal Injury 1 Accident Accident ATTEMPTS 257.618 Fail to Stop at Property Damage MISD Accident (Attended Vehicle) ATTEMPTS 257.620 Fail to Report Accident to Fixtures MISD Accident (Attended Vehicle) ATTEMPTS 257.621 Failure to Report Accident to Fixtures MISD ACCIDENT (Attended Vehicle) ATTEMPTS 257.622 Fail to Report Accident to Fixtures MISD ACCIDENT (Attended Vehicle) ATTEMPTS 257.624A Alcohol - Open Container in Vehicle MISD ATTEMPTS 257.625 Operating Vehicle Intoxicated Tis ATTEMPTS 257.625 Operating Vehicle Intoxicated MISD ATTEMPTS	257.325	Motor Vehicle - Allowing Unlicensed	MISD
Motor Vehicle Code - Producing False Evidence of Insurance ATTEMPTS		_	ATTEMPTS
Evidence of Insurance ATTEMPTS 257.329 Insurance Certificates - Possess/ Sale of Stolen/Counterfeit 15 257.3291 Insurance Certificates - Possess/ Sale of Stolen/Counterfeit 5 257.601C2 Moving Violation - Injury to Operator of Implement of Husbandry 1 257.601D1 Moving Violation - Causing Death MISD ATTEMPTS 257.602 Police Officer - Refuse to Obey Traffic Order ATTEMPTS 257.602A2 Police Officer - Flee - 4th Degree (Vehicle Code) 2 257.602A3-A Police Officer - Flee - 3rd Degree (Vehicle Code) ATTEMPTS 257.602A4-A Police Officer - Flee - 2nd Degree (Vehicle Code) ATTEMPTS 257.602A5 Police Officer - Flee - 1st Degree (Vehicle Code) ATTEMPTS 257.617 Fail to Stop at Accident - Serious Impairment/Death ATTEMPTS 257.617 Fail to Stop at Accident - At Fault Death Result ATTEMPTS 257.617A Fail to Stop at Personal Injury Accident ACCIDENT ACCIDENT ATTEMPTS 257.618 Fail to Stop at Property Damage ACCIDENT ATTEMPTS 257.620 Fail to Report Accident to Fixtures ACCIDENT MISD ATTEMPTS 257.621 </td <td>257 328</td> <td></td> <td></td>	257 328		
257.329 Insurance Certificates - Possess/ Sale of Stolen/Counterfeit ATTEMPTS 257.3291 Insurance Certificates - Possess/ Sale of Stolen/Counterfeit 5 257.3291 Insurance Certificates - Possess/ Sale of Stolen/Counterfeit ATTEMPTS 257.601C2 Moving Violation - Injury to Operator of Implement of Husbandry ATTEMPTS 257.601D1 Moving Violation - Causing Death Moving Violation - Causing Death MISD ATTEMPTS MISD ATTEMPTS 257.602A2 Police Officer - Refuse to Obey Traffic Order ATTEMPTS ATTEMPTS 257.602A3 - Police Officer - Flee - 4th Degree (Vehicle Code) ATTEMPTS ATTEMPTS 257.602A3-A Police Officer - Flee - 3rd Degree (Vehicle Code) ATTEMPTS ATTEMPTS 257.602A4-A Police Officer - Flee - 2nd Degree (Vehicle Code) ATTEMPTS 15 257.602A5 Police Officer - Flee - 1st Degree (Vehicle Code) ATTEMPTS 15 257.602A5 Police Officer - Flee - 1st Degree (Vehicle Code) ATTEMPTS 15 257.617 Fail to Stop at Accident - Serious ATTEMPTS 5 257.617 Fail to Stop at Personal Injury Accident Result ATTEMPTS 15 257.618 Fail to Stop at Property Damage Accident (Attended Vehicle) ATTEMPTS ATTEMPTS <	237.320	_	
Sale of Stolen/Counterfeit ATTEMPTS 257.3291 Insurance Certificates - Possess/ Sale of Stolen/Counterfeit ATTEMPTS 257.601C2 Moving Violation - Injury to Operator of Implement of Husbandry ATTEMPTS 257.601D1 Moving Violation - Causing Death MISD ATTEMPTS 257.602 Police Officer - Refuse to Obey Traffic Order ATTEMPTS 257.602A2 Police Officer - Flee - 4th Degree (Vehicle Code) ATTEMPTS 257.602A3-A Police Officer - Flee - 3rd Degree (Vehicle Code) ATTEMPTS 257.602A4-A Police Officer - Flee - 2nd Degree (Vehicle Code) ATTEMPTS 257.602A5 Police Officer - Flee - 1st Degree 10 (Vehicle Code) ATTEMPTS 257.617 Fail to Stop at Accident - Serious 5 Impairment/Death ATTEMPTS 257.6173 Fail to Stop at Accident - At Fault Death Result ATTEMPTS 257.6174 Fail to Stop at Personal Injury 1 Accident Accident (Attended Vehicle) ATTEMPTS 257.618 Fail to Stop at Property Damage MISD Accident (Attended Vehicle) ATTEMPTS 257.620 Fail to Report Accident to Fixtures MISD ATTEMPTS 257.621 Failure to Report Accident to Fixtures MISD ATTEMPTS 257.622 Fail to Report Accident in Vehicle MISD ATTEMPTS 257.624A Alcohol - Open Container in Vehicle MISD ATTEMPTS 257.625 Operating Vehicle Intoxicated MISD ATTEMPTS	257.220		
Insurance Certificates - Possess/ Sale of Stolen/Counterfeit ATTEMPTS	257.329		
Sale of Stolen/Counterfeit ATTEMPTS 257.601C2 Moving Violation - Injury to Operator of Implement of Husbandry ATTEMPTS 257.601D1 Moving Violation - Causing Death MISD ATTEMPTS 257.602 Police Officer - Refuse to Obey Traffic Order ATTEMPTS 257.602A2 Police Officer - Flee - 4th Degree (Vehicle Code) ATTEMPTS 257.602A3-A Police Officer - Flee - 3rd Degree (Vehicle Code) ATTEMPTS 257.602A4-A Police Officer - Flee - 2nd Degree (Vehicle Code) ATTEMPTS 257.602A5 Police Officer - Flee - 1st Degree 10 (Vehicle Code) ATTEMPTS 257.617 Fail to Stop at Accident - Serious 5 Impairment/Death ATTEMPTS 257.6173 Fail to Stop at Accident - At Fault 15 Death Result ATTEMPTS 257.617A Fail to Stop at Personal Injury 1 Accident ATTEMPTS 257.618 Fail to Stop at Property Damage MISD Accident (Attended Vehicle) ATTEMPTS 257.620 Fail to Stop after Collision MISD ATTEMPTS 257.621 Failure to Report Accident to Fixtures MISD ATTEMPTS 257.622 Fail to Report Accident to Fixtures MISD ATTEMPTS 257.624A Alcohol - Open Container in Vehicle MISD ATTEMPTS 257.625 Operating Vehicle Intoxicated MISD ATTEMPTS			ATTEMPTS
257.601C2 Moving Violation - Injury to Operator of Implement of Husbandry ATTEMPTS 257.601D1 Moving Violation - Causing Death MISD ATTEMPTS 257.602 Police Officer - Refuse to Obey Traffic Order ATTEMPTS 257.602A2 Police Officer - Flee - 4th Degree (Vehicle Code) ATTEMPTS 257.602A3-A Police Officer - Flee - 3rd Degree (Vehicle Code) ATTEMPTS 257.602A4-A Police Officer - Flee - 2nd Degree (Vehicle Code) ATTEMPTS 257.602A5 Police Officer - Flee - 1st Degree 10 (Vehicle Code) ATTEMPTS 257.617 Fail to Stop at Accident - Serious 5 Impairment/Death ATTEMPTS 257.6173 Fail to Stop at Accident - At Fault 15 Death Result ATTEMPTS 257.617A Fail to Stop at Personal Injury 1 Accident ATTEMPTS 257.618 Fail to Stop at Property Damage MISD Accident (Attended Vehicle) ATTEMPTS 257.620 Fail to Stop after Collision MISD ATTEMPTS 257.621 Failure to Report Accident to Fixtures MISD ATTEMPTS 257.622 Fail to Report Accident to Fixtures MISD ATTEMPTS 257.624A Alcohol - Open Container in Vehicle MISD ATTEMPTS 257.625 Operating Vehicle Intoxicated MISD ATTEMPTS	257.3291		5
of Implement of Husbandry 257.601D1 Moving Violation - Causing Death MISD ATTEMPTS 257.602 Police Officer - Refuse to Obey Traffic Order ATTEMPTS 257.602A2 Police Officer - Flee - 4th Degree (Vehicle Code) ATTEMPTS 257.602A3-A Police Officer - Flee - 3rd Degree (Vehicle Code) ATTEMPTS 257.602A4-A Police Officer - Flee - 2nd Degree 10 (Vehicle Code) ATTEMPTS 257.602A5 Police Officer - Flee - 1st Degree 15 (Vehicle Code) ATTEMPTS 257.602A5 Police Officer - Flee - 1st Degree 15 (Vehicle Code) ATTEMPTS 257.617 Fail to Stop at Accident - Serious 5 Impairment/Death ATTEMPTS 257.617 Fail to Stop at Accident - At Fault 15 Death Result ATTEMPTS 257.617A Fail to Stop at Personal Injury 1 Accident Accident ATTEMPTS 257.618 Fail to Stop at Property Damage MISD Accident (Attended Vehicle) ATTEMPTS 257.620 Fail to Stop after Collision MISD ATTEMPTS 257.621 Failure to Report Accident to Fixtures MISD ATTEMPTS 257.622 Fail to Report Accident to Fixtures MISD ATTEMPTS 257.624A Alcohol - Open Container in Vehicle MISD ATTEMPTS 257.625 Operating Vehicle Intoxicated 15 ATTEMPTS 257.625 Operating Vehicle Intoxicated MISD		Sale of Stolen/Counterfeit	ATTEMPTS
of Implement of Husbandry 257.601D1 Moving Violation - Causing Death MISD ATTEMPTS 257.602 Police Officer - Refuse to Obey Traffic Order ATTEMPTS 257.602A2 Police Officer - Flee - 4th Degree (Vehicle Code) ATTEMPTS 257.602A3-A Police Officer - Flee - 3rd Degree (Vehicle Code) ATTEMPTS 257.602A4-A Police Officer - Flee - 2nd Degree 10 (Vehicle Code) ATTEMPTS 257.602A5 Police Officer - Flee - 1st Degree 15 (Vehicle Code) ATTEMPTS 257.602A5 Police Officer - Flee - 1st Degree 15 (Vehicle Code) ATTEMPTS 257.617 Fail to Stop at Accident - Serious 5 Impairment/Death ATTEMPTS 257.617 Fail to Stop at Accident - At Fault 15 Death Result ATTEMPTS 257.617A Fail to Stop at Personal Injury 1 Accident Accident ATTEMPTS 257.618 Fail to Stop at Property Damage MISD Accident (Attended Vehicle) ATTEMPTS 257.620 Fail to Stop after Collision MISD ATTEMPTS 257.621 Failure to Report Accident to Fixtures MISD ATTEMPTS 257.622 Fail to Report Accident to Fixtures MISD ATTEMPTS 257.624A Alcohol - Open Container in Vehicle MISD ATTEMPTS 257.625 Operating Vehicle Intoxicated 15 ATTEMPTS 257.625 Operating Vehicle Intoxicated MISD	257.601C2	Moving Violation - Injury to Operator	1
257.601D1 Moving Violation - Causing Death ATTEMPTS 257.602 Police Officer - Refuse to Obey Traffic Order ATTEMPTS 257.602A2 Police Officer - Flee - 4th Degree (Vehicle Code) ATTEMPTS 257.602A3-A Police Officer - Flee - 3rd Degree (Vehicle Code) ATTEMPTS 257.602A4-A Police Officer - Flee - 2nd Degree 10 (Vehicle Code) ATTEMPTS 257.602A5 Police Officer - Flee - 1st Degree 15 (Vehicle Code) ATTEMPTS 257.602A5 Police Officer - Flee - 1st Degree 15 (Vehicle Code) ATTEMPTS 257.617 Fail to Stop at Accident - Serious 5 Impairment/Death ATTEMPTS 257.6173 Fail to Stop at Accident - At Fault 15 Death Result ATTEMPTS 257.617A Fail to Stop at Personal Injury 1 Accident Accident ATTEMPTS 257.618 Fail to Stop at Property Damage MISD Accident (Attended Vehicle) ATTEMPTS 257.620 Fail to Stop after Collision MISD ATTEMPTS 257.621 Failure to Report Accident to Fixtures MISD ATTEMPTS 257.622 Fail to Report Accident to Fixtures MISD ATTEMPTS 257.624A Alcohol - Open Container in Vehicle MISD ATTEMPTS 257.625 Operating Vehicle Intoxicated 15 ATTEMPTS		of Implement of Husbandry	ATTEMPTS
257.602 Police Officer - Refuse to Obey Traffic Order ATTEMPTS 257.602A2 Police Officer - Flee - 4th Degree (Vehicle Code) ATTEMPTS 257.602A3-A Police Officer - Flee - 3rd Degree (Vehicle Code) ATTEMPTS 257.602A4-A Police Officer - Flee - 2nd Degree 10 (Vehicle Code) ATTEMPTS 257.602A5 Police Officer - Flee - 1st Degree 15 (Vehicle Code) ATTEMPTS 257.617 Fail to Stop at Accident - Serious 5 Impairment/Death ATTEMPTS 257.6173 Fail to Stop at Accident - At Fault 15 Death Result ATTEMPTS 257.617A Fail to Stop at Personal Injury 1 Accident Stail to Stop at Property Damage Accident (Attended Vehicle) ATTEMPTS 257.618 Fail to Stop at Property Damage Accident (Attended Vehicle) ATTEMPTS 257.620 Fail to Stop after Collision MISD ATTEMPTS 257.621 Failure to Report Accident to Fixtures MISD ATTEMPTS 257.622 Fail to Report Accident to Fixtures MISD ATTEMPTS 257.624A Alcohol - Open Container in Vehicle MISD ATTEMPTS 257.625 Operating Vehicle Intoxicated 15 ATTEMPTS	257.601D1		
257.602 Police Officer - Refuse to Obey Traffic Order ATTEMPTS 257.602A2 Police Officer - Flee - 4th Degree (Vehicle Code) ATTEMPTS 257.602A3-A Police Officer - Flee - 3rd Degree (Vehicle Code) ATTEMPTS 257.602A4-A Police Officer - Flee - 2nd Degree (Vehicle Code) ATTEMPTS 257.602A5 Police Officer - Flee - 1st Degree (Vehicle Code) ATTEMPTS 257.617 Fail to Stop at Accident - Serious Impairment/Death ATTEMPTS 257.6173 Fail to Stop at Accident - At Fault Death Result ATTEMPTS 257.6174 Fail to Stop at Personal Injury Accident ACCIDENT ACCIDENT 257.618 Fail to Stop at Property Damage Accident (Attended Vehicle) ATTEMPTS 257.620 Fail to Stop after Collision MISD ATTEMPTS 257.621 Failure to Report Accident to Fixtures MISD ATTEMPTS 257.622 Fail to Report Accident ATTEMPTS 257.624A Alcohol - Open Container in Vehicle MISD ATTEMPTS 257.625 Operating Vehicle Intoxicated MISD ATTEMPTS 257.6251-A Operating Vehicle Intoxicated MISD ATTEMPTS		ggg = can.	
Traffic Order 257.602A2 Police Officer - Flee - 4th Degree (Vehicle Code) ATTEMPTS 257.602A3-A Police Officer - Flee - 3rd Degree (Vehicle Code) ATTEMPTS 257.602A4-A Police Officer - Flee - 2nd Degree (Vehicle Code) ATTEMPTS 257.602A5 Police Officer - Flee - 2nd Degree (Vehicle Code) ATTEMPTS 257.602A5 Police Officer - Flee - 1st Degree (Vehicle Code) ATTEMPTS 257.617 Fail to Stop at Accident - Serious Impairment/Death ATTEMPTS 257.6173 Fail to Stop at Accident - At Fault Death Result ATTEMPTS 257.617A Fail to Stop at Personal Injury Accident ATTEMPTS 257.618 Fail to Stop at Property Damage Accident (Attended Vehicle) ATTEMPTS 257.620 Fail to Stop after Collision MISD ATTEMPTS 257.621 Failure to Report Accident to Fixtures MISD ATTEMPTS 257.622 Fail to Report Accident MISD ATTEMPTS 257.624A Alcohol - Open Container in Vehicle MISD Motor Vehicle ATTEMPTS 257.625 Operating Vehicle Intoxicated MISD ATTEMPTS	257 602	Police Officer Polygo to Oboy	
257.602A2 Police Officer - Flee - 4th Degree (Vehicle Code) ATTEMPTS 257.602A3-A Police Officer - Flee - 3rd Degree (Vehicle Code) ATTEMPTS 257.602A4-A Police Officer - Flee - 2nd Degree (Vehicle Code) ATTEMPTS 257.602A5 Police Officer - Flee - 1st Degree 10 (Vehicle Code) ATTEMPTS 257.602A5 Police Officer - Flee - 1st Degree 15 (Vehicle Code) ATTEMPTS 257.617 Fail to Stop at Accident - Serious 5 Impairment/Death ATTEMPTS 257.6173 Fail to Stop at Accident - At Fault 15 Death Result ATTEMPTS 257.6174 Fail to Stop at Personal Injury 1 Accident ATTEMPTS 257.618 Fail to Stop at Property Damage MISD Accident (Attended Vehicle) ATTEMPTS 257.620 Fail to Stop after Collision MISD ATTEMPTS 257.621 Failure to Report Accident to Fixtures MISD ATTEMPTS 257.622 Fail to Report Accident MISD ATTEMPTS 257.624A Alcohol - Open Container in Vehicle MISD ATTEMPTS 257.6250 Operating Vehicle Intoxicated 15 ATTEMPTS 257.6251-A Operating Vehicle Intoxicated MISD	237.002	,	
(Vehicle Code) 257.602A3-A Police Officer - Flee - 3rd Degree (Vehicle Code) ATTEMPTS 257.602A4-A Police Officer - Flee - 2nd Degree (Vehicle Code) ATTEMPTS 257.602A5 Police Officer - Flee - 1st Degree (Vehicle Code) ATTEMPTS 257.602A5 Police Officer - Flee - 1st Degree (Vehicle Code) ATTEMPTS 257.617 Fail to Stop at Accident - Serious Impairment/Death ATTEMPTS 257.6173 Fail to Stop at Accident - At Fault Death Result ATTEMPTS 257.617A Fail to Stop at Personal Injury Accident ACCIDENT ACCIDENT 257.618 Fail to Stop at Property Damage Accident (Attended Vehicle) ATTEMPTS 257.620 Fail to Stop after Collision MISD ATTEMPTS 257.621 Failure to Report Accident to Fixtures MISD ATTEMPTS 257.622 Fail to Report Accident MISD ATTEMPTS 257.624A Alcohol - Open Container in Vehicle MISD ATTEMPTS 257.624B1 Alcohol - Possession By Minor in MISD Motor Vehicle ATTEMPTS 257.6251-A Operating Vehicle Intoxicated MISD ATTEMPTS	057 (0010		
257.602A3-A Police Officer - Flee - 3rd Degree (Vehicle Code) ATTEMPTS 257.602A4-A Police Officer - Flee - 2nd Degree (Vehicle Code) ATTEMPTS 257.602A5 Police Officer - Flee - 1st Degree (Vehicle Code) ATTEMPTS 257.617 Fail to Stop at Accident - Serious Impairment/Death ATTEMPTS 257.6173 Fail to Stop at Accident - At Fault 15 Death Result ATTEMPTS 257.617A Fail to Stop at Personal Injury 1 Accident ATTEMPTS 257.618 Fail to Stop at Property Damage MISD Accident (Attended Vehicle) ATTEMPTS 257.620 Fail to Stop after Collision MISD ATTEMPTS 257.621 Failure to Report Accident to Fixtures MISD ATTEMPTS 257.622 Fail to Report Accident miss MISD ATTEMPTS 257.624A Alcohol - Open Container in Vehicle MISD ATTEMPTS 257.6251-A Operating Vehicle Intoxicated MISD	257.602A2	_	
(Vehicle Code)ATTEMPTS257.602A4-APolice Officer - Flee - 2nd Degree (Vehicle Code)10 ATTEMPTS257.602A5Police Officer - Flee - 1st Degree (Vehicle Code)15 ATTEMPTS257.617Fail to Stop at Accident - Serious Impairment/Death5 Impairment/DeathATTEMPTS257.6173Fail to Stop at Accident - At Fault 		· · · · · · · · · · · · · · · · · · ·	ATTEMPTS
257.602A4-A Police Officer - Flee - 2nd Degree (Vehicle Code) ATTEMPTS 257.602A5 Police Officer - Flee - 1st Degree (Vehicle Code) ATTEMPTS 257.617 Fail to Stop at Accident - Serious Impairment/Death ATTEMPTS 257.6173 Fail to Stop at Accident - At Fault Death Result ATTEMPTS 257.617A Fail to Stop at Personal Injury Accident ACCIDENT 257.618 Fail to Stop at Property Damage Accident (Attended Vehicle) ATTEMPTS 257.620 Fail to Stop after Collision MISD ATTEMPTS 257.621 Failure to Report Accident to Fixtures MISD ATTEMPTS 257.622 Fail to Report Accident ATTEMPTS 257.624A Alcohol - Open Container in Vehicle MISD ATTEMPTS 257.6250 Operating Vehicle Intoxicated MISD ATTEMPTS	257.602A3-A	Police Officer - Flee - 3rd Degree	5
(Vehicle Code) 257.602A5 Police Officer - Flee - 1st Degree (Vehicle Code) ATTEMPTS 257.617 Fail to Stop at Accident - Serious Impairment/Death ATTEMPTS 257.6173 Fail to Stop at Accident - At Fault Death Result ATTEMPTS 257.6174 Fail to Stop at Personal Injury Accident ACCIDENT ACCIDENT 257.618 Fail to Stop at Property Damage Accident (Attended Vehicle) ATTEMPTS 257.620 Fail to Stop after Collision MISD ATTEMPTS 257.621 Failure to Report Accident to Fixtures MISD ATTEMPTS 257.622 Fail to Report Accident MISD ATTEMPTS 257.624A Alcohol - Open Container in Vehicle MISD ATTEMPTS 257.624B1 Alcohol - Possession By Minor in MOTOR Vehicle ATTEMPTS 257.625 Operating Vehicle Intoxicated MISD ATTEMPTS ATTEMPTS ATTEMPTS ATTEMPTS		(Vehicle Code)	ATTEMPTS
257.602A5 Police Officer - Flee - 1st Degree (Vehicle Code) ATTEMPTS 257.617 Fail to Stop at Accident - Serious Impairment/Death ATTEMPTS 257.6173 Fail to Stop at Accident - At Fault Death Result ATTEMPTS 257.6174 Fail to Stop at Personal Injury Accident ACCIDENT ACCIDENT 257.618 Fail to Stop at Property Damage ACCIDENT ACCIDENT ACCIDENT ACCIDENT 257.620 Fail to Stop after Collision ATTEMPTS 257.621 Failure to Report Accident to Fixtures ATTEMPTS 257.622 Fail to Report Accident ATTEMPTS 257.624A Alcohol - Open Container in Vehicle MISD ATTEMPTS 257.624B1 Alcohol - Possession By Minor in Motor Vehicle ATTEMPTS 257.625 Operating Vehicle Intoxicated MISD ATTEMPTS ATTEMPTS ATTEMPTS	257.602A4-A	Police Officer - Flee - 2nd Degree	10
(Vehicle Code) 257.617 Fail to Stop at Accident - Serious Impairment/Death ATTEMPTS 257.6173 Fail to Stop at Accident - At Fault Death Result 5 15 16 17 15 15 16 16 17 17 16 17 17 17 17 18 18 19 19 19 19 19 19 19 19 19 19 19 19 19		(Vehicle Code)	ATTEMPTS
(Vehicle Code) 257.617 Fail to Stop at Accident - Serious Impairment/Death ATTEMPTS 257.6173 Fail to Stop at Accident - At Fault Death Result 5 15 16 17 15 15 16 16 17 17 16 17 17 17 17 18 18 19 19 19 19 19 19 19 19 19 19 19 19 19	257.602A5	Police Officer - Flee - 1st Degree	15
257.617 Fail to Stop at Accident - Serious Impairment/Death ATTEMPTS 257.6173 Fail to Stop at Accident - At Fault Death Result ATTEMPTS 257.6174 Fail to Stop at Personal Injury Accident ATTEMPTS 257.618 Fail to Stop at Property Damage Accident (Attended Vehicle) ATTEMPTS 257.620 Fail to Stop after Collision MISD ATTEMPTS 257.621 Failure to Report Accident to Fixtures MISD ATTEMPTS 257.622 Fail to Report Accident MISD ATTEMPTS 257.624A Alcohol - Open Container in Vehicle MISD ATTEMPTS 257.624B1 Alcohol - Possession By Minor in Motor Vehicle Derating Vehicle Intoxicated MISD ATTEMPTS ATTEMPTS ATTEMPTS ATTEMPTS ATTEMPTS ATTEMPTS ATTEMPTS ATTEMPTS		_	ATTEMPTS
Impairment/Death ATTEMPTS 257.6173 Fail to Stop at Accident - At Fault Death Result ATTEMPTS 257.617A Fail to Stop at Personal Injury 1 Accident ATTEMPTS 257.618 Fail to Stop at Property Damage MISD Accident (Attended Vehicle) ATTEMPTS 257.620 Fail to Stop after Collision MISD ATTEMPTS 257.621 Failure to Report Accident to Fixtures MISD ATTEMPTS 257.622 Fail to Report Accident MISD ATTEMPTS 257.624A Alcohol - Open Container in Vehicle MISD ATTEMPTS 257.624B1 Alcohol - Possession By Minor in MISD Motor Vehicle ATTEMPTS 257.625 Operating Vehicle Intoxicated 15 ATTEMPTS 257.6251-A Operating Vehicle Intoxicated MISD	257 617	•	
257.6173 Fail to Stop at Accident - At Fault Death Result Death Result Death Result 257.617A Fail to Stop at Personal Injury Accident ATTEMPTS 257.618 Fail to Stop at Property Damage Accident (Attended Vehicle) ATTEMPTS 257.620 Fail to Stop after Collision ATTEMPTS 257.621 Failure to Report Accident to Fixtures ATTEMPTS 257.622 Fail to Report Accident MISD ATTEMPTS 257.624A Alcohol - Open Container in Vehicle ATTEMPTS 257.624B1 Alcohol - Possession By Minor in MOTO Motor Vehicle ATTEMPTS 257.625 Operating Vehicle Intoxicated MISD ATTEMPTS 257.6251-A Operating Vehicle Intoxicated MISD ATTEMPTS	237.017		-
Death Result 257.617A Fail to Stop at Personal Injury Accident ATTEMPTS 257.618 Fail to Stop at Property Damage Accident (Attended Vehicle) ATTEMPTS 257.620 Fail to Stop after Collision MISD ATTEMPTS 257.621 Failure to Report Accident to Fixtures MISD ATTEMPTS 257.622 Fail to Report Accident MISD ATTEMPTS 257.624A Alcohol - Open Container in Vehicle MISD ATTEMPTS 257.624B1 Alcohol - Possession By Minor in Motor Vehicle ATTEMPTS 257.625 Operating Vehicle Intoxicated MISD ATTEMPTS ATTEMPTS ATTEMPTS ATTEMPTS	057 (470	•	
257.617A Fail to Stop at Personal Injury Accident ATTEMPTS 257.618 Fail to Stop at Property Damage Accident (Attended Vehicle) ACCIDENT (Attended Vehicle) ATTEMPTS 257.620 Fail to Stop after Collision ATTEMPTS 257.621 Failure to Report Accident to Fixtures ATTEMPTS 257.622 Fail to Report Accident MISD ATTEMPTS 257.624A Alcohol - Open Container in Vehicle ATTEMPTS 257.624B1 Alcohol - Possession By Minor in Motor Vehicle ATTEMPTS 257.625 Operating Vehicle Intoxicated MISD ATTEMPTS 257.6251-A Operating Vehicle Intoxicated MISD	257.6173	·	
Accident ATTEMPTS 257.618 Fail to Stop at Property Damage Accident (Attended Vehicle) ATTEMPTS 257.620 Fail to Stop after Collision MISD ATTEMPTS 257.621 Failure to Report Accident to Fixtures MISD ATTEMPTS 257.622 Fail to Report Accident MISD ATTEMPTS 257.624A Alcohol - Open Container in Vehicle MISD ATTEMPTS 257.624B1 Alcohol - Possession By Minor in MISD Motor Vehicle ATTEMPTS 257.625 Operating Vehicle Intoxicated 15 ATTEMPTS 257.6251-A Operating Vehicle Intoxicated MISD			ATTEMPTS
257.618 Fail to Stop at Property Damage Accident (Attended Vehicle) 257.620 Fail to Stop after Collision MISD ATTEMPTS 257.621 Failure to Report Accident to Fixtures MISD ATTEMPTS 257.622 Fail to Report Accident MISD ATTEMPTS 257.624A Alcohol - Open Container in Vehicle MISD ATTEMPTS 257.624B1 Alcohol - Possession By Minor in MISD Motor Vehicle ATTEMPTS 257.625 Operating Vehicle Intoxicated 15 ATTEMPTS 257.6251-A Operating Vehicle Intoxicated MISD	257.617A	Fail to Stop at Personal Injury	1
Accident (Attended Vehicle) 257.620 Fail to Stop after Collision ATTEMPTS 257.621 Failure to Report Accident to Fixtures ATTEMPTS 257.622 Fail to Report Accident MISD ATTEMPTS 257.624A Alcohol - Open Container in Vehicle MISD ATTEMPTS 257.624B1 Alcohol - Possession By Minor in Motor Vehicle ATTEMPTS 257.625 Operating Vehicle Intoxicated MISD ATTEMPTS ATTEMPTS ATTEMPTS ATTEMPTS		Accident	ATTEMPTS
257.620 Fail to Stop after Collision MISD ATTEMPTS 257.621 Failure to Report Accident to Fixtures MISD ATTEMPTS 257.622 Fail to Report Accident MISD ATTEMPTS 257.624A Alcohol - Open Container in Vehicle MISD ATTEMPTS 257.624B1 Alcohol - Possession By Minor in MISD Motor Vehicle ATTEMPTS 257.625 Operating Vehicle Intoxicated 15 ATTEMPTS 257.6251-A Operating Vehicle Intoxicated MISD	257.618	Fail to Stop at Property Damage	MISD
257.620 Fail to Stop after Collision MISD ATTEMPTS 257.621 Failure to Report Accident to Fixtures MISD ATTEMPTS 257.622 Fail to Report Accident MISD ATTEMPTS 257.624A Alcohol - Open Container in Vehicle MISD ATTEMPTS 257.624B1 Alcohol - Possession By Minor in MISD Motor Vehicle ATTEMPTS 257.625 Operating Vehicle Intoxicated 15 ATTEMPTS 257.6251-A Operating Vehicle Intoxicated MISD		Accident (Attended Vehicle)	ATTEMPTS
257.621 Failure to Report Accident to Fixtures MISD ATTEMPTS 257.622 Fail to Report Accident MISD ATTEMPTS 257.624A Alcohol - Open Container in Vehicle MISD ATTEMPTS 257.624B1 Alcohol - Possession By Minor in MISD Motor Vehicle ATTEMPTS 257.625 Operating Vehicle Intoxicated 15 ATTEMPTS 257.6251-A Operating Vehicle Intoxicated MISD	257.620		
257.621 Failure to Report Accident to Fixtures MISD ATTEMPTS 257.622 Fail to Report Accident MISD ATTEMPTS 257.624A Alcohol - Open Container in Vehicle MISD ATTEMPTS 257.624B1 Alcohol - Possession By Minor in MISD Motor Vehicle ATTEMPTS 257.625 Operating Vehicle Intoxicated 15 ATTEMPTS 257.6251-A Operating Vehicle Intoxicated MISD			
257.622 Fail to Report Accident MISD ATTEMPTS 257.624A Alcohol - Open Container in Vehicle MISD ATTEMPTS 257.624B1 Alcohol - Possession By Minor in MISD Motor Vehicle ATTEMPTS 257.625 Operating Vehicle Intoxicated 15 ATTEMPTS 257.6251-A Operating Vehicle Intoxicated MISD	257 621	Failure to Pepert Assident to Fixture	
257.622 Fail to Report Accident MISD ATTEMPTS 257.624A Alcohol - Open Container in Vehicle MISD ATTEMPTS 257.624B1 Alcohol - Possession By Minor in MISD Motor Vehicle ATTEMPTS 257.625 Operating Vehicle Intoxicated 15 ATTEMPTS 257.6251-A Operating Vehicle Intoxicated MISD	257.021	randre to Report Accident to Fixture:	
257.624A Alcohol - Open Container in Vehicle MISD ATTEMPTS 257.624B1 Alcohol - Possession By Minor in MISD Motor Vehicle ATTEMPTS 257.625 Operating Vehicle Intoxicated 15 ATTEMPTS 257.6251-A Operating Vehicle Intoxicated MISD	057.400	5 11 B 1 1 1 1 1	
257.624A Alcohol - Open Container in Vehicle MISD ATTEMPTS 257.624B1 Alcohol - Possession By Minor in MISD Motor Vehicle ATTEMPTS 257.625 Operating Vehicle Intoxicated 15 ATTEMPTS 257.6251-A Operating Vehicle Intoxicated MISD	257.622	Fall to Report Accident	
257.624B1 Alcohol - Possession By Minor in MISD Motor Vehicle ATTEMPTS 257.625 Operating Vehicle Intoxicated 15 ATTEMPTS 257.6251-A Operating Vehicle Intoxicated MISD			ATTEMPTS
257.624B1 Alcohol - Possession By Minor in MISD Motor Vehicle ATTEMPTS 257.625 Operating Vehicle Intoxicated 15 ATTEMPTS 257.6251-A Operating Vehicle Intoxicated MISD	257.624A	Alcohol - Open Container in Vehicle	MISD
257.624B1 Alcohol - Possession By Minor in MISD Motor Vehicle ATTEMPTS 257.625 Operating Vehicle Intoxicated 15 ATTEMPTS 257.6251-A Operating Vehicle Intoxicated MISD			ATTEMPTS
Motor Vehicle ATTEMPTS 257.625 Operating Vehicle Intoxicated 15 ATTEMPTS 257.6251-A Operating Vehicle Intoxicated MISD	257.624B1	Alcohol - Possession By Minor in	
257.625 Operating Vehicle Intoxicated 15 ATTEMPTS 257.6251-A Operating Vehicle Intoxicated MISD		•	
ATTEMPTS 257.6251-A Operating Vehicle Intoxicated MISD	257.625		
257.6251-A Operating Vehicle Intoxicated MISD	237.023	Sperating vernois intoxicated	
	257 4251 4	Operating Vehicle Interdested	
ATTEMPTS	257.0251-A	Operating vehicle intoxicated	
			ATTEMPTS

DISPOSITIONS						
			Jail/			
Total	Prison 1	Jail	Probation ²	Probation ²	Other ³	
76,446	19,731	16,957	24,186	14,796	776	
	26%	22%	32%	19%	1%	
69,971	19,067	15,354	22,287	12,574	689	
6,475	664	1,603	1,899	2,222	87	
3		3				
46		33	6	5	2	
2		1			1	
13			5	8		
1				1		
19		1	5	13		
3		•	1		2	
8		1	4	1	2	
7			2	5		
8		3	2	1	2	
374	55	100	159	57	3	
44		12	16	15	1	
689	216	133	204	135	1	
20	2	3	7	8	·	
79	56	12	8	3		
1		1				
1	1					
50	23	3	18	6		
4	2		2			
9	8			1		
30		17	9	4		
2		1	1			
47		25	12	10		
42		25	10	6	1	
1		1				
10	1	6	3			
5 1		2	1		2	
106		57	28	11	10	
3		1	1	1		
7		3	2	2		
344		183	98	48	15	
5		2	1	2		

2013 Criminal Court Dispositions by Offense and Type of Disposition — All Offenses

Page 4 of 33

			AND TOTAL
		Gh	RAND TOTAL
			%
		\	/IOLATIONS
			ATTEMPTS
	Compiled Laws	Offense N	Max. Penalty
	257.62510B	Operating Vehicle Intoxicated -	1
	237.02310B	2nd Offense	•
-	057 (05400		ATTEMPTS
	257.62510C	Operating Vehicle Intoxicated -	I
		3rd Offense	ATTEMPTS
	257.6251C	Operating Vehicle Intoxicated,	MISD
		High Blood Alcohol	ATTEMPTS
	257.6253A	Operate - Impaired	MISD
	207.02007.	operatepairea	
	257 4254	Operating Vehicle Interdested	ATTEMPTS
	257.6254	Operating Vehicle Intoxicated,	15
		Causing Death	ATTEMPTS
	257.6254A	Operating Vehicle Intoxicated,	15
		Causing Death	ATTEMPTS
	257.6255-A	Operating Vehicle Intoxicated,	5
		Causing Serious Injury	ATTEMPTS
1	257/25/ 4		
	257.6256-A	Minor Operating Vehicle,	MISD
ı,		w/ Any Blood Alcohol Content	ATTEMPTS
	257.6256B	Operating Vehicle Intoxicated,	1
		Contr. Sub 2nd Offense	ATTEMPTS
	257.6256D	Operating Vehicle Intoxicated,	5
		Contr. Sub 3rd Offense	ATTEMPTS
1	257.6257A1		1
	237.0237AT	Operating Vehicle Intoxicated,	•
-		w/ Occupant <16	ATTEMPTS
	257.6257A2	Operating Vehicle Intoxicated,	5
		w/ Occupant <16 - 2nd+ Offense	ATTEMPTS
	257.6258	Operating Vehicle, w/ Presence of	MISD
		Controlled Substance	ATTEMPTS
	257.6259C	Allow Intoxicated Person to	2
	237.02370		_
		Operate, Cause Serious Injury	ATTEMPTS
	257.625B	OUIL	5
			ATTEMPTS
	257.625L	Ignition Interlock Device - Violations	MISD
			ATTEMPTS
	257.626	Driving - Reckless	MISD
	207.020	Diving Recides	
	057 (010	B	ATTEMPTS
	257.6263	Driving - Reckless - Causing Serious	5
		Impairment of Body Function	ATTEMPTS
	257.6264	Driving - Reckless - Causing Death	15
		-	ATTEMPTS
	257.653A2	Passing EMS - Misd.	MISD
	_07.000712	. adding Line Wilde.	
	257 / 52 4 2	Emangana / Vahiala Caralana D	ATTEMPTS
	257.653A3	Emergency Vehicle - Careless Passing	2
		Injury Result	ATTEMPTS
	257.903	Motor Vehicle Code, False	5
		Certification	ATTEMPTS
	257.904	Operate - License Suspended/Revoked/	
	207.704		
	057.0045	Denied	ATTEMPTS
	257.9041B	Operate - Allow Suspended/Revoked/	MISD
		Denied to Operate	ATTEMPTS

Total Prison 1 Jail Probation 2 Probation 2 Probation 2 Other 3 76,446 19,731 16,957 24,186 14,796 776 22% 32% 19% 19% 1% 1% 69,971 19,067 644 1,603 1,899 2,222 87 69,971 19,067 6,475 664 1,603 1,899 2,222 87 12,574 689 2,222 87 12,574 689 2,222 87 12	DISPOSITIONS						
Total Prison 1 Jail Probation 2 Probation 2 Other 3 76,446 19,731 16,957 24,186 14,796 776 69,971 19,067 15,354 22,287 12,574 689 6,475 664 1,603 1,899 2,222 87 12 1 11 1 1 4 1 3 40 24 3 104 37 40 24 3 128 62 30 24 12 3 1 2 12 43 36 1 6 3 1 43 36 1 6 23 2 23 1 9 66 23 2 21 1 9 66 23 4 217 76 105 32 4 2844 612 247 1,840 142 3							
69,971 19,067 15,354 22,287 12,574 689 6,475 1664 1,603 1,899 2,222 87 12 1 11 1 4 37 40 24 3 104 37 40 24 3 3 12 12 3 12 12 3 12 12 3 12 12 3 12 12 3 12 12 3 12 12 12 3 12 13 13 14 14 14 14 3 14 14 14 3 14 14 14 3 14 14 14 3 14 14 14 3 14 14 14 3 14	Total		Prison 1	Jail	1	Probation ²	Other ³
69,971 19,067 15,354 22,287 12,574 689 12 1 11 1 4 1 3 40 24 3 104 37 40 24 3 12 12 12 12 13 12 12 13 12 12 13 14 12 12 13 14 12 12 13 14 12 12 14	76,44	6		16,957	24,186	14,796	
6,475 664 1,603 1,899 2,222 87 12 1 11 11 11 11 11 11 11 11 11 11 11 11 12 13 12 12 12 12 12 12 12 12 12 13 14 14 14 14 14 14 14 14 14 14 14 14 14 14 14 14 13 14 14 13 14 14 13 14 14 13 14 14 13 14 13 14 13 14 13 14 13 14 14 13 14 14 13 14 14 13 14 14 13 14 14 13 14 14 13 14 14 14 14 14 14 14 14 14 14 14 14 14					1		1%
12 1 11 4 1 3 104 37 40 24 3 128 62 30 24 12 43 36 1 6 3 1 43 36 1 6 23 1 139 41 9 66 23 2 2 1 1 1 1 16 5 5 2 4 2,844 612 247 1,840 142 3 31 14 13 4 108 11 20 68 9 58 26 21 4 7 4 4 4 4 4 5 3 2 8 26 14 9 3 2 1 1 1 16 15 1 1 1 1 1 1 1 1 1 1 1	69,97	1	19,067	15,354	22,287	12,574	689
4 1 3 40 24 3 104 37 40 24 3 128 62 30 24 12 3 1 2 14 12 43 36 1 6 3 1 139 41 9 66 23 2 2 1 1 1 1 16 5 5 2 4 217 76 105 32 4 2,844 612 247 1,840 142 3 31 14 13 4 4 108 11 20 68 9 58 26 21 4 7 4 4 4 4 4 5 3 2 2 1 1 82 1 38 15 20 8 26 14 9 3 3 2 1 1 1 1	6,47	5	664	1,603	1,899	2,222	87
4 1 3 40 24 3 104 37 40 24 3 128 62 30 24 12 3 1 2 14 12 43 36 1 6 3 1 139 41 9 66 23 2 2 1 1 1 1 16 5 5 2 4 217 76 105 32 4 2,844 612 247 1,840 142 3 31 14 13 4 4 108 11 20 68 9 58 26 21 4 7 4 4 4 4 4 5 3 2 2 1 1 82 1 38 15 20 8 26 14 9 3 3 2 1 1 1 1							
104 37 40 24 3 128 62 30 24 12 3 1 2 30 24 12 43 36 1 6 3 1 1 4 3 1	1	12		1	11		
128 62 30 24 12 43 36 1 6 3 1 1 1 4 3 1 <		4		1	3		
3 1 2 43 36 1 6 3 1 1 1 139 41 9 66 23 2 1 1 1 16 5 5 2 4 217 76 105 32 4 2,844 612 247 1,840 142 3 7 1 5 1 3 4 108 11 20 68 9 58 26 21 4 7 4 4 4 4 5 3 2 2 2 1 1 1 16 15 1 1 1 1 1 1 1 1 1 1 1 1 1 1 1 1 1 1 26 14 9 3 2 2 1 1 1	10)4		37	40	24	3
3 1 2 43 36 1 6 3 1 1 1 139 41 9 66 23 2 1 1 1 16 5 5 2 4 217 76 105 32 4 2,844 612 247 1,840 142 3 7 1 5 1 3 4 108 11 20 68 9 58 26 21 4 7 4 4 4 4 5 3 2 2 2 1 1 1 16 15 1 1 1 1 1 1 1 1 1 1 1 1 1 1 1 1 1 1 26 14 9 3 2 2 1 1 1	12	28		62	30	24	12
43 36 1 6 1					l		
4 3 1 139 41 9 66 23 2 1 5 5 2 4 217 76 105 32 4 2,844 612 247 1,840 142 3 7 1 5 1 3 31 14 13 4 108 11 20 68 9 58 26 21 4 7 4 4 4 4 4 5 3 2 2 1 1 82 1 38 15 20 8 26 14 9 3 2 8 26 14 9 3 1 1 1 1 16 15 1 </td <td>4</td> <td>13</td> <td>36</td> <td>1</td> <td>6</td> <td></td> <td></td>	4	13	36	1	6		
139 41 9 66 23 2 1 1 1 16 5 5 2 4 217 76 105 32 4 2,844 612 247 1,840 142 3 7 1 5 1 1 31 14 13 4 108 11 20 68 9 58 26 21 4 7 4 4 4 4 4 5 3 2 2 8 26 14 9 3 2 2 1 1 1 1 16 15 1 1 1 1 1 1 1 1 11 1 1 1 1 14 2 2 10 1 14 2 2 10 1 14 2 2 10 1 14		3	1		1	1	
2 1 1 1 16 5 5 2 4 217 76 105 32 4 2,844 612 247 1,840 142 3 7 1 1 5 1 31 14 13 4 108 11 20 68 9 58 26 21 4 7 4 4 4 4 4 5 3 2 2 2 1 1 82 1 38 15 20 8 26 14 9 3 2 8 26 14 9 3 1		4	3			1	
2 1 1 1 16 5 5 2 4 217 76 105 32 4 2,844 612 247 1,840 142 3 7 1 1 5 1 31 14 13 4 108 11 20 68 9 58 26 21 4 7 4 4 4 4 4 5 3 2 2 2 1 1 82 1 38 15 20 8 26 14 9 3 2 8 26 14 9 3 1	13	20	//1	0	66	23	
16 5 5 2 4 217 76 105 32 4 2,844 612 247 1,840 142 3 7 1 5 1 1 31 14 13 4 4 108 11 20 68 9 58 26 21 4 7 4 4 4 4 5 3 2 2 2 1 1 1 82 1 38 15 20 8 26 14 9 3 2 1 16 15 1 1 1 1 1 1 1 1 1 1 1 14 2 2 10 10 1	13			7	1	23	
217 76 105 32 4 2,844 612 247 1,840 142 3 7 1 5 1 31 14 13 4 108 11 20 68 9 58 26 21 4 7 4 4 4 4 5 3 2 2 2 1 1 1 82 1 38 15 20 8 26 14 9 3 2 8 26 14 9 3 1 1 1 1 1 <			'	5	.	2	1
2,844 612 247 1,840 142 3 31 14 13 4 108 11 20 68 9 58 26 21 4 7 4 4 4 7 4 4 4 4 5 3 2 2 2 1 1 1 82 1 38 15 20 8 26 14 9 3 2 2 1 1 1 1 16 15 1 1 1 1 1 1 1 1 14 2 2 10 1 7 5 1 1 1 538 1 347 107 56 27		10		3	3	2	4
7 1 5 1 31 14 13 4 108 11 20 68 9 58 26 21 4 7 4 4 4 7 4 4 4 4 5 3 2 2 2 1 1 1 82 1 38 15 20 8 26 14 9 3 3 2 1 16 15 1 <td>21</td> <td>17</td> <td></td> <td>76</td> <td>105</td> <td>32</td> <td>4</td>	21	17		76	105	32	4
31 14 13 4 108 11 20 68 9 58 26 21 4 7 4 4 4 4 5 3 2 2 2 1 1 1 82 1 38 15 20 8 26 14 9 3 3 2 1 16 15 1	2,84			247	l		3
108 11 20 68 9 58 26 21 4 7 4 4 4 4 5 3 2 2 2 1 1 1 82 1 38 15 20 8 26 14 9 3 2 1 16 15 1 1 1 1 1 1			1				
58 26 21 4 7 4 4 4 7 5 3 2 2 2 1 1 1 82 1 38 15 20 8 26 14 9 3 2 1 16 15 1 1 1 1 1 1	3	31		14	13	4	
4 4 5 3 2 2 1 1 82 1 38 15 20 8 26 14 9 3 2 1 1 1 16 15 1 1 1 1 1 1 1 1 1 1 14 2 2 10 7 5 1 1 538 1 347 107 56 27	10)8	11	20	68	9	
5 3 2 2 1 1 82 1 38 15 20 8 26 14 9 3 2 1 1 1 1 16 15 1 1 1 1 1 1 1 1 14 2 2 10 7 5 1 1 1 538 1 347 107 56 27	5	58		26	21	4	7
2 1 1 1 82 1 38 15 20 8 26 14 9 3 <td< td=""><td></td><td>4</td><td></td><td></td><td>4</td><td></td><td></td></td<>		4			4		
82 1 38 15 20 8 26 14 9 3 2 1 1 16 15 1 1 1 1 1 1 1 14 2 2 10 1 538 1 347 107 56 27		5		3	2		
26 14 9 3 2 1 1 16 15 1 1 1 1 1 14 2 2 10 1 7 5 1 538 1 347 107 56 27		2		1	1		
2 1 1 16 15 1 1 1 1 1 14 2 2 10 1 7 5 1 538 1 347 107 56 27	8	32	1	38	15	20	8
2 1 1 16 15 1 1 1 1 1 14 2 2 10 1 7 5 1 538 1 347 107 56 27		26	14		9	2	
16 15 1 1 1 1 1 14 2 2 5 1 1 538 1 347 107 56 27					l	3	
1 1 1 1 1 1 14 2 2 5 1 1 538 1 347 107 56 27	1						
1 1 1 1 14 2 2 5 1 1 538 1 347 107 56 27	· '				l		
14 2 2 10 7 5 1 1 538 1 347 107 56 27				1			
7 5 1 1 538 1 347 107 56 27		1			1		
538 1 347 107 56 27	1	14	2	2		10	
		7		5	1		1
2 1 1 1	53	38	1	347	107	56	27
					l		

2013 Criminal Court Dispositions by Offense and Type of Disposition — All Offenses

Page 5 of 33

		GR	AND TOTAL
			%
		V	IOLATIONS
			ATTEMPTS
	Compiled Laws	Offense N	lax. Penalty
	257.9041C	Operate - Allow Suspended/Revoked/	1
		Denied to Operate - 2nd+ Offense	ATTEMPTS
	257.9042-A	Motor Vehicles - Allowing Suspended	MISD
		Person to Operate	ATTEMPTS
	257.9044	Operate - License Susp./Rev./Denied,	15
		Causing Death	ATTEMPTS
	257.9045	Operate - License Susp./Rev./Denied,	5
		Causing Serious Injury	ATTEMPTS
	257.905-B	Operate - While Suspended for Failure	
		to Prove Financial Responsibility	ATTEMPTS
Ī	287.262-A	Dog - Unlicensed	MISD
		9	ATTEMPTS
	287.3232	Dangerous Animal,	4
		Causing Serious Injury	ATTEMPTS
	287.3233	Dangerous Animal,	MISD
	207.0200	Causing Injury	ATTEMPTS
	289.51072	Food Law - Felony Violations	4
	207.31072	Toda Law Tolony Violations	ATTEMPTS
-	324.1608	Resist/Obstruct Conservation	2
	324.1000	Officers	ATTEMPTS
	324.20139	Hazardous Subs., Knowingly Release/	2
	324.20137	False Statement [Endanger]	ATTEMPTS
	324.401114	Wildlife Conservation Part - Hunting/	MISD
	021.101111	Shooting from Safety Zone	ATTEMPTS
	324.401132	Wildlife Conservation Part - Using	MISD
	02.1.10.102	Artificial Light to Spot Animals	ATTEMPTS
ŀ	324.401181	Wildlife Conservation Part - General	MISD
	021.101101	Violations	ATTEMPTS
	324.401182	Wildlife Conservation Part - Taking Gam	
	324.401102	(Expt Deer, Bear, Turkey, Moose, Elk)	ATTEMPTS
	324.401183	Wildlife Conservation Part - Taking	MISD
	324.401103	Deer/Bear/Turkeys	ATTEMPTS
	324.801761	Marine Safety, OUIL Per Se	MISD
	521.001701		ATTEMPTS
-	324.801765	Marine Safety, Operating Under	5
	32 1.30 1703	Influence, Serious Injury	ATTEMPTS
	324.81133S	ORV - Operate, Open Intoxicants	MISD
	324.011333	Office Open Intoxicants	
	324.81134	ORV - OUIL	ATTEMPTS 5
	JZ7.01134	OILV - OUIL	
	324.811348	ORV - OUIL Cause Serious Injury	ATTEMPTS 5
	524.011340	ORV - OUIL Cause Serious Injury	
	22/ 011251	OBV Impaired	ATTEMPTS
	324.811351	ORV - Impaired	MISD
	224 0212402	Snowmobiles Folonique Operation	ATTEMPTS
	324.82126C2	Snowmobiles - Felonious Operation,	2
	222 1/204	Causing Serious Impairment	ATTEMPTS
	333.16294	Health Profession - Unauthorized	4
		Practice Felony	ATTEMPTS

	DISPOSITIONS						
-			D131 03	Jail/			
	Total	Prison 1	Jail		Probation ²	Other ³	
_	76,446	19,731	16,957	24,186	14,796	776	
		26%	22%	32%	19%	1%	
	69,971	19,067	15,354	22,287	12,574	689	
	6,475	664	1,603	1,899	2,222	87	
	649	3	451	135	38	22	
	2		1		1		
	4		2	1		1	
	22	19	1	1	1		
_							
	30	13	3	13	1		
ŀ	3	1		2			
	1				1		
L							
	4					4	
_							
	4			2	2		
-							
	1		1				
ŀ							
	1				1		
_							
	5		3	1	1		
-							
	1				1		
-	_		_				
	2		2				
-							
	3			1	2		
-	7		5		2		
	,		5		2		
	1		1				
	1		'				
	3		3				
	3		3				
	1		1				
	'		'				
1	1				1		
	•				'		
	1		1				
	'		'				
	1		1				
	•		•				
	1			1			
	-						
	1		1				
	1		1				
	2			2			

2013 Criminal Court Dispositions by Offense and Type of Disposition — All Offenses

Page 6 of 33

GRAND TOTAL % VIOLATIONS ATTEMPTS
% VIOLATIONS
% VIOLATIONS
% VIOLATIONS
% VIOLATIONS
VIOLATIONS
7tt Ellin Te
Compiled Laws Offense Max. Penalty
3
Misleading Label ATTEMPTS
333.17766 Contr. Sub Drugs, Obtain by False Rx MISD
ATTEMPTS
333.17766B Contr. Sub Drugs, Obtain by False MISD
Representation ATTEMPTS
333.17766C Contr. Sub Drugs, Falsely Make/Utter/ 2
Publish/Pass/Alter/Forge Rx ATTEMPTS
333.17766C1 Contr. Sub Ephedrine/Pseudoephedrine 2
Posses >12 grams ATTEMPTS
333.17766D Contr. Sub Drugs, Knowingly Possess MISD
False/Forged/Altered Rx ATTEMPTS
333.17766E Contr. Sub Drugs, Knowingly Attempts MISD
to Possess False/Forged/Altered Rx ATTEMPTS
333.17766F Contr. Sub Drugs, Possess/Control Rx MISD
for Purpose of Resale/Dispensary ATTEMPTS
333.217712 Nursing Homes - Failure to Report MISD
Abuse of Patient ATTEMPTS
333.26424 Contr. Sub Illegal Sale of 2
Medical Marihuana ATTEMPTS
333.5210 AIDS - Sexual Penetration w/ 4
Uninformed Partner ATTEMPTS
333.73022 Controlled Substances - Drugs, MISD
Label Alteration/Defacement ATTEMPTS
333.73413 Contr. Sub Imitation Mfg/ 2
Distribution ATTEMPTS
333.74012A Contr. Sub Del/Mfg LIFE
(Narcotic or Cocaine) ATTEMPTS
333.74012A1 Contr. Sub Del/Mfg 1,000+ LIFE
Grams (Narc. or Cocaine) ATTEMPTS
333.74012A2 Contr. Sub Del/Mfg 450 - 999 30
Grams (Narc. or Cocaine) ATTEMPTS
333.74012A3 Contr. Sub Del/Mfg 50 - 449 20
Grams (Narc. or Cocaine) ATTEMPTS 333.74012B-A Contr. Sub Del/Mfg (Sched. 1-3), 7
Except Marijuana ATTEMPTS
333.74012B-B Contr. Sub Del/Mfg (Subs added 7
Sched. 1-3 by Rule) ATTEMPTS
333.74012B1 Contr. Sub Del/Mfg Meth/Ecstasy 20
ATTEMPTS
333.74012C Contr. Sub Del/Mfg (Sched. 4, 4
or Added by Rule) ATTEMPTS
333.74012C-A Contr. Sub Del/Mfg (Sched. 4) 4
ATTEMPTS
333.74012C-B Contr. Sub Del/Mfg (Added to 4
Sched. 4 by Board Rule) ATTEMPTS

			DISPOS	ITIONS			
Г				Jail/			
_	Total	Prison ¹	Jail	Probation 2		Other ³	
	76,446	19,731	16,957	24,186	14,796	776	
		26%	22%	32%	19%	1%	
	69,971	19,067	15,354	22,287	12,574	689	
	6,475	664	1,603	1,899	2,222	87	
-	1		1				
	'		'				
	1		1				
	1				1		
L							
	4		2	2			
L							
	7	4	2	1			
-	2		1				
	3		1		2		
H	5		2		3		
	3				٦		
	1					1	
	1				1		
	15		5	4	6		
	7	3	1	3			
L	1			1			
	2		1		1		
L				- 10	_		
	61	9	28	18	5	1	
-	2		1 2	1	1		
	2						
	7	6		1			
	,			'			
	4	4					
	1	1					
	56	47	1	4	3	1	
	9	6	1	1	1		
	2,174	599	447	745	379	4	
	295	34	59	42	160		
	527	113	87	244	82	1	
	13		4	5	4		
	8	1	2	4	1		
	4-0	10.	_		_		
	172	106	7	54	5		
	8	3		5	1		
	1				1		
	108	26	22	48	11	1	
	2	∠0	22	1	1	1	
	6		1	1	4		
	J			·	'		
	particular type of crime. They may or may not be in						

2013 Criminal Court Dispositions by Offense and Type of Disposition — All Offenses

Page 7 of 33

			GRAND TOTAL
			%
			VIOLATIONS ATTEMPTS
	Camanilad Laura	Offense	
1	Compiled Laws		Max. Penalty
	333.74012D	Contr. Sub Del/Mfg (Sched. 5)	2
			ATTEMPTS
	333.74012D1	Contr. Sub Del/Mfg 45 or More	15
		Kilograms Marijuana	ATTEMPTS
	333.74012D2	Contr. Sub Del/Mfg 5 to <45	7
		Kilograms Marijuana	ATTEMPTS
	333.74012D3	Contr. Sub Del/Mfg Marijuana	4
	000.7 101250	Don'thing Manyaana	
	333.74012F	Prescription Forms - Del/Mfg/	ATTEMPTS 7
	333.74012F		
	222 7424	Intent	ATTEMPTS
	333.7401A	Contr. Sub Delivery to Commit	20
		Criminal Sexual Conduct	ATTEMPTS
	333.7401C2A	Contr. Sub Operate/Maintain Lab	10
			ATTEMPTS
	333.7401C2B	Contr. Sub Operate/Maintain Lab	20
		Near Minor	ATTEMPTS
	333.7401C2C	Contr. Sub Operate/Maintain Lab	20
	000.7 101020	Involving Hazardous Waste	ATTEMPTS
	333.7401C2D		
	333.7401020	Contr. Sub Operate/Maintain Lab	20
		Near Specified Places	ATTEMPTS
	333.7401C2E	Contr. Sub Operate/Maintain Lab	25
		Involving Firearm	ATTEMPTS
	333.7401C2F	Contr. Sub Operate/Maintain Lab	20
		Involving Meth	ATTEMPTS
	333.74022A	Contr. Sub Create/Del./Intent	10
		Counterfeit (Narcotic)	ATTEMPTS
	333.74022B	Contr. Sub Create/Del./Intent	5
		Counterfeit (Sched. 1-3)	ATTEMPTS
	333.74022C	Contr. Sub Create/Del./Counterfe	
	333.740220		
		Sub. (Sched. 4)	ATTEMPTS
	333.74022D	Contr. Sub Create/Del./Counterfe	it 2
		Sub. (Sched. 5)	ATTEMPTS
	333.74022E	Contr. Sub Create/Deliver	15
		Analogue	ATTEMPTS
	333.74032A1	Contr. Sub Possess 1,000+	LIFE
		Grams (Narcotic)	ATTEMPTS
	333.74032A2	Contr. Sub Possess 450 - 999	30
		Grams (Narcotic)	ATTEMPTS
	333.74032A3	Contr. Sub Possess 50 - 449	20
	555.7 TO52A5	Grams (Narcotic)	
	222 7402244		ATTEMPTS
	333.74032A4	Contr. Sub Possess 25 - 49	4
		Grams (Narcotic)	ATTEMPTS
	333.74032A5	Contr. Sub Possess <25 Grams	4
		(Narcotic)	ATTEMPTS
	333.74032B	Contr. Sub Possess	2
		Analogues/Sched. 1-4	ATTEMPTS
	333.74032B-A	Contr. Sub Possess	2
		Analogues/Sched. 1-4	ATTEMPTS
		Allalogues/ Jerica. 1-4	ATTENTIO

Total	DISPOSITIONS						
76,446 19,731 16,957 24,186 14,796 776 69,971 19,067 15,354 22,287 12,574 689 6,475 664 1,603 1,899 2,222 87 18 4 1 9 4 5 1 1 1 1 1 131 12 18 75 23 3 11 2 9 9 2 2,414 242 542 930 683 17 2,414 242 542 930 683 17 17 2 4 5 6 1 17 2 4 5 6 2 2 1 1 1 1 1 1 1 1 1 1 1 1 1 1 2 2 1 1 1 1 3				Jail/			
69,971 19,067 15,354 22,287 12,574 689 6,475 664 1,603 1,899 2,222 87 18 4 1 9 4 4 5 1 1 1 1 1 131 12 18 75 23 3 11 2 930 683 17 276 8 50 58 156 4 17 2 4 5 6 2 2 1 1 1 1 1 17 10 7 3 1 1 1 17 10 7 3 3 3 4 2 2 1	Total	Prison ¹	Jail	Probation 2	Probation ²	Other ³	
69,971 19,067 15,354 22,287 12,574 689 6,475 664 1,603 1,899 2,222 87 18 4 1 9 4 5 1 1 1 1 1 131 12 18 75 23 3 11 2 9 9 2 9 1 2,414 242 542 930 683 17 1 <td< td=""><td>76,446</td><td>19,731</td><td>16,957</td><td>24,186</td><td>14,796</td><td>776</td></td<>	76,446	19,731	16,957	24,186	14,796	776	
6,475 664 1,603 1,899 2,222 87 18 4 1 9 4 5 1 1 1 1 1 131 12 18 75 23 3 11 2 90 683 17 2,414 242 542 930 683 17 276 8 50 58 156 4 17 2 4 5 6 2 17 2 4 5 6 2 2 1 1 1 1 1 1 1 1 1 17 10 7 7 2 2 1 1 1 1 34 14 20 2 389 255 14 101 19 19 7 2 10 1 11 1 1 1 1 1 1 1 1 1 1 1 1 1 1 1 1 1 1 1 1 1 1 1 1 </td <td></td> <td></td> <td></td> <td></td> <td></td> <td>1%</td>						1%	
18 4 1 9 4 5 1 1 1 1 1 131 12 18 75 23 3 11 2 9 2 9 2,414 242 542 930 683 17 276 8 50 58 156 4 17 2 4 5 6 2 17 2 4 5 6 2 2 1 1 1 1 17 10 7 7 7 34 14 20 2 2 34 14 20 2 3 4 2 2 2 389 255 14 101 19 19 7 2 10 11 1 1 1 1 1 1 1 1 1 1 1 1 1 1 1		19,067			12,574	689	
5 1 1 1 1 1 1 131 12 18 75 23 3 11 2 9 2 9 2,414 242 542 930 683 17 276 8 50 58 156 4 17 2 4 5 6 2 1 1 1 1 1 1 1 1 1 1 1 1 1 1 1 1 1 1 1 1 1 1 1 1 1 1 1 1 1 1 1 1 1 1 1 2 2 1 1 1 1 3 1 1 1 1 1 1 1 1 1 1 1 1 1 1 1 1 1 1 1 1 1 1 1 </td <td>6,475</td> <td>664</td> <td>1,603</td> <td>1,899</td> <td>2,222</td> <td>87</td>	6,475	664	1,603	1,899	2,222	87	
5 1 1 1 1 1 1 131 12 18 75 23 3 11 2 9 2 9 2,414 242 542 930 683 17 276 8 50 58 156 4 17 2 4 5 6 2 1 1 1 1 1 1 1 1 1 1 1 1 1 1 1 1 1 1 1 1 1 1 1 1 1 1 1 1 1 1 1 1 1 1 1 2 2 1 1 1 1 3 1 1 1 1 1 1 1 1 1 1 1 1 1 1 1 1 1 1 1 1 1 1 1 </td <td></td> <td></td> <td></td> <td></td> <td></td> <td></td>							
131 12 18 75 23 3 11 242 542 930 683 17 276 8 50 58 156 4 17 2 4 5 6 2 2 1 1 1 1 95 22 12 59 2 2 2 1 1 1 1 1 1 34 14 20 2 2 3 3 4 2 2 2 3 3 4 2 2 3 3 4 10 19 19 7 2 10 11 1	18	4	1	9	4		
11 2 9 2,414 242 542 930 683 17 276 8 50 58 156 4 17 2 4 5 6 2 2 1 1 1 1 95 22 12 59 2 2 2 1 1 1 1 1 1 34 14 20 2 2 2 2 3 3 4 20 2 3 3 4 20 2 3 <td< td=""><td>5</td><td>1</td><td>1</td><td>1</td><td>1</td><td>1</td></td<>	5	1	1	1	1	1	
2,414 242 542 930 683 17 276 8 50 58 156 4 17 2 4 5 6 2 1 1 1 1 1 95 22 12 59 2 2 2 1 1 1 1 1 1 17 10 7 3 3 4 20 2 2 3 4 20 2 2 3 4 2 2 2 3 </td <td></td> <td>12</td> <td>18</td> <td>I</td> <td></td> <td>3</td>		12	18	I		3	
276 8 50 58 156 4 17 2 4 5 6 1 1 1 1 1 1 1 95 22 12 59 2 2 1 <t< td=""><td></td><td>242</td><td>E 4 2</td><td></td><td></td><td>17</td></t<>		242	E 4 2			17	
17 2 4 5 6 2 1 1 1 95 22 12 59 2 2 1 1 1 17 10 7 1 34 14 20 2 24 21 3 4 2 2 10 19 19 7 2 10 19 11 1 2 6 2 3 1 1 1 1 1 1 1 1 1 6 5 1 3 3 2 2 2 1 1 1 1 4 4,621 358 1,321 1,712 1,198 231 10 49 29 143 1 1 1 1 1,772 98 462 771 428 13							
2 1 1 1 1 1 1 1 95 22 12 59 2 2 1 1 1 17 10 7 1 34 14 20 2 24 21 3 4 2 2 2 2 389 255 14 101 19 19 7 2 10 10 11 1 1 1 1 1 1 1 1 1 1 1 1 1 1 1 1 1 1 1 1 1 1 1 1 1 1 1 1 1 1 1 1 1 1 1 1 1 1 1 1 1 1 1 1 1 1 1 1 1 1 1 <						4	
1 1 1 95 22 12 59 2 1 <td></td> <td>[</td> <td>7</td> <td>I</td> <td></td> <td></td>		[7	I			
95 22 12 59 2 17 10 7 7 34 14 20 2 24 21 3 4 4 2 2 2 389 255 14 101 19 19 7 2 10 2 11 1 2 6 2 3 1 1 1 1 1 1 1 1 3 2 2 2 2 2 1 1 1 4 4 4 2 2 2 2 3 1 1 1 1 1 1 1 1 1 1 1 1 1				'	'		
95 22 12 59 2 17 10 7 7 34 14 20 2 24 21 3 4 4 2 2 2 389 255 14 101 19 19 7 2 10 2 11 1 2 6 2 3 1 1 1 1 1 1 1 1 3 2 2 2 2 2 1 1 1 4 4 4 2 2 2 2 3 1 1 1 1 1 1 1 1 1 1 1 1 1	1			1			
2 1 1 1 17 10 7 7 34 14 20 20 24 21 3 3 4 2 2 2 389 255 14 101 19 19 7 2 10 2 11 1 2 6 2 3 1 1 1 1 1 1 3 2 2 2 2 1 1 1 4 4,621 358 1,321 1,712 1,198 32 231 10 49 29 143 1 1 1 1 1 1,772 98 462 771 428 13		22	12		2		
34 14 20 24 21 3 4 2 2 389 255 14 101 19 19 7 2 10 11 1 2 6 2 3 1 1 1 1 1 1 1 6 5 1 3 2 2 2 1 1 4 4,621 358 1,321 1,712 1,198 32 231 10 49 29 143 1 1 1 1 1,772 98 462 771 428 13	2	1		1			
24 21 3 4 2 2 389 255 14 101 19 19 7 2 10 11 1 2 6 2 3 1 1 1 1 1 1 1 6 5 1 3 2 2 2 1 1 4 4,621 358 1,321 1,712 1,198 32 231 10 49 29 143 1 1 1 1 1 1,772 98 462 771 428 13	17	10		7			
24 21 3 4 2 2 389 255 14 101 19 19 7 2 10 11 1 2 6 2 3 1 1 1 1 1 1 1 6 5 1 3 2 2 2 1 1 4 4,621 358 1,321 1,712 1,198 32 231 10 49 29 143 1 1 1 1 1 1,772 98 462 771 428 13							
4 2 2 389 255 14 101 19 19 7 2 10 11 1 2 6 2 3 1 1 1 1 1 1 1 6 5 1 3 2 2 2 1 1 4 4,621 358 1,321 1,712 1,198 32 231 10 49 29 143 1 1 1 1 1 1,772 98 462 771 428 13	34	14		20			
389 255 14 101 19 19 7 2 10 11 1 2 6 2 3 1 1 1 1 1 1 6 5 1 3 2 2 1 1 3 2 2 1 1 4 4,621 358 1,321 1,712 1,198 32 231 10 49 29 143 1 1 1 1 1,772 98 462 771 428 13	24	21		3			
19 7 2 10 11 1 2 6 2 3 1 <td>4</td> <td>2</td> <td></td> <td>2</td> <td></td> <td></td>	4	2		2			
19 7 2 10 11 1 2 6 2 3 1 <td>389</td> <td>255</td> <td>14</td> <td>101</td> <td>19</td> <td></td>	389	255	14	101	19		
11 1 2 6 2 3 1 1 1 1 1 1 6 5 1 3 2 2 2 1 1 4 10 10 1 4 4,621 358 1,321 1,712 1,198 32 231 10 49 29 143 1 1 1 1 1,772 98 462 771 428 13				I			
1 1 1 1 6 5 3 3 2 2 1 1 10 10 21 1 5 11 4 4,621 358 1,321 1,712 1,198 32 231 10 49 29 143 1 1 1 1 1,772 98 462 771 428 13	11	1	2	6	2		
1 1 6 5 3 3 2 2 1 1 10 10 21 1 4,621 358 1,321 1,712 1,198 32 231 10 49 29 143 1 1 1 1 1,772 98 462 771 428 13	3	1	1	1			
6 5 1 3 3 2 2 1 1 10 10 21 1 5 11 4 4,621 358 1,321 1,712 1,198 32 231 10 49 29 143 1 1 1 1 1,772 98 462 771 428 13	1	1					
3 3 2 2 1 1 10 10 21 1 5 11 4 4,621 358 1,321 1,712 1,198 32 231 10 49 29 143 1 1 1 1 1,772 98 462 771 428 13	1			1			
2 2 1 1 10 10 21 1 5 11 4 4,621 358 1,321 1,712 1,198 32 231 10 49 29 143 1 1 1 1 1,772 98 462 771 428 13	6	5		1			
1 1 10 10 21 1 4,621 358 231 10 49 29 1 1 1,772 98 462 771 428 13	3				3		
10 10 21 1 4,621 358 231 10 49 29 1 1 1,772 98 462 771 48 13	2	2					
21 1 5 11 4 4,621 358 1,321 1,712 1,198 32 231 10 49 29 143 1 1 1 1 1 1,772 98 462 771 428 13	1	1					
4,621 358 1,321 1,712 1,198 32 231 10 49 29 143 1 1 1 1,772 98 462 771 428 13	10	10					
231 10 49 29 143 1 1 1 1,772 98 462 771 428 13	21	1	5	11	4		
231 10 49 29 143 1 1 1 1,772 98 462 771 428 13	4 / 0 -	2=2	4 001	4 710	4 4 5 5		
1,772 98 462 771 428 13						32	
1,772 98 462 771 428 13	1			1			
		98	462		428	13	
			17	22	38		

2013 Criminal Court Dispositions by Offense and Type of Disposition — All Offenses

Page 8 of 33

		•	GRAND TOTAL
			%
			VIOLATIONS
			ATTEMPTS
	Compiled Laws	Offense	Max. Penalty
		Contr. Sub Possess	2
	333.74032D-D	Analogues/Sched. 1-4	
-	222 7402204		ATTEMPTS
	333.74032B1	Contr. Sub Possess	10
-		Methamphetamine	ATTEMPTS
	333.74032C-A	Contr. Sub Possess Sched. 5	1
			ATTEMPTS
	333.74032CB	Contr. Sub Possess Sched. 5	MISD
			ATTEMPTS
	333.74032D	Contr. Sub Possess Marijuana	1
			ATTEMPTS
	333.74032F	Prescription Forms - Possession	MISD
			ATTEMPTS
	333.7403A	Controlled Substance - Fraudulently	4
		Obtaining	ATTEMPTS
	333.74042	Controlled Substance - Possession	MISD
	00017 1012	controlled casetanes in escaperen	ATTEMPTS
	333.74042A	Contr. Sub Use (Narcotic/Cocaine	
	333.7404ZA		
	333.74042B	Meth/Ecstasy) Contr. Sub Use	ATTEMPTS
	333.74U4ZD	Conti. Sub Use	1
	000 740400		ATTEMPTS
	333.74042C	Contr. Sub Use, Sched. 5 or	MISD
		LSD, Etc.	ATTEMPTS
	333.74042D	Contr. Sub Use of Marijuana	MISD
			ATTEMPTS
	333.7405B	Contr. Sub Manufacture/	2
		Distribute Outside of License	ATTEMPTS
	333.7405D	Contr. Sub Maintain Drug	2
		House	ATTEMPTS
	333.74071C	Contr. Sub Obtain by Fraud	4
		-	ATTEMPTS
	333.74071G	Contr. Sub Counterfeit	4
		Prescription Form	ATTEMPTS
	333.7407A1-A	Contr. Sub Attempt Felony	LIFE
			ATTEMPTS
	333.7407AA	Contr. Sub Inducing Person to	VAR
		Violate - Life Felony	ATTEMPTS
	333.74101-A	Contr. Sub Deliver to Minor	40
	333.74101-A	<50 Grams (Narcotic/Cocaine)	
	222 74101 0		ATTEMPTS
	333.74101-B	Contr. Sub Deliver to Minor	14
	222 74464 5	(Sched. 1-3, Except Marij./Coc.)	ATTEMPTS
	333.74101-D	Contr. Sub Delivery to Minor,	8
		Sched. 4 and Marijuana	ATTEMPTS
	333.74102	Contr. Sub Distribution w/o	60
		Remuneration (Marijuana)	ATTEMPTS
	333.74102-A	Contr. Sub Deliver <50 Grams,	60
		School Prop. (Narc/Cocaine)	ATTEMPTS
	333.74103	Contr. Sub Intent Deliver	40
		<50 Grams, School Prop (Narc.)	ATTEMPTS
		1 \ /	

	DISPOSITIONS						
-				Jail/			
	Total	Prison ¹	Jail	Probation ²	Probation ²	Other ³	
	76,446	19,731	16,957	24,186	14,796	776	
	70,440	26%	22%	32%	19%	1%	
	69,971	19,067	15,354	22,287	12,574		
						689	
	6,475	664	1,603	1,899	2,222	87	
	36		8	16	12		
	5			1	4		
	1,062	197	267	477	119	2	
	44	5	6	28	5		
	20		6	9	5		
	1				1		
	2,115	42	771	643	604	55	
	6		4		2		
	3		1	2			
	20		3	11	6		
	1				1		
	3			1	2		
	194		75	63	53	3	
	176	2	45	30	98	1	
	1				1		
	2		2				
	29		13	7	6	3	
	1		1				
_							
	787	64	230	337	133	23	
	16		9	3	3	1	
	212	21	59	86	46		
	52	5	20	17	10		
	9	1	3	1	4		
	37		16	18	3		
	9			8	1		
	1			- °			
					1		
	1				1		
	2	1			1		
	2				2		
	1			1			
	5	1	4				
			_				
	23		5	12	6		
	1	1					
	4	3				1	

2013 Criminal Court Dispositions by Offense and Type of Disposition — All Offenses

Page 9 of 33

		GE	RAND TOTAL
		Gr	WAND TOTAL
		\	/IOLATIONS
			ATTEMPTS
	Compiled Laws	Offense N	Max. Penalty
	333.74104-A	Contr. Sub Possess on School/	8
		Library Prop. (Narc./Coc.) <25 Grams	ATTEMPTS
	333.74104-B	Contr. Sub Possess on School/	4
		Library Property (Sched.1-4)	ATTEMPTS
	333.74104-D	Contr. Sub Possess Marijuana,	2
		on School/Library Property	ATTEMPTS
	333.7410A	Contr. Sub Deliver/Possess	2
	333.74 TOA		
1	222 74422	in Park	ATTEMPTS
	333.74132	Contr. Sub 2nd+ Offense -	VAR
		Double Penalty	ATTEMPTS
	335.07	Marihuana, Possession	MISD
			ATTEMPTS
	339.6013	Occupational Code - Performing	MISD
		Occupation w/o License - 1st Offense	ATTEMPTS
	339.6016A	Unlicensed Residential Builder	1
			ATTEMPTS
	339.6016B	Unlicensed Residential Builder -	2
	007.00102	2nd Offense	ATTEMPTS
	387.3234	Dangerous Animal,	MISD
	307.3234	•	
	100 /01 1	Allowing to Run At Large	ATTEMPTS
	400.601-A	Fraud - Welfare, \$500 or Less	4
			ATTEMPTS
	400.601-B	Fraud - Welfare, Over \$500	4
			ATTEMPTS
	400.602-A	Fraud - Welfare, Failure to	MISD
		Inform, \$500 or Less	ATTEMPTS
	400.602-B	Fraud - Welfare, Failure to	4
		Inform, Over \$500	ATTEMPTS
	400.6033	Medicaid Fraud - Conceal Information	
	100.0000	medicala i rada — concear imormation	ATTEMPTS
	400 6071	Medicaid Fraud - False Claim	ATTEMPTS
	400.6071	iviculcalu i rauu - raise Claliii	4 ATTEMETO
	400 (070	AA !!	ATTEMPTS
	400.6072	Medicaid Fraud - Medically Unnecessary	
ı,			ATTEMPTS
	421.54AIIB	Unemployment Comp. Fraud,	2
		Fail Comply w/ Act/Rule \$25K-100K	ATTEMPTS
	421.54BBI	Unemployment Comp. Fraud,	2
		Conspiracy, Loss of \$25K or Less	ATTEMPTS
	421.54BIIA	Unemployment Comp. Fraud,	MISD
		False Statmnt/Misrep. \$1K to \$25K	ATTEMPTS
	421.54BIIB	Unemployment Comp. Fraud,	2
	.21.010110	False Statmnt/Misrep. over \$25K	
	422 2102	· · · · · · · · · · · · · · · · · · ·	ATTEMPTS
	432.2182	Gambling Activities - Felony	10
		Violations	ATTEMPTS
	436.16131	Alcohol - Furnishing Place for	MISD
		Consideration (1 Yr Felony)	ATTEMPTS
	436.17011-A	Alcohol - Sell/Furnish to Minor	MISD
			ATTEMPTS

	DISPOSITIONS						
	Total	Prison ¹	Jail	Jail/ Probation ²	Probation ²	Other ³	
ľ	76,446	19,731	16,957	24,186	14,796	776	
	,	26%	22%	32%	19%	1%	
	69,971	19,067	15,354	22,287	12,574	689	
	6,475	664	1,603	1,899	2,222	87	
	6		1	4	1		
	1		1				
	6	3			3		
-	1		_	1	- 11		
	29		7	11	11		
-	1			1			
	1			'			
	9		5	3	1		
	2		1	 	1		
	3				3		
	1		1				
	3		1	2			
	1		1				
-							
	1				1		
-	7		1	2	3	1	
	,		'		١	'	
ľ	54	1	19	18	16		
	15		5	5	5		
	6			2	2	2	
	123	3	19	34	66	1	
ı,	25		4	12	6	3	
	1			1			
	9			7	2		
	1				1		
	1				'		
	1				1		
	2			2			
	3			2	1		
	1			1			
	5			2	3		
	4		1		3		
	5				5		
	2		1	2	1		
	2						
	11		3	6	2		

2013 Criminal Court Dispositions by Offense and Type of Disposition — All Offenses

Page 10 of 33

		GR	AND TOTAL
		GK.	% %
		V	IOLATIONS
	0	055	ATTEMPTS
	Compiled Laws		ax. Penalty
	436.17031A	Alcohol - Purchase/Consume/	MISD
		Possess by Minor	ATTEMPTS
	436.17031B	Alcohol - Purchase/Consume/	MISD
		Possess by Minor - 2nd Offense	ATTEMPTS
	436.17031C	Alcohol - Purchase/Consume/	MISD
		Possess by Minor - 3rd+ Offense	ATTEMPTS
ľ	436.19092-A	Alcohol - Licensee/Clerk - Sell/Furnish	
	100.17072 71	to Minor	
ŀ	436.19132-B	Alcohol - Allowing Consumption in	ATTEMPTS 1
	430.19132-D	0 1	•
-	100.11	Unlicensed Commercial Establishment	ATTEMPTS
	438.41	Usury	5
			ATTEMPTS
	445.4082	Second Hand Dealer - Buy/Sell	5
		Stolen Scrap Metal	ATTEMPTS
	445.4332	Buy/Sell Stolen Non Ferrous	5
		Metals - 1st Offense	ATTEMPTS
	445.4831	Precious Gem/Metal - Doing Business	2
	1 10. 100 1	w/o Registration	ATTEMPTS
-	445.4871	P. Gem/Metal D. Act - Fail Record	MISD
	443.46/1		
-		Material Matter - Misd.	ATTEMPTS
	445.489	P. Gem/Metal D. Act - Fraud/Illegal	2
Į.		Purchase	ATTEMPTS
	445.65	Identity Theft	5
			ATTEMPTS
	445.65A	Identity Theft - Second Offense	10
			ATTEMPTS
	445.65B	Identity Theft - Third Offense	15
			ATTEMPTS
	445.67	Identity Theft - Obtain/Possess/	5
	445.07		_
	445 (7.5	Transfer ID w/ Intent	ATTEMPTS
	445.67-B	Personal Identifying Information - Obtain	
		w/ Intent to Commit Identity Theft - 3rd	
	445.72B	Identity Theft - Misrepresent Security	MISD
		Breach	ATTEMPTS
	451.2508	Securities Act - General Violations	10
			ATTEMPTS
	462.2571	Trains - Endanger Travel	LIFE
	-	3 · · · · · · ·	ATTEMPTS
	462.273	Trains - Trespass on Tracks	MISD
	102.270	name mespass on macks	
	404 1/050	Emergency 011 Comitee	ATTEMPTS
	484.16052	Emergency 911 Service,	MISD
		Unauthorized	ATTEMPTS
	484.16053	Emergency 911 Service,	2
		Unauthorized - 2nd+ Offense	ATTEMPTS
	500.3102	Motor Vehicle - Operating w/o	MISD
		Security	ATTEMPTS
	500.45111	Insurance - Fraudulent Acts	4
			ATTEMPTS
			WELLINII, 19

DISPOSITIONS						
			Jail/			
Total	Prison ¹	Jail		Probation ²	Other ³	
76,446	19,731	16,957	24,186	14,796	776	
	26%	22%	32%	19%	1%	
69,971	19,067	15,354	22,287	12,574	689	
6,475	664	1,603	1,899	2,222	87	
56	2	10	20	16	8	
8		1	3	4		
5		2	2	1		
1					1	
1			1			
1				1		
3		1	1	1		
31	8	8	6	9		
34	2	4	9	19		
1				1		
1		1				
4		2		2		
1			1			
385	101	52	122	108	2	
20	3	5	9	3		
3	2		1			
1				1		
27	13	2	5	7		
<u> </u>	1	1				
1		1				
6	4				2	
1				1		
2		1		1		
1		1				
2		2	-			
26		11	8	1	6	
12	1	2	5	4		
4			3	1		

2013 Criminal Court Dispositions by Offense and Type of Disposition — All Offenses

Page 11 of 33

GRA	ND TOTAL
	%
V/I/C	DLATIONS
	ATTEMPTS
	x. Penalty
500.45112 Insurance Fraud - Conspiracies	10
	ATTEMPTS
565.371 Real Property - Record Fraud	3
Conveyance	ATTEMPTS
570.111010C Contractor - False Sworn Statements,	5
\$1K - <\$20K	ATTEMPTS
570.152 Contractor - Fraudulent Use	3
of Building Contract Fund	ATTEMPTS
600.2907A2 Real Property - Encumber w/o Lawful	3
	ATTEMPTS
600.2950 Domestic Violence - Personal	MISD
-	ATTEMPTS
722.151B Children - Harboring Runaways	MISD
	ATTEMPTS
722.6335B Child Abuse - Intentional False	VAR
Report Felony	ATTEMPTS
722.675 Distribute Obscene Matter to	2
Children A	ATTEMPTS
750.110 Breaking & Entering - Bldg.	15
	ATTEMPTS
750.110-A Breaking & Entering - Unoccupied	10
	ATTEMPTS
9	20
	ATTEMPTS
750.110A3 Home Invasion - 2nd Degree	15
	ATTEMPTS
750.110A4 Home Invasion - 3rd Degree	5
P.	ATTEMPTS
750.111 Breaking & Entering - Entry w/o	5
Breaking, w/ Intent	ATTEMPTS
750.113 Breaking & Entering - Coin Box	MISD
, ,	ATTEMPTS
750.115 Breaking & Entering - Illegal Entry	MISD
750.115A Illegal Entry (w/o Owners Permission)	ATTEMPTS MISD
	ATTEMPTS
750.116 Burglar's Tools - Possess	10
	ATTEMPTS
750.117 Public Officer - Bribery	4
	ATTEMPTS
750.118 Public Officer - Accepting Bribe	10
P	ATTEMPTS
750.1227A Witness - Bribe/Intimidate/	4
Interfere A	ATTEMPTS
750.1227B Witness - Bribe/Intimidate/	10
	ATTEMPTS
750.1227C Witness - Intimidate/Threaten	
	15 ATTEMPTS

Total		DISPOSITIONS						
76,446 19,731 16,957 24,186 14,796 776 69,971 19,067 15,354 22,287 12,574 689 6,475 664 1,603 1,899 2,222 87 6 2 2 2 2 1 1 1 1 1 1 1 1 2		Jail/						
69,971 19,067 15,354 22,287 12,574 689 6,475 664 1,603 1,899 2,222 87 6 2 2 2 2 1 1 1 1 1 1 1 2 1	То	tal	Prison ¹	Jail	Probation ²	Probation ²	Other ³	
69,971 19,067 15,354 22,287 12,574 689 6,475 664 1,603 1,899 2,222 87 6 2 2 2 2 1 1 1 1 1 1 1 2 1	76,	446	19,731	16,957	24,186	14,796	776	
6,475 664 1,603 1,899 2,222 87 6 2 2 2 1 1 1 1 1 2 1 1 1 1 1 1 1 1 1 1 1 1 1 1 1 1 1 1 1 1 1 1 1 1 1 1 1 2 2 2 2 1,811 689 289 575 253 5 260 56 59 85 60 1 1 1 1 1 8 2 4 2 2 645 454 29 93 66 3 100 33 13 28 26 2,047 1,053 199 533 261 1 154 52 30 35 37 546 119 113 237 77 48 4 12 24 8 184 51 20 51 62 35 2 7 <td></td> <td></td> <td>26%</td> <td>22%</td> <td>32%</td> <td>19%</td> <td>1%</td>			26%	22%	32%	19%	1%	
6 2 2 1 1 1 1 1 1 1 1 1 1 1 1 1 1 1 1 1	69,	971	19,067	15,354	22,287	12,574	689	
1 1 1 1 2 1 1 1 1 1 1 1 3 1 1 1 1 1 1 1 1 1 1 1 1 1 1 1 31 11 3 10 7 2 2 2 2 1,811 689 289 575 253 5 260 56 59 85 60 5 1 1 2 4 2 645 454 29 93 66 3 100 33 13 28 26 2,047 1,053 199 533 261 1 154 52 30 35 37 1 4 119 113 237 77 2 4 12 24 8 4 184 51 20 51 62 35 </td <td>6,</td> <td>475</td> <td>664</td> <td>1,603</td> <td>1,899</td> <td>2,222</td> <td>87</td>	6,	475	664	1,603	1,899	2,222	87	
1 1 1 1 2 1 1 1 1 1 1 1 3 1 1 1 1 1 1 1 1 1 1 1 1 1 1 1 31 11 3 10 7 2 2 2 2 1,811 689 289 575 253 5 260 56 59 85 60 5 1 1 2 4 2 645 454 29 93 66 3 100 33 13 28 26 2,047 1,053 199 533 261 1 154 52 30 35 37 1 4 119 113 237 77 2 4 12 24 8 4 184 51 20 51 62 35 </td <td></td> <td></td> <td></td> <td></td> <td></td> <td></td> <td></td>								
2 1 1 1 1 1 1 1 3 1 1 1 1 1 1 1 1 1 1 1 1 1 1 1 1 1 1 1 1 1 1 1 1 1 1 1 1 1 2 2 1,811 689 289 575 253 5 260 56 59 85 60 60 1 1 2 4 2 645 454 29 93 66 3 100 33 13 28 26 2,047 1,053 199 533 261 1 154 52 30 35 37 546 119 113 237 77 48 4 12 24 8 184 51 20 51 62 </td <td></td> <td>6</td> <td>2</td> <td></td> <td>2</td> <td>2</td> <td></td>		6	2		2	2		
1 1 1 1 3 1 1 1 1 1 1 1 1 1 1 1 1 1 1 1 1 1 1 1 31 11 3 10 7 2 2 289 575 253 5 260 56 59 85 60 60 1 1 1 2 4 2 260 56 59 85 60 5 1 1 1 2 4 2 645 454 29 93 66 3 100 33 13 28 26 2,047 1,053 199 533 261 1 154 52 30 35 37 7 48 4 12 24 8 184 51 20 51 62 2 35 2		1			1			
3 1 1 1 1 1 1 1 1 1 1 1 1 1 1 1 1 1 1 1 1 1 1 1 1 31 11 3 10 7 2 1,811 689 289 575 253 5 260 56 59 85 60 60 1 1 2 4 2 2 645 454 29 93 66 3 100 33 13 28 26 3 2,047 1,053 199 533 261 1 154 52 30 35 37 546 119 113 237 77 48 4 12 24 8 184 51 20 51 62 35 2 7 5 21 2 2 2 1<		2	1	1				
3 1 1 1 1 1 1 1 1 1 1 1 1 1 1 1 1 1 1 1 1 1 1 1 1 31 11 3 10 7 2 1,811 689 289 575 253 5 260 56 59 85 60 60 1 1 2 4 2 2 645 454 29 93 66 3 100 33 13 28 26 3 2,047 1,053 199 533 261 1 154 52 30 35 37 546 119 113 237 77 48 4 12 24 8 184 51 20 51 62 35 2 7 5 21 2 2 2 1<								
1 1 1 1 1 1 1 1 1 1 1 1 1 1 1 31 11 3 10 7 2 2 2 2 1,811 689 289 575 253 5 260 56 59 85 60 5 1 1 8 2 4 2 645 454 29 93 66 3 100 33 13 28 26 3 2,047 1,053 199 533 261 1 154 52 30 35 37 37 546 119 113 237 77 48 4 12 24 8 184 51 20 51 62 23 25 21 2 9 2 1 6 4 1 6 4 1 6 1		1				1		
1 1 1 1 1 1 1 1 1 1 1 1 1 1 1 31 11 3 10 7 2 2 2 2 1,811 689 289 575 253 5 260 56 59 85 60 5 1 1 8 2 4 2 645 454 29 93 66 3 100 33 13 28 26 3 2,047 1,053 199 533 261 1 154 52 30 35 37 37 546 119 113 237 77 48 4 12 24 8 184 51 20 51 62 23 25 21 2 9 2 1 6 4 1 6 4 1 6 1								
1 2 3 3 3 3 10 3		3		1	1		1	
1 1 1 1 1 1 1 1 1 31 11 3 10 7 2 2 2 2 1,811 689 289 575 253 5 260 56 59 85 60 60 1 1 1 8 2 4 2 645 454 29 93 66 3 100 33 13 28 26 2,047 1,053 199 533 261 1 154 52 30 35 37 37 546 119 113 237 77 48 4 12 24 8 184 51 20 51 62 2 2 2 9 2 1 6 4 1 4 4 4 4 4 4 4 4 4 4 4 4 4 4 4		1				1		
1 1 1 1 1 1 1 1 1 31 11 3 10 7 2 2 2 2 1,811 689 289 575 253 5 260 56 59 85 60 60 1 1 1 8 2 4 2 645 454 29 93 66 3 100 33 13 28 26 2,047 1,053 199 533 261 1 154 52 30 35 37 37 546 119 113 237 77 48 4 12 24 8 184 51 20 51 62 2 2 2 9 2 1 6 4 1 4 4 4 4 4 4 4 4 4 4 4 4 4 4 4								
1 1 1 1 1 1 31 11 3 10 7 2 2 2 2 1,811 689 289 575 253 5 260 56 59 85 60 60 1 1 2 4 2 645 454 29 93 66 3 100 33 13 28 26 2,047 1,053 199 533 261 1 154 52 30 35 37 7 48 4 12 24 8 184 51 20 51 62 35 2 7 5 21 2 2 1 6 116 1 53 18 40 4 4 4 1 2 3 7 1 3 3 3 2 15 1 9 2 </td <td></td> <td>1</td> <td></td> <td></td> <td></td> <td>1</td> <td></td>		1				1		
1 1 1 31 11 3 10 7 2 2 2 2 1,811 689 289 575 253 5 260 56 59 85 60 5 1 1 1 2 4 2 645 454 29 93 66 3 100 33 13 28 26 2,047 1,053 199 533 261 1 154 52 30 35 37 546 119 113 237 77 48 4 12 24 8 184 51 20 51 62 35 2 7 5 21 2 2 1 6 116 1 53 18 40 4 5 4 1 1 1 168 59 23 48 36 2 7		1		1				
1 1 1 31 11 3 10 7 2 2 2 2 1,811 689 289 575 253 5 260 56 59 85 60 5 1 1 1 2 4 2 645 454 29 93 66 3 100 33 13 28 26 2,047 1,053 199 533 261 1 154 52 30 35 37 546 119 113 237 77 48 4 12 24 8 184 51 20 51 62 35 2 7 5 21 2 2 1 6 116 1 53 18 40 4 5 4 1 1 1 168 59 23 48 36 2 7								
31 11 3 10 7 2 2 2 1,811 689 289 575 253 5 260 56 59 85 60 1 1 4 2 4 2 645 454 29 93 66 3 100 33 13 28 26 2,047 1,053 199 533 261 1 154 52 30 35 37 546 119 113 237 77 48 4 12 24 8 184 51 20 51 62 35 2 7 5 21 2 2 2 2 9 2 1 6 116 1 53 18 40 4 5 4 1 1 1 168 59 23 48 36 2 15 1 9 2 3 7 1 3 3 3 2 1 1 1 1 1 1		1		1				
31 11 3 10 7 2 2 2 1,811 689 289 575 253 5 260 56 59 85 60 1 1 4 2 4 2 645 454 29 93 66 3 100 33 13 28 26 2,047 1,053 199 533 261 1 154 52 30 35 37 546 119 113 237 77 48 4 12 24 8 184 51 20 51 62 35 2 7 5 21 2 2 2 2 9 2 1 6 116 1 53 18 40 4 5 4 1 1 1 168 59 23 48 36 2 15 1 9 2 3 7 1 3 3 3 2 1 1 1 1 1 1								
2 2 1,811 689 289 575 253 5 260 56 59 85 60 1 1 1 8 2 4 2 645 454 29 93 66 3 100 33 13 28 26 2,047 1,053 199 533 261 1 154 52 30 35 37 546 119 113 237 77 48 4 12 24 8 184 51 20 51 62 35 2 7 5 21 2 2 2 1 6 116 1 53 18 40 4 5 4 1 6 15 1 9 2 3 7 1 3 3 3 2 1 1 1 1 1 1 1 1 1 1 1 1 1 1 1 1 1 1 1 1 1 1<		1			1			
2 2 1,811 689 289 575 253 5 260 56 59 85 60 1 1 1 8 2 4 2 645 454 29 93 66 3 100 33 13 28 26 2,047 1,053 199 533 261 1 154 52 30 35 37 546 119 113 237 77 48 4 12 24 8 184 51 20 51 62 35 2 7 5 21 2 2 2 1 6 116 1 53 18 40 4 5 4 1 6 15 1 9 2 3 7 1 3 3 3 2 1 1 1 1 1 1 1 1 1 1 1 1 1 1 1 1 1 1 1 1 1 1<								
1,811 689 289 575 253 5 260 56 59 85 60 5 1 1 1 1 1 8 2 4 2 645 454 29 93 66 3 100 33 13 28 26 2,047 1,053 199 533 261 1 154 52 30 35 37 546 119 113 237 77 48 4 12 24 8 184 51 20 51 62 35 2 7 5 21 2 2 1 6 116 1 53 18 40 4 5 4 1 6 168 59 23 48 36 2 15 1 9 2 3 7 1 3 3 3 2 1 1 1 1 1 1 1 1 1 1 3 5 2 15 8		31	11	3	10	7		
260 56 59 85 60 1 1 1 2 4 2 645 454 29 93 66 3 100 33 13 28 26 2,047 1,053 199 533 261 1 154 52 30 35 37 546 119 113 237 77 48 4 12 24 8 184 51 20 51 62 35 2 7 5 21 2 2 2 1 6 116 1 53 18 40 4 5 4 1 1 6 168 59 23 48 36 2 15 1 9 2 3 7 1 3 3 3 2 13 1 8 2 15 8 1 6 4 1 22 13 1 8 2 15 8 1 6 4 4 1 1 2 2 </td <td></td> <td>2</td> <td></td> <td></td> <td></td> <td></td> <td></td>		2						
1 1 1 2 4 2 645 454 29 93 66 3 100 33 13 28 26 2,047 1,053 199 533 261 1 154 52 30 35 37 546 119 113 237 77 48 4 12 24 8 184 51 20 51 62 35 2 7 5 21 2 2 2 2 9 2 1 6 116 1 53 18 40 4 5 4 1 1 168 59 23 48 36 2 15 1 9 2 3 7 1 3 3 3 2 1 1 1 1 1 1 1 1 1 1 1	1,	811	689	289	575	253	5	
8 2 4 2 645 454 29 93 66 3 100 33 13 28 26 2,047 1,053 199 533 261 1 154 52 30 35 37 546 119 113 237 77 48 4 12 24 8 184 51 20 51 62 35 2 7 5 21 2 2 1 6 116 1 53 18 40 4 5 4 1 1 4 1 168 59 23 48 36 2 2 15 1 9 2 3 3 3 2 15 1 9 2 3 3 3 2 1 1 1 1 1 1 1 1 1 1 1 1 1 1		260	56	59	85	60		
645 454 29 93 66 3 100 33 13 28 26 3 2,047 1,053 199 533 261 1 154 52 30 35 37 546 119 113 237 77 48 4 12 24 8 184 51 20 51 62 35 2 7 5 21 2 2 1 6 116 1 53 18 40 4 5 4 1 1 6 15 1 9 2 3 3 7 1 3 3 3 2 15 1 9 2 3 3 7 1 3 3 5 2 15 8 1 6 4 1 1 2 15 8 1 6 4 1 2		1	1					
100 33 13 28 26 2,047 1,053 199 533 261 1 154 52 30 35 37 546 119 113 237 77 48 4 12 24 8 184 51 20 51 62 35 2 7 5 21 2 2 1 6 116 1 53 18 40 4 5 4 1 1 1 168 59 23 48 36 2 15 1 9 2 3 7 1 3 3 3 2 1 1 1 1 1 1 1 22 13 1 8 10 3 5 2 15 8 1 6 4 1 1 2 2 2 2		8		2	4	2		
2,047 1,053 199 533 261 1 154 52 30 35 37 546 119 113 237 77 48 4 12 24 8 184 51 20 51 62 35 2 7 5 21 2 2 2 9 2 1 6 116 1 53 18 40 4 5 4 1 6 168 59 23 48 36 2 15 1 9 2 3 7 1 3 3 3 2 1 1 1 22 13 1 8 1 10 3 5 2 15 8 1 6 4 1 1 2 2 2 2		645	454	29	93	66	3	
154 52 30 35 37 546 119 113 237 77 48 4 12 24 8 184 51 20 51 62 35 2 7 5 21 2 2 2 2 9 2 1 6 116 1 53 18 40 4 5 4 1 1 4 1 168 59 23 48 36 2 15 1 9 2 3 7 1 3 3 3 2 1 1 1 1 1 1 1 22 13 1 8 10 3 5 2 15 8 1 6 4 1 1 2 2 2 <td></td> <td>100</td> <td>33</td> <td>13</td> <td>28</td> <td>26</td> <td></td>		100	33	13	28	26		
546 119 113 237 77 48 4 12 24 8 184 51 20 51 62 35 2 7 5 21 2 2 2 2 9 2 1 6 116 1 53 18 40 4 5 4 1 1 4 1 168 59 23 48 36 2 2 7 1 3 3 3 3 2 3 3 3 2 1	2,	047	1,053	199	533	261	1	
48 4 12 24 8 184 51 20 51 62 35 2 7 5 21 2 2 2 9 2 1 6 116 1 53 18 40 4 5 4 1 1 168 59 23 48 36 2 15 1 9 2 3 7 1 3 3 3 2 1 1 1 1 1 1 1 22 13 1 8 10 3 5 2 15 8 1 6 4 1 1 2 2 2 2		154	52	30	35	37		
184 51 20 51 62 35 2 7 5 21 2 2 2 9 2 1 6 116 1 53 18 40 4 5 4 1 1 168 59 23 48 36 2 15 1 9 2 3 7 1 3 3 3 2 1 1 1 1 1 1 1 22 13 1 8 10 3 5 2 15 8 1 6 4 1 1 2 2 2 2		546	119	113	237	77		
35 2 7 5 21 2 2 1 6 116 1 53 18 40 4 5 4 1 1 168 59 23 48 36 2 15 1 9 2 3 7 1 3 3 3 2 1 1 1 1 1 1 1 22 13 1 8 10 3 5 2 15 8 1 6 4 1 1 2 2 2 2		48	4	12	24	8		
2 2 9 2 116 1 5 4 168 59 15 1 9 2 3 3 7 1 3 3 2 1 1 1 22 13 15 8 10 3 3 5 2 2 15 8 4 1 1 2 2 2		184	51	20	51	62		
9 2 1 6 116 1 53 18 40 4 5 4 1 168 59 23 48 36 2 15 1 9 2 3 7 1 3 3 3 2 1 1 1 1 1 1 1 1 22 13 1 8 10 3 5 2 15 8 1 6 4 1 1 2 2 2 2		35	2	7	5	21		
116 1 53 18 40 4 5 4 1 168 59 23 48 36 2 15 1 9 2 3 7 1 3 3 3 2 1 1 1 1 1 1 1 22 13 1 8 10 3 5 2 15 8 1 6 4 1 1 2 2 2 2		2				2		
116 1 53 18 40 4 5 4 1 168 59 23 48 36 2 15 1 9 2 3 7 1 3 3 3 2 1 1 1 1 1 1 1 22 13 1 8 10 3 5 2 15 8 1 6 4 1 1 2 2 2 2								
5 4 1 168 59 23 48 36 2 15 1 9 2 3 7 1 3 3 2 1 1 1 1 1 22 13 1 8 10 3 5 2 15 8 1 6 4 1 1 2 2 2 2		9		2	1	6		
5 4 1 168 59 23 48 36 2 15 1 9 2 3 7 1 3 3 2 1 1 1 1 1 22 13 1 8 10 3 5 2 15 8 1 6 4 1 1 2 2 2 2								
168 59 23 48 36 2 15 1 9 2 3 7 1 3 3 2 1 1 1 1 1 22 13 1 8 10 3 5 2 15 8 1 6 4 1 1 2 2 2 2		116	1	53	18	40	4	
15 1 9 2 3 7 1 3 3 2 1 1 1 1 1 22 13 1 8 10 3 5 2 15 8 1 6 4 1 1 2 2 2 2		5		4		1		
7 1 3 3 3 2 1 1 1 1 1 1 2 2 2 2 2 3 3 3 3 3 3 3 3 3 3 3 3		168	59	23	48	36	2	
2 1 1 1 1 1 22 13 1 8 10 3 5 2 15 8 1 6 4 1 1 2 2 2 2		15		9	2			
1 1 1 8 1 8 10 3 5 2 15 8 1 6 4 1 1 2 2 2 2		7	1	3		3		
22 13 1 8 1 8 10 3 5 2 15 8 1 6 4 1 1 2 2 2 2		2		1	1			
10 3 5 2 15 8 1 6 4 1 1 2 2 2 2		1			1			
10 3 5 2 15 8 1 6 4 1 1 2 2 2 2								
15 8 1 6 4 1 1 2 2 2		22	13	1	8			
4 1 1 2 2 2 2 2 2 2 2 2 2 2 2 2 2 2 2 2		10		3	5	2		
2 2		15	8	1				
		4	1	1	2			
1 1		2	2					
		1			1			

2013 Criminal Court Dispositions by Offense and Type of Disposition — All Offenses

Page 12 of 33

		GR	AND TOTAL
			%
		\ <u></u>	IOLATIONS
		·	ATTEMPTS
	Compiled Laws	Offense N	lax. Penalty
	750.1228	Witness - Retaliate Against	10
ŀ			ATTEMPTS
	750.13	Entice Female Under 16 for	10
		Immoral Purposes	ATTEMPTS
	750.131	Check - Non-Sufficient Funds	2
			ATTEMPTS
	750.1313A1	Check - Non-Sufficient Funds,	MISD
		Less than \$100	ATTEMPTS
	750.1313B1	Check - Non-Sufficient Funds.	1
	750.151501		•
	750 121252	\$100 - <\$500	ATTEMPTS
	750.1313B2	Check - Non-Sufficient Funds,	2
		\$100 - <\$500 - 3rd+ Offense	ATTEMPTS
	750.1313C	Check - Non-Sufficient Funds,	2
		\$500 or more	ATTEMPTS
	750.131A	Check - No Account or	2
		Non-Sufficient Funds	ATTEMPTS
	750.131A1	Check - No Account	2
	7001101711	oneon ne necesam	ATTEMPTS
	750.131A2	Check - Non-Sufficient Funds,	2
	750.131A2		
ŀ		Three w/in 10 days	ATTEMPTS
	750.135A2A	Child Abuse - Leaving Child	MISD
		Unattended in Vehicle	ATTEMPTS
	750.136B2	Child Abuse - 1st Degree	15
			ATTEMPTS
	750.136B3	Child Abuse - 2nd Degree	4
		, and the second	ATTEMPTS
	750.136B4	Child Abuse - 3rd Degree	2
	700.10051	orma ribase ora bogree	_
	7FO 12/DF	Child Abuse 4th Dogge	ATTEMPTS
	750.136B5	Child Abuse - 4th Degree	1
			ATTEMPTS
	750.136C	Children - Transfer or Acquire Custody	10
		for Consideration	ATTEMPTS
	750.136D1D	Child Abuse - 3rd Degree, Committed	2
		in the Presence of Another Child	ATTEMPTS
	750.138	Custody - Interfere w/ Legal Custody	MISD
		of Juvenile	ATTEMPTS
	750.142	Children - Furnish Obscenity to	MISD
	/ JU. 142	•	
١	750 445	Minors	ATTEMPTS
	750.145	Children - Contribute to Delinquency	MISD
			ATTEMPTS
	750.145A-A	Children - Accost for Immoral	4
		Purposes	ATTEMPTS
	750.145BA	Children - Accost for Immoral	10
		Purposes - 2nd+ Offense	ATTEMPTS
	750.145C2	Child Sexually Abusive Activity	20
	, 50. 14502	orma Seriality Abusive Activity	
	750 14500	Child Coverelly Abustics Astrotac	ATTEMPTS
	750.145C3	Child Sexually Abusive Activity,	7
		Promote or Distribute	ATTEMPTS
۱ı	TF. Re sure t	o check for related offense codes w	han ayamini

	DISPOSITIONS						
				Jail/			
	Total	Prison 1	Jail	Probation ²	Probation ²	Other ³	
	76,446	19,731	16,957	24,186	14,796	776	
		26%	22%	32%	19%	1%	
	69,971	19,067	15,354	22,287	12,574	689	
	6,475	664	1,603	1,899	2,222	87	
	7	2		2	3		
	2	2					
	1	1					
	1			1			
	9		5		4		
	28		8	7	12	1	
	1			1			
	1			1			
	102	11	18	48	24	1	
L	3			1	2		
L	3		1		2		
	169	18	63	65	21	2	
	28		7	3	16	2	
	51	3	16	26	6		
	2		2				
	1		1				
	43	41		2			
	1	1					
	69	27	10	28	4		
L	7	1	3	2	1		
	126	20	21	60	25		
	2		1	1			
	43		11	13	19		
	1			1			
	1			1			
1							
	1			1			
			_				
	1		1				
	34	1	18	6	8	1	
	117	46	10	50	10	1	
	15	2	1	10	2		
	_						
	1	1					
	54	54					
	4	3		1			
	27	10		15	2		

2013 Criminal Court Dispositions by Offense and Type of Disposition — All Offenses

Page 13 of 33

			GRAND TOTAL
			%
			VIOLATIONS
			ATTEMPTS
	Compiled Laws	s Offense	Max. Penalty
	750.145C4-A	Child Sexually Abusive Material,	4
	70011100171	Possess	ATTEMPTS
-	750.145D2B	Computer/Internet - Plan Crime	2
	700.110020	w/ Other, Max 1 - <2 yrs	ATTEMPTS
-	750.145D2C	Computer/Internet - Plan Crime	ATTEMPTS 4
	750.145020	w/ Other, Max 2 - <4 yrs	
1	7EO 14ED2D		ATTEMPTS
	750.145D2D	Computer/Internet - Plan Crime	10
-	750 145005	w/ Other, Max 4 - <10 yrs	ATTEMPTS
	750.145D2F	Computer/Internet - Plan Crime	20
	750 4 4514	w/ Other, Max 15+ yrs	ATTEMPTS
	750.145N1	Vulnerable Adult Abuse -	15
-		1st Degree	ATTEMPTS
	750.145N2	Vulnerable Adult Abuse -	4
		2nd Degree	ATTEMPTS
	750.145N3	Vulnerable Adult Abuse -	2
		3rd Degree	ATTEMPTS
	750.145N4	Vulnerable Adult Abuse -	1
		4th Degree	ATTEMPTS
	750.145P1	Vulnerable Adult - Caregiver	2
		Commingle Funds/Obstruct Inv.	ATTEMPTS
	750.147B	Ethnic Intimidation	2
			ATTEMPTS
	750.157A	Compounding Offenses	5
			ATTEMPTS
	750.157AB	Conspiracy - Gamble Illegally	5
		. , , , , , , , , , , , , , , , , , , ,	ATTEMPTS
	750.157B2	Homicide - Solicitation of	LIFE
		Murder	ATTEMPTS
	750.157C	Minors - Induce to Commit Felony	VAR
	. 00. 1070	ers made to commit relong	ATTEMPTS
	750.157N1	Financial Transaction Device -	ATTEMPTS
	, 50. 15 / N I	Steal/Retain w/o Consent	
	750.157N2	Financial Transaction Device -	ATTEMPTS 4
	/ 5U. 15 / NZ		
	750 1570	Possess Fraudulent One	ATTEMPTS
	750.157P	Financial Transaction Device -	4
		Possess w/ Intent to Use/Sell	ATTEMPTS
	750.157Q	Financial Transaction Device -	4
		Illegal Sale/Use	ATTEMPTS
	750.157R	Financial Transaction Device -	4
		Forge/Alter/Counterfeit	ATTEMPTS
	750.157S1A1	Financial Transaction Device -	MISD
		Use Revoked/Cancelled to Obt	ATTEMPTS
	750.157S1C	Financial Transaction Device -	2
		Obtain Goods \$500 or More	ATTEMPTS
	750.157U	Financial Transaction Device -	4
		Overcharge	ATTEMPTS
	750.157V	Financial Transaction Device -	4
		False ID	ATTEMPTS

DISPOSITIONS						
Jail/						
Total Prison ¹ Jail Probation ² Probation ²						
76,446	19,731	16,957	24,186	14,796	776	
	26%	22%	32%	19%	1%	
69,971	19,067	15,354	22,287	12,574	689	
6,475	664	1,603	1,899	2,222	87	
217	88	14	106	9		
4	1		3			
4	1	3				
2			1	1		
6	4		1	1		
1	·		1			
4	4					
·	,					
1				1		
•						
8	1		4	3		
O	'		4	3		
2			1	1		
2			'	'		
1						
1			1			
1			1			
	_		_	_		
10	3		5	2		
5		2		3		
13	5	1	4	3		
1				1		
	_					
2	2					
2	1		1			
2	1			1		
1,165	206	330	432	193	4	
52	1	17	20	13	1	
113	3	30	51	28	1	
4		1	2	1		
148	36	22	45	44	1	
29	1	11	14	3		
391	70	104	127	89	1	
48	1	17	20	9	1	
11	4	2	3	2		
1			1			
2		2				
2			1	1		
12	3	4	3	2		
2			1		1	
			-			

2013 Criminal Court Dispositions by Offense and Type of Disposition — All Offenses

Page 14 of 33

		GF	RAND TOTAL
			%
		\	/IOLATIONS
			ATTEMPTS
	Compiled Laws	Offense	/lax. Penalty
ľ	750.157W1A	Financial Trans. Device - Fraud	MISD
	,	Withdraw/Transfer, <\$200	ATTEMPTS
ŀ	750.157W1B1	Financial Trans. Device - Fraud	1
	700.1071111	Withdraw/Transfer, \$200 - <\$1K	ATTEMPTS
ŀ	750.157W1C1	Financial Trans. Device - Fraud	5
	730.137	Withdraw/Transfer, \$1K - <\$20K	ATTEMPTS
ŀ	750.158	Sodomy	15
	730.136	Sodomy	
-	750.15911	Criminal Enterprise - Conduct	ATTEMPTS 20
	730.13711	orminal Enterprise - Conduct	
-	750.15912	Criminal Enterprise - Acquire/Maintair	ATTEMPTS 20
	750.15912	Criminal Enterprise - Acquire/Maintair	
1	750.15913	Criminal Enterprise	ATTEMPTS
	750.15913	Criminal Enterprise -	20
ŀ		Racketeering Proceeds	ATTEMPTS
	750.159I4-A	Criminal Enterprise -	20
-		Conspiracy	ATTEMPTS
	750.160	Dead Bodies - Disinterment	10
-		and Mutilation	ATTEMPTS
	750.161	Desertion/Abandon/Non-Support	3
ı.			ATTEMPTS
	750.165	Child Support - Fail to Pay	4
			ATTEMPTS
	750.167	Disorderly Person	MISD
			ATTEMPTS
	750.1671A	Disorderly Person - Non-Support	MISD
			ATTEMPTS
	750.1671B	Disorderly Person - Common Prostitute	MISD
			ATTEMPTS
	750.1671C	Disorderly Person - Window Peeper	MISD
			ATTEMPTS
	750.1671DB	Disorderly Person - Illegal Occupation	
			ATTEMPTS
	750.1671E	Disorderly Person - Drunk	MISD
		-	ATTEMPTS
	750.1671F	Disorderly Person - Obscene Conduct	MISD
		-	ATTEMPTS
	750.1671J	Disorderly Person - Loitering about	MISD
		Illegal Business	ATTEMPTS
	750.1671L	Disorderly Person - Jostling	MISD
	-		ATTEMPTS
	750.170	Disturbing the Peace	MISD
			ATTEMPTS
ľ	750.174-B	Embezzlement - Agent or Trustee,	10
	, 50. 1 , 4-0	Over \$100	ATTEMPTS
	750.1742	Embezzlement - Less Than \$200	MISD
	730.1742	LINGEZZIGINGIR - LESS IIIdii \$200	
1	750.1743A	Embezzle - Agent or Trustee	ATTEMPTS 1
	750.1743A	-	•
		\$200 - <\$1K	ATTEMPTS

	DISPOSITIONS					
Jail/						
Total	Prison 1	Jail	1	Probation ²	Other ³	
76,446	19,731	16,957	24,186	14,796	776	
	26%	22%	32%	19%	1%	
69,971	19,067	15,354	22,287	12,574	689	
6,475	664	1,603	1,899	2,222	87	
1				1		
1		_		1		
4		3		1		
18	1	3	8	6		
6	·		2	4		
2	2					
38	27	1	6	2	2	
5	2	1	2			
3	2				1	
1	1					
	_		_			
3	2		1			
5	3			2		
5	3					
15	3	5	3	4		
2		2				
1,131	64	216	436	411	4	
128	3	22	57	45	1	
12		5	2	5		
			_			
5		3	1		1	
2		2				
		2				
1		1				
2		1		1		
34		21	3	8	2	
1				1		
8		4	1	3		
- 10		_		_	-	
13		5	2	5	1	
16		4	4	5	3	
10		7			3	
67		25	10	24	8	
1		1				
3		3				
		4.0	10	0.0		
65		13	18	30	4	
	type of cri	me They r		v not he ir		

2013 Criminal Court Dispositions by Offense and Type of Disposition — All Offenses

Page 15 of 33

	GR.	AND TOTAL
		%
	V	IOLATIONS
	•	ATTEMPTS
Compiled Laws	Offense M	lax. Penalty
750.1744A	Embezzle - Agent or Trustee,	5
730.1744A	_	
750 17440	\$1K - <\$20K Embezzle - Agent or Trustee,	ATTEMPTS
750.1744B	<u> </u>	5
750 47440	\$200 - <\$1K - 2nd+ Offense	ATTEMPTS
750.1744C	Embezzle - \$200 - <\$1K from	5
	Non-Profit or Charity	ATTEMPTS
750.1745A	Embezzle - Agent or Trustee,	10
	\$20K - <\$50K	ATTEMPTS
750.1745B	Embezzle - Agent or Trustee,	10
	\$1K - <\$20K - 3rd+ Offense	ATTEMPTS
750.1745C	Embezzle - \$1K - <\$20K from	10
	Non-Profit or Charity	ATTEMPTS
750.1746	Embezzle - \$50K - <\$100K	15
		ATTEMPTS
750.1747	Embezzlement - \$100K or More	15
		ATTEMPTS
750.174A	Embezzlement - From Vulnerable Adult	10
		ATTEMPTS
750.174A2	Embezzlement - From Vulnerable Adult,	
	Less than \$200	ATTEMPTS
750.174A3A	Embezzlement - From Vulnerable Adult,	1
	\$200 - <\$1K	ATTEMPTS
750.174A4A	Embezzlement - From Vulnerable Adult,	5
	\$1K - <\$20K	ATTEMPTS
750.174A5A	Embezzlement - From Vulnerable Adult,	10
	\$20K or More	ATTEMPTS
750.175	Embezzle - Public Official,	10
	Over \$50	ATTEMPTS
750.176	Embezzle - Administrator/Executor/	10
	Guardian	ATTEMPTS
750.180	Embezzle - Financial Institutions	20
, 551.155	Zinzezzie i maneiai mentanene	ATTEMPTS
750.183-A	Escape - Aiding Prisoner - Felony	7
700.100 71	Escape Maing Prisoner Pelong	ATTEMPTS
750.186A	Escape - Juvenile Facility	ATTEMPTS 4
, 50. 100A	Escape - Saverine racinty	
750 102	Eccano Dricon	ATTEMPTS
750.193	Escape - Prison	5
750 1051	Escapo Erom Misdomooner Isil	ATTEMPTS
750.1951	Escape - From Misdemeanor Jail	2
750 1050	Sentence Escapa From Follony Iail	ATTEMPTS
750.1952	Escape - From Felony Jail	4
750 1071	Sentence	ATTEMPTS
750.1971	Escape - Awaiting Trial for	2
750 4070	Misdemeanor	ATTEMPTS
750.1972	Escape - Awaiting Trial for	4
750 1071	Felony	ATTEMPTS
750.197A	Escape - Lawful Custody	1
		ATTEMPTS

	DISPOSITIONS					
	Jail/					
Total	Prison ¹	Jail		Probation ²	Other ³	
76,446	19,731	16,957	24,186	14,796	776	
	26%	22%	32%	19%	1%	
69,971	19,067	15,354	22,287	12,574	689	
6,475	664	1,603	1,899	2,222	87	
281	21	26	124	109	1	
59	5	13	24	17		
2			1	1		
3			2	1		
44	3	5	24	11	1	
3	1			2		
1				1		
16 2		2	8 1	6 1		
27	6	1	13	7		
1				1		
34	14		10	9	1	
1				1		
2		1	1			
5		1		3	1	
34	6	3	13	12		
4		1	2	1		
7	1	1	3	2		
8		1	3	4		
2		2				
6	3	1	1	1		
3			2	1		
1	1					
7 2	3 1	1	3 1			
6	5			1		
7		2	4	1		
6	2	3	1			
3		2	1			
8	7			1		
1			1			
11 2		7 1	3	1 1		

2013 Criminal Court Dispositions by Offense and Type of Disposition — All Offenses

Page 16 of 33

		GRAND TOTAL
		%
		VIOLATIONS
		ATTEMPTS
Compiled Laws	Offense	Max. Penalty
750.197C-A	Assault of Prison Employee	4
	, ,	ATTEMPTS
750.197C-B	Escape - From Jail Through	4
	Violence	ATTEMPTS
750.1993	Harboring Felons	4
		ATTEMPTS
750.199A	Bond - Abscond or Forfeit	4
700.1777	Dona Absocia di Forreit	
750 200 I1 A-A	Harmful Devices - Imitation -	ATTEMPTS 5
. 00.2003 IA-A	Unlawful Possession or Use	ATTEMPTS
750.200J1B	Harmful Devices - Imitation/	ATTEMPTS 5
, 50.200110	Irritants, Prop. Damage	ATTEMPTS
750.200L	Harmful Substance/Device - Person	411EMP15 5
750.200L		
750 2044	Falsely Exposed	ATTEMPTS
750.204A	Explosives - Send w/ Intent to	5
750 00700	Frighten	ATTEMPTS
750.2072B	Explosives - Place Near Property	20
	Cause Property Damage	ATTEMPTS
750.209-B	Explosives - Place w/ Intent to Alarn	n 5
		ATTEMPTS
750.2091B	Explosives - Place w/ Intent to	20
	Injure, Cause Prop. Damage	ATTEMPTS
750.211A2A	Explosives - Mfg/Possess Explosive/	15
	Other w/ Malicious Intent	ATTEMPTS
750.211A2A-A	Explosives - Mfg/Possess Molotov	4
	Cocktail	ATTEMPTS
750.211A2B	Explosives - Mfg/Possess Molotov	20
	Cocktail/Other w/ Prop. Damage	ATTEMPTS
750.211A2C	Explosives - Mfg/Possess Molotov	25
	Cocktail/Other w/ Physical Injury	ATTEMPTS
750.213	Extortion	20
		ATTEMPTS
750.215	False Personation of Public Officer	MISD
		ATTEMPTS
750.2153	Impersonate Peace Officer to	4
	Commit Crime	ATTEMPTS
750.216A	Law Enforcement Badges - Unlawful	
	Possession	ATTEMPTS
750.216B	Law Enforcement Emblem/Insignia/IE	
	Unlawfully Wearing/Displaying	ATTEMPTS
750.217	Obstruct Officer By Disquise	1
	guide	ATTEMPTS
750.218	False Pretenses w/ Intent to	10
750.210	Defraud	
750.218-B	False Pretenses - Over \$100	ATTEMPTS 10
/ JU. Z 10-D	Taise Freterises - Over \$100	10
750 2102	Falsa Protonosa Lasa Than \$200	ATTEMPTS
750.2183	False Pretenses - Less Than \$200	MISD
		ATTEMPTS

Total		DISPOSITIONS					
Total	-						
76,446 19,731 16,957 24,186 14,796 776 69,971 19,067 15,354 22,287 12,574 689 6,475 664 1,603 1,899 2,222 87 112 85 8 10 7 2 22 18 1 1 2 1 1 1 2 1 5 3 3 3 1 53 16 21 15 1 2 1 1 1 1 1 1 1 1 1 1 1 1 1 1 1 1 1 1 1 1 1 1 1 1 1 1 1 1 2 1 1 1 2 1 1 1 1 1 2 1 1 1<		Total	Prison ¹	.Jail		Probation ²	Other ³
69,971 19,067 15,354 22,287 12,574 689 6,475 664 1,603 1,899 2,222 87 112 85 8 10 7 2 112 85 8 10 7 2 11 1 1 2 1 1 5 3 4 1 7 3 3 1 53 16 21 15 1	ľ						
69,971 19,067 15,354 22,287 12,574 689 1112 85 8 10 7 2 122 18 1 1 2 1 1 1 2 1 5 3 4 1 7 3 3 1 53 16 21 15 1		.,					
6.475 664 1,603 1,899 2,222 87 112 85 8 10 7 2 1 1 1 2 1 1 1 1 2 1 5 3 3 1 1 53 16 21 15 1 21 5 8 8 8 2 1 1 1 1 1 1 1 1 1 1 1 1 1 1 1 1 1 2 1 1 1 1 2 1 1 1 1 1 1 1 1 1 1 1 1 1 1 1 1 1 1 1 1 1 1 1 1 1 1 1 1 1 1 1 1 1 1 1 1 1 1 1 1 1 1 1 1 1 1 1 1 1 1 1		69,971					
112 85 8 10 7 2 11 1 1 2 11 1 1 2 11 1 1 1 15 3 3 1 15 8 8 8 2 1 1 1 1 1 1 1 1 1 1 1 1 1 1 2 1 1 1 2 1 1 1 2 1 1 1 2 1 1 1 1 1 1 1 1 1 1 1 1 1 1 1 1 1 1 1 1 1 1 1 1 1 1 1 1 1 1 1 1 1 1 1 1 1 1 1 1 1 1 1 1 1 1 1 1 1 1 1 1 1 1 1							
22 18 1 1 2 1 1 1 2 5 4 1 7 3 3 1 53 16 21 15 1 21 5 8 8 2 1 1 1 1 1 1 1 1 1 1 1 1 1 1 1 1 1 1 1 1 1 1 2 1 1 1 2 1 1 1 1 2 1 1 1 1 1 1 1 1 1 1 1 1 1 1 1 1 1 1 1 1 1 1 1 1 1 1 1 1 1 1 1 1 1 1 1							
1 1 1 4 1 1 7 3 3 1		112	85	8	10	7	2
5 3 4 1 7 3 3 1 53 16 21 15 1 21 5 8 8 8 2 1 1 1 1 1 1 1 1 1 1 1 1 1 1 1 1 1 1 2 1 1 1 2 1 1 1 2 1 1 1 2 1 1 1 1 1 1 1 1 1 1 1 1 1 1 1 1 1 1 1 1 1 1 1 1 1 1 1 1 1 1 1 1 1 1 1 1 1 1 1 1 1 1 1 1		22	18	1	1	2	
7 3 3 1 53 16 21 15 1 21 5 8 8 2 1 1 1 1 1 1 1 1 1 1 1 1 1 1 1 3 3 3 3 4 1 1 2 1 1 1 2 1 1 1 3 2 2 1 1 1 1 1 1 1 1 1 1 1 1 1 1 1 1 1 1 1 1 1 1 1 1 1 1 1 1 1 1 1 1 1 1 1 1 1 1 1 1 1 1 1 1 1 1		1	1				
7 3 3 1 53 16 21 15 1 21 5 8 8 2 1 1 1 1 1 1 1 1 1 1 1 1 1 1 1 3 3 3 3 4 1 1 2 1 1 1 2 1 1 1 3 2 2 1 1 1 1 1 1 1 1 1 1 1 1 1 1 1 1 1 1 1 1 1 1 1 1 1 1 1 1 1 1 1 1 1 1 1 1 1 1 1 1 1 1 1 1 1 1							
53 16 21 15 1 2 1 1 1 1 1 1 1 1 1 1 1 1 1 1 1 1 1 1 2 1 1 1 2 1 1 1 2 1 1 1 3 2 2 1 1 1 1 1 1 1 1 1 1 1 1 1 1 1 1 1 1 1 1 1 1 1 1 1 1 1 1 1 1 3 3 3 3 3 3 3 3 3 3 3 3 3 3 3 3 3 3 3 3							
21 5 8 8 2 1 1 1 1 1 1 1 1 1 1 1 1 1 1 1 1 1 3 3 3 4 1 1 2 1 1 1 9 3 3 3 9 2 2 1 1 1 1 1 1 1 1 1 1 1 1 1 1 1 1 1 1 1 1 1 1 3 3 3 3 3 3 3 3 3	-						
2 1 1 1 1 1 1 1 1 1 1 1 1 1 1 1 1 1 3 3 3 4 1 1 2 1 1 1 2 1 1 1 3 3 2 2 1 1 1 1 1 1 1 1 1 1 1 1 1 1 1 1 1 1 1 1 1 1 1 3 3 3 3 3 3 3 3 9 1 1 8						1	
1 1 1 1 1 1 1 1 1 1 1 1 1 1 1 3 3 3 4 1 1 2 1 1 1 9 3 3 3 9 2 2 1 1 1 1 1 1 17 14 1 1 1 1 1 1 1 1 1 1 1 1 1 3 3 3 3 3 9 1 1 8 1 8 1	-	21	5	8	8		
1 1 1 1 1 1 1 1 1 1 1 1 1 1 1 3 3 3 4 1 1 2 1 1 1 9 3 3 3 9 2 2 1 1 1 1 1 1 17 14 1 1 1 1 1 1 1 1 1 1 1 1 1 3 3 3 3 3 9 1 1 8 1 8 1		2		1	1		
1 1 1 1 1 1 1 1 1 1 1 1 3 3 3 4 1 1 2 1 1 1 9 3 3 3 3 2 2 1 1 1 1 1 1 1 1 1 1 1 1 1 1 1 1 1 1 1 1 1 1 3 3 3 3 9 1 8 1 8				1	<u>'</u>		
1 1 1 1 1 1 1 1 1 1 1 1 3 3 3 4 1 1 2 1 1 1 9 3 3 3 3 2 2 1 1 1 1 1 1 1 1 1 1 1 1 1 1 1 1 1 1 1 1 1 1 3 3 3 3 9 1 8 1 8		1				1	
1 1 1 1 1 1 1 1 1 1 3 3 4 1 1 11 1 1 11 1 1 11 1 1 12 8 1 2 1 1 1 1 1 17 14 1 1 1 1 1 1 1 1 1 1 1 1 1 1 1 3 3 3 3 3 3 9 1 8				1	1	<u> </u>	
1 1 1 1 3 3 4 1 1 11 1 2 1 1 9 3 3 9 2 2 1 1 1 1 12 8 1 2 1 7 3 3 1 2 1 1 1 17 14 1 1 1 1 1 1 1 1 1 1 1 3 3 3 3 9 1 8		•					
1 1 3 3 4 1 1 1 11 1 11 1 11 1 12 8 7 3 2 1 17 14 1 1 1 1 1 1 1 1 3 3 3 3 3 3 9 1		1	1				
1 1 3 3 4 1 1 1 11 1 11 1 11 1 12 8 7 3 2 1 17 14 1 1 1 1 1 1 1 1 3 3 3 3 3 3 9 1							
3 3 4 1 1 2 1 1 1 9 3 3 9 2 2 1 1 1 1 1 1 12 8 1 2 1 7 3 3 1 2 1 1 1 1 1 1 1 1 1 1 1 3 3 3 3 3 3 9 1 8		1	1				
3 3 4 1 1 2 1 1 1 9 3 3 9 2 2 1 1 1 1 1 1 12 8 1 2 1 7 3 3 1 2 1 1 1 1 1 1 1 1 1 1 1 3 3 3 3 3 3 9 1 8							
4 1 1 2 1 1 1 9 3 3 3 2 2 1 1 1 1 12 8 1 2 1 7 3 3 1 2 1 1 1 1 1 1 1 1 1 1 1 3 3 3 9 1 8		1				1	
4 1 1 2 1 1 1 9 3 3 3 2 2 1 1 1 1 12 8 1 2 1 7 3 3 1 2 1 1 1 1 1 1 1 1 1 1 1 3 3 3 9 1 8							
1 1 1 9 3 3 3 2 2 1 1 1 1 12 8 1 2 1 7 3 3 1 2 1 1 1 17 14 1 1 1 1 1 1 1 1 1 1 1 1 1 3 3 3 3 9 1 8		3	3				
1 1 1 9 3 3 3 2 2 1 1 1 1 12 8 1 2 1 7 3 3 1 2 1 1 1 17 14 1 1 1 1 1 1 1 1 1 1 1 1 1 3 3 3 3 9 1 8	-					_	
11 1 1 9 3 2 2 1 1 1 1 1 12 8 1 2 1 7 3 3 1 2 1 1 1 1 1 1 1 2 1 1 1 1 1 1 1 3 3 3 3 3 3 9 1 8				1	1	2	
3 3 2 2 1 1 1 1 12 8 1 2 1 7 3 3 1 2 1 1 1 1 1 1 1 1 1 1 1 1 1 1 3 3 3 3 9 1 8	-			1		0	
2 2 1 1 1 1 12 8 7 3 2 1 17 14 1 1 2 1 1 1 1 1 3 3 3 3 9 1			1	ı	2	9	
1 1 1 1 1 1 1 1 1 2 1 1 1 1 1 1 1 1 1 1 3 3 3 3 9 1	-		2		3		
1 1 12 8 7 3 2 1 17 14 1 1 2 1 1 1 1 1 3 3 3 3 9 1				1			
12 8 1 2 1 7 3 1 2 1 1 17 14 1 1 1 1 1 1 1 1 1 1 1 3 3 3 9 1 8			1	<u>'</u>			
7 3 3 1 1 1 1 1 1 1 1 1 1 1 1 1 1 1 1 1		•	'				
7 3 3 1 1 1 1 1 1 1 1 1 1 1 1 1 1 1 1 1		12	8	1	2	1	
2 1 1 17 14 1 1 1 1 1 2 1 1 1 1 1 3 3 3 3 9 1 8							
1 1 1 1 1 1 1 1 1 1 1 1 1 1 1 1 1 1 1				1			
1 1 1 1 1 1 1 1 1 1 1 1 1 1 1 1 1 1 1							
2 1 1 1 1 1 1 1 1 1 1 1 1 1 1 1 1 1 1 1				1	1	1	
1 1 1 1 3 3 3 3 3 9 1 8			1				
1 1 1 3 3 3 3 9 1 8		2		1	1		
1 1 1 3 3 3 3 9 1 8							
3 3 3 9 1 8		1		1			
3 3 3 9 1 8							
3 3 9 1 8		1		1			
3 3 9 1 8		2				2	
9 1 8		వ				3	
9 1 8		3			3		
		J					
		9			1	8	
		1			1		

2013 Criminal Court Dispositions by Offense and Type of Disposition — All Offenses

Page 17 of 33

		GRAND TOTAL
		%
		VIOLATIONS
		ATTEMPTS
Compiled Lav	vs Offense	Max. Penalty
750.2183-B	False Pretenses - Less Than \$200 -	MISD
70012100 2	2nd Offense	ATTEMPTS
750.2183A	False Pretenses - \$200 - <\$1K	1
700.2100/1	14130 1101011303 4200 14111	ATTEMPTS
750.2184A	False Pretenses - \$1K - <\$20K	5
730.210470	1413C 11Ctc113C3	ATTEMPTS
750.2184B	False Pretenses - \$200 - <\$1K -	5
750.21646	2nd+ Offense	
750.2185A	False Pretenses - \$20K or More	ATTEMPTS 10
750.2165A	raise Freterises - \$20K or More	
750.2186A	Folco Protonoco (FFV) (\$100V	ATTEMPTS
750.2186A	False Pretenses - \$5K - <\$100K	15
750 04074	Folos Duston \$400 000	ATTEMPTS
750.21871A	False Pretenses - \$100,000 or More	
		ATTEMPTS
750.219A2C1		nt, 5
	\$1K - < \$20K	ATTEMPTS
750.219E	Financial Institution - Unauthorized	4
	Credit Application	ATTEMPTS
750.219F	Financial Institution - Forward	4
	Unauthorized Credit App	ATTEMPTS
750.2241-A	Weapons - Dangerous Weapon,	5
	Misc.	ATTEMPTS
750.2241-B	Weapons - Dangerous Weapon,	5
	Gas Ejecting Device	ATTEMPTS
750.224A	Weapons - Taser, Possession or Sale	e 4
	Taser	ATTEMPTS
750.224A6	Weapons - Taser, Improper Use Again	nst 2
	Another Person	ATTEMPTS
750.224B	Weapons - Firearms, Short-Barrel	5
	Shotgun/Rifle	ATTEMPTS
750.224D2	Weapons - Dangerous Weapon,	2
	Self-Defense Spray	ATTEMPTS
750.224F	Weapons - Firearms, Possession by	
	Felon	ATTEMPTS
750.226	Weapons - Dangerous Weapon,	5
	Carry w/ Unlawful Intent	ATTEMPTS
750.226A	Weapons - Switchblade, Possession	
	or Sale	ATTEMPTS
750.227	Weapons - Carry Concealed	5
		ATTEMPTS
750.227B	Weapons - Felony Firearm	10
, 33.22, 5		ATTEMPTS
750.227B-A	Weapons - Felony Firearm	2
/50.22/B-A	weapons - reiony fileann	
750.227B-B	Weapons - Felony Firearm -	ATTEMPTS 5
/ JU.ZZ/D-B	2nd Offense	5 ATTEMPTS
750 2270 0		ATTEMPTS 10
750.227B-C	Weapons - Felony Firearm -	10
	3rd Offense	ATTEMPTS

DISPOSITIONS					
			Jail/		
Total	Prison 1	Jail	Probation ²	Probation ²	Other ³
76,446	19,731	16,957	24,186	14,796	776
	26%	22%	32%	19%	1%
69,971	19,067	15,354	22,287	12,574	689
6,475	664	1,603	1,899	2,222	87
1		1			
80 3		11 2	16	52 1	1
186	48	26	59	52	1
16	2	4	6	4	
4	3	1			
37	8	1	21	7	
5	2	1	1	1	1
4			3		1
1			1		
1				1	
7		3	3	1	
2			2		
1			1		
79	8 1	18 4	39	13	1
14	1	4	5	4	
44	6	10	13	15	
12		2	2	7	1
2		1	1	2	
68	18	10	20	19	1
2		1	1		
 5		2	2	1	
2		1	1		
956	485	125	180	143	23
14	2	5	6	1	
86	49	5	21	11	
4			2	2	
26		9	8	4	5
1,439	321	244	411	451	12
767	20	128	76	539	4
1			1	_	
1,615	1,541	3	12	53	6
4			2	2	
117	114			3	
8	8				

2013 Criminal Court Dispositions by Offense and Type of Disposition — All Offenses

Page 18 of 33

		G	GRAND TOTAL
			%
			VIOLATIONS
			ATTEMPTS
	Compiled Laws	Offense	Max. Penalty
	750.227C	Weapons - Firearms, Possess	2
	730.2270	Loaded in Vehicle	
	750.227D	Weapons - Firearms, Improper	ATTEMPTS MISD
	750.227D		
-	750 000	Possession in Vehicle	ATTEMPTS
	750.230	Weapons - Firearms, Alter ID	2
ŀ		Marks	ATTEMPTS
	750.232	Weapons - PawnBroker Accepting	MISD
		Pistols	ATTEMPTS
	750.232A1	Weapons - Firearms - Purchasing w/	o MISD
		License	ATTEMPTS
	750.232A3	Weapons - Firearms, False	4
		Application	ATTEMPTS
	750.234	Weapons - Firearms, Discharge/Aim	1
		w/o Malice and Injury	ATTEMPTS
	750.234A	Weapons - Firearms, Discharge	4
		from Vehicle	ATTEMPTS
	750.234B	Weapons - Firearms, Discharge	4
		in/at Bldg.	ATTEMPTS
	750.234C	Weapons - Firearms, Discharge at	4
		Emergency/Police Vehicle	ATTEMPTS
	750.234D	Weapons - Firearms, Possess on	MISD
	70012012	Restricted Premises	ATTEMPTS
	750.234E	Weapons - Firearms - Brandishing	MISD
		in Public	ATTEMPTS
	750.235	Weapons - Firearms, Discharge/Aim	1
	700.200	w/o Malice but w/ Injury	ATTEMPTS
	750.237	Weapons - Firearms - Under the	5
	730.237	Influence Causing Serious Impairmen	-
	750.2374	Weapons - Firearms, Discharge	15
	750.2374	OUIL Cause Death	
	750 22741		ATTEMPTS 5
	750.237A1	Weapon - Free School Zones,	O
	750 22742	General Felony Violations	ATTEMPTS
	750.237A2	Weapon - Free School Zones,	MISD
	7500110	General Misdemeanor	ATTEMPTS
	750.2412	Fireman - Disobeying Order of	MISD
		Command Officer	ATTEMPTS
	750.248	Forgery	14
			ATTEMPTS
	750.248A	Financial Transaction Device -	4
		Utter & Publish	ATTEMPTS
	750.248B	Forgery of a Document Affecting	14
		Real Property	ATTEMPTS
	750.249	Utter & Publish	14
			ATTEMPTS
	750.249A	Financial Transaction Device -	4
		Forgery	ATTEMPTS
	750.250	Forge State Warrant	7
			ATTEMPTS

Total Prison 1 Jail Probation 2 Probation 2 Other 3 76,446 19,731 16,957 24,186 14,796 776 26% 22% 32% 19% 1% 69,971 19,067 15,354 22,287 12,574 689 6,475 664 1,603 1,899 2,222 87 68 4 14 31 17 2 15 2 1 11 1 17 11 6 1 1 1 1 1 1 1 1 1 1 1 1 1 1 1 1 1 1 1 1 1 1 1 1 1 1 1 1 1 1 1 1 1 1 1 1 1 1 1 1 1 1 <		DISPOSITIONS							
76,446 19,731 16,957 24,186 14,796 776 69,971 19,067 15,354 22,287 12,574 689 6,475 664 1,603 1,899 2,222 87 68 4 14 31 17 2 15 2 1 11 1 17 11 6 1 1 1 1 1 1 1 1 1 1 1 1 1 1 1 1 1 1 1 1 1 1 1 1 1 1 1 1 1 1 1 1 1 1 1 1 1 1 1 1 1 1 1 1 1 1 1 1 1 1 1 1 1 1 1 <td></td> <td></td> <td></td> <td></td> <td colspan="5">Jail/</td>					Jail/				
69,971 19,067 15,354 22,287 12,574 689 6,475 664 1,603 1,899 2,222 87 68 4 14 31 17 2 15 2 1 11 1 17 11 6 1 1 1 1 1 1 1 1 1 1 1 1 1 1 1 1 1 1 1 1 1 1 1 1 1 1 1 1 1 1 1 1 2 1 1 1 1 1 1 1 1 1 1 1 1 1 1 1 1 1 1 1 1 1 1 1 1 1 1 1 1 1 <	-								
69,971 19,067 15,354 22,287 12,574 689 6,475 664 1,603 1,899 2,222 87 68 4 14 31 17 2 15 2 1 11 1 17 11 6 1 1 1 1 1 1 1 1 1 1 1 1 1 1 1 1 1 1 1 1 1 1 1 1 1 1 1 1 1 1 1 1 1 1 1 1 1 1 1 1 1 1 1 1 1 1 1 1 1 1 1 1 1 1 1 1 1 1 1 1 1 1 <		76,446							
6,475 664 1,603 1,899 2,222 87 68 4 14 31 17 2 15 2 1 11 1 17 11 6 1 1 1 1 1 1 1 1 1 1 1 1 1 1 1 1 1 1 2 1 1 1 15 4 4 5 1 1 1 1 1 1 1 75 33 4 21 16 1 7 3 3 1 1 1 1 1 1 1 41 1 4 8 16 3 2 2 2 2 38 21 9 6 2 1 1 1 1 23 1 5 15 2 8 1 4 3 1 1 1 1 1,486 340 356 483 303 4 223 12 80		60 071							
68 4 14 31 17 2 15 2 1 11 1 17 11 6 1 1 1 1 1 1 1 5 3 1 1 1 1 1 1 1 1 1 1 1 1 1 1 1 1 1 1 2 1 1 1 1 15 4 4 5 1 1 75 33 4 21 16 1 7 3 3 1 1 1 1 1 1 1 41 1 4 8 16 3 2 2 2 2 38 21 9 6 2 1 1 1 1 23 1 5 15 2 8 1 4 3 1 <									
15 2 1 11 1 17 11 6 1 1 5 3 1 1 1 1 1 1 1 1 1 1 1 1 1 1 1 1 1 1 1 2 1 <td></td> <td>0,473</td> <td>004</td> <td>1,003</td> <td>1,077</td> <td>2,222</td> <td>07</td>		0,473	004	1,003	1,077	2,222	07		
17 1 6 1 1 3 1 1 1 1 1 1 1 1 1 1 1 1 1 1 2 1 1 1 15 4 4 5 1 1 75 33 4 21 16 1 7 3 3 1 1 1 1 1 1 1 41 14 8 16 3 2 2 2 2 38 21 9 6 2 1 1 1 2 6 2 1 3 3 1 1 1 1 1 23 1 5 15 2 8 1 1 1 1 1 1 1 1 1 1,486 340 356 483 303 4		68	4	14	31	17	2		
1 1 1 1 5 3 1 1 1 1 1 1 85 6 76 3 1 1 1 1 1 1 1 1 15 4 4 5 1 1 1 1 1 1 1 1 75 33 4 21 16 1 1 1	L	15		2	1	11	1		
5 3 1 1 1 1 1 1 85 6 76 3 1 1 1 1 1 1 1 1 15 4 4 5 1 1 75 33 4 21 16 1 7 3 3 1 1 1 1 1 1 1 41 14 8 16 3 2 2 2 2 38 21 9 6 2 1 1 1 2 6 2 1 3 3 1 1 1 1 1 232 60 26 101 45 2 8 1 4 3 1 1 1 1 1 1 1 1 233 1 5 15 2 1 3 8				11					
1 1 1 85 6 76 3 1 1 1 1 2 1 1 1 15 4 4 5 1 1 75 33 4 21 16 1 7 3 3 1 1 1 1 1 1 1 41 14 8 16 3 2 2 2 2 38 21 9 6 2 1 1 1 2 6 2 1 3 3 1 1 1 2 8 1 4 3 1 1 1 1 1 1 1,486 340 356 483 303 4 223 12 80 63 68 1 1 1 1 1 1 1 1 1 1	-					4			
1 1				3		1			
85 6 76 3 1 1 1 1 2 1 1 1 15 4 4 5 1 1 15 4 4 5 1 1 75 33 4 21 16 1 7 3 3 1 1 41 14 8 16 3 2 2 2 2 38 21 9 6 2 1 1 1 2 6 2 1 3 3 1 1 1 2 2 23 1 5 15 2 2 8 1 4 3 1 1 1 1 1 1 1 1 1 1 1 1 1 1 1 1 1 1	H	ı			ı				
1 1 1 1 1 1 1 1 1 15 4 4 5 1 1 75 33 4 21 16 1 7 3 3 1 1 1 1 1 1 1 41 14 8 16 3 2 2 2 2 38 21 9 6 2 1 1 1 2 6 2 1 3 1 1 1 2 23 1 5 15 2 8 1 4 3 1 1 1 1 1 1 1,486 340 356 483 303 4 223 12 80 63 68 8 1 1 1 1 1 1 1 1 1 1 1 1		1				1			
1 1 1 2 1 1 15 4 4 5 1 1 75 33 4 21 16 1 7 3 3 1 1 1 1 1 1 1 41 14 8 16 3 2 2 2 2 38 21 9 6 2 1 1 1 2 6 2 1 3 1 1 1 2 23 60 26 101 45 23 1 5 15 2 8 1 4 3 1 1 1 1 1,486 340 356 483 303 4 223 12 80 63 68 1 1 1 1 1 1 1 1 1 1 1 1		85		6		76	3		
2 1 1 15 4 4 5 1 1 75 33 4 21 16 1 7 3 3 1 1 1 1 1 1 1 41 14 8 16 3 2 2 2 2 38 21 9 6 2 1 1 1 2 6 2 1 3 1 1 1 1 232 60 26 101 45 23 1 5 15 2 8 1 4 3 1 1 1 1 1,486 340 356 483 303 4 223 12 80 63 68 1 1 1 1 1 1 1 1 1 1 1 1 1 1 1	L	1				1			
15 4 4 5 1 1 75 33 4 21 16 1 7 3 3 1 1 1 1 1 1 1 41 14 8 16 3 2 2 2 2 38 21 9 6 2 1 1 1 3 1 1 1 3 2 1 3 3 3 1 2 2 4 3 1 2 8 1 4 3 1 1 1 1 1 1 1 1 1 1 1 1 1 1 1 1 1 1 1 1 1 1 1 1 1 1 1 1 1 1 1 1 1 1 1		1			1				
15 4 4 5 1 1 75 33 4 21 16 1 7 3 3 1 1 1 1 1 1 1 41 14 8 16 3 2 2 2 2 38 21 9 6 2 1 1 1 3 1 1 1 3 2 1 3 3 3 1 2 2 4 3 1 2 8 1 4 3 1 1 1 1 1 1 1 1 1 1 1 1 1 1 1 1 1 1 1 1 1 1 1 1 1 1 1 1 1 1 1 1 1 1 1	-	2		1	1				
1 1 1 16 1 75 33 4 21 16 1 7 3 3 1 1 1 1 1 1 1 41 14 8 16 3 2 2 2 2 38 21 9 6 2 1 1 1 2 6 2 1 3 3 1 1 1 4 3 23 1 5 15 2 8 1 4 3 1 1 1 1 1 1 1,486 340 356 483 303 4 223 12 80 63 68 4		2		1	'				
1 1 1 16 1 75 33 4 21 16 1 7 3 3 1 1 1 1 1 1 1 41 14 8 16 3 2 2 2 2 38 21 9 6 2 1 1 1 2 6 2 1 3 3 1 1 1 4 3 23 1 5 15 2 8 1 4 3 1 1 1 1 1 1 1,486 340 356 483 303 4 223 12 80 63 68 4		15	4	4	5	1	1		
7 3 3 1 1 1 1 1 41 14 8 16 3 2 2 2 38 21 9 6 2 1 1 1 2 4 3 4 4 3 4 4 3 1 <td></td> <td></td> <td></td> <td></td> <td></td> <td></td> <td></td>									
1 1 41 14 41 14 38 21 9 6 1 1 3 1 2 1 3 1 2 1 3 1 2 1 3 2 4 3 1 1		75	33	4	21	16	1		
1 1 1 41 14 8 16 3 2 2 2 2 38 21 9 6 2 1 1 2 1 3 1 1 1 2 6 2 1 3 3 1 1 1 4 3 23 1 5 15 2 8 1 4 3 1 1 1 1 1 1 1,486 340 356 483 303 4 223 12 80 63 68 1 1 1 1 1 1 1 1 1 1 1 1 1 1 1 1 1 1 1 1 1 1 1 1 1	L			3	3	1			
41 14 8 16 3 2 2 2 38 21 9 6 2 1 1 2 1 3 6 2 1 3 3 1 1 1 4 3 23 1 5 15 2 8 1 4 3 1 1 1 1 1 1 1,486 340 356 483 303 4 223 12 80 63 68 1 1 1 1 1 1 1 1 1 1 1 1 1 1 1 1 1 1 1 1 1 1 1 1 1 1 1 1 1 1 1 1 1 1 1		1	1						
2 2 38 21 9 6 2 1 1 2 2 1 3 6 2 1 3 4 3 3 3 4 3 3 3 4 3 3 3 4 3 3 4 3 3 3 4 3 3 4 3 3 4 3 3 4 3 3 4 3 3 4 3 3 4 3 3 4 3 3 4<	-	1				1			
2 2 38 21 9 6 2 1 1 2 2 1 3 6 2 1 3 4 3 3 3 4 3 3 3 4 3 3 3 4 3 3 4 3 3 3 4 3 3 4 3 3 4 3 3 4 3 3 4 3 3 4 3 3 4 3 3 4 3 3 4<									
38 21 9 6 2 1 1 2 1 2 6 2 1 3 1 1 1 3 232 60 26 101 45 23 1 5 15 2 8 1 4 3 1 1 1 1 1 1 1,486 340 356 483 303 4 223 12 80 63 68 8		41		14	8	16	3		
38 21 9 6 2 1 1 2 1 2 6 2 1 3 1 1 1 3 232 60 26 101 45 23 1 5 15 2 8 1 4 3 1 1 1 1 1 1 1,486 340 356 483 303 4 223 12 80 63 68 8	L								
1 1 3 1 6 2 1 1 232 60 23 1 5 15 2 4 3 1 1 1 1 1 1,486 340 23 12 8 1 1 1 <tr< td=""><td></td><td>2</td><td></td><td></td><td></td><td>2</td><td></td></tr<>		2				2			
1 1 3 1 6 2 1 1 232 60 23 1 5 15 2 4 3 1 1 1 1 1 1,486 340 23 12 8 1 1 1 <tr< td=""><td></td><td>38</td><td></td><td>21</td><td>9</td><td>6</td><td>2</td></tr<>		38		21	9	6	2		
3 1 2 6 2 1 3 1 1 1 232 60 26 101 45 23 1 5 15 2 8 1 4 3 1 1 1 1 1,486 340 356 483 303 4 223 12 80 63 68 1 1 1 1 1 1 1 1 1 1 1 1 1 1 1 1 1 1 1 1 1					-		_		
6 2 1 3 1 1 1 1 3 232 60 26 101 45 23 1 5 15 2 8 1 4 3 1 1 1 1 1 1 1 1 1 1 1 1 1 1 1 1 1 1 1		1	1						
6 2 1 3 1 1 1 1 3 232 60 26 101 45 23 1 5 15 2 8 1 4 3 1 1 1 1 1 1 1 1 1 1 1 1 1 1 1 1 1 1 1	L								
1 1 1 1 45 232 60 26 101 45 23 1 5 15 2 8 1 4 3 1 1 1 1 1 1 1 1 1 1 1 1 1 1 1 1 1 1 1		3			1	2			
1 1 1 1 45 232 60 26 101 45 23 1 5 15 2 8 1 4 3 1 1 1 1 1 1 1 1 1 1 1 1 1 1 1 1 1 1 1				2	1	2			
232 60 26 101 45 23 1 5 15 2 8 1 4 3 1 1 1 1 1 1 1 1 1 1 1 1 1 1 1 1 1 1 1		6		2	'	ئ ا ا			
23 1 5 15 2 8 1 4 3 1 1 1 1,486 340 356 483 303 4 223 12 80 63 68 1 1 1 1 1 1 1 1 1 1 1 1 1 1 1 1		1		1					
23 1 5 15 2 8 1 4 3 1 1 1 1,486 340 356 483 303 4 223 12 80 63 68 1 1 1 1 1 1 1 1 1 1 1 1 1 1 1 1									
8 1 1 1 1 1 1,486 340 223 12 80 63 68		232	60	26	101	45			
1 1 1 1 1,486 340 223 12 80 63 68				5					
1 1 1,486 340 356 483 303 4 223 12 80 63 68 1 1 1 1 1 1 1 1 1 1 1 1			1		4				
1,486 340 356 483 303 4 223 12 80 63 68 1 1 1 1 1 1 1 1 1 1 1 1 1 1 1 1 1 1 1									
223 12 80 63 68 1 1 1 1 1 1 1 1 1		1				'			
223 12 80 63 68 1 1 1 1 1 1 1 1 1		1.486	340	356	483	303	4		
1 1 1 1 1 1 1 1 1 1 1 1 1 1 1 1 1 1 1									
1 1 1									
1 1		1		1					
						1			

2013 Criminal Court Dispositions by Offense and Type of Disposition — All Offenses

Page 19 of 33

			GRAND TOTAL
			%
			VIOLATIONS
			ATTEMPTS
ı.	Compiled Laws	s Offense	Max. Penalty
	750.251	Forge Bank Bills/Promissory	7
		Notes	ATTEMPTS
	750.252	Utter & Publish - Possess	7
		Counterfeit Note w/ Intent	ATTEMPTS
	750.253	Utter & Publish - Counterfeit	5
		Bills/Notes	ATTEMPTS
	750.254	Utter & Publish - Possess	5
		Counterfeit Bank/State/Bills	ATTEMPTS
	750.255	Counterfeiting - Possess Tools	10
			ATTEMPTS
	750.260	Counterfeiting - Coins/Possess	LIFE
		5 or more	ATTEMPTS
	750.261	Counterfeiting - Coins/Possess	10
		Less than 5	ATTEMPTS
	750.263(3)	Counterfeiting - Deliver/Possess -	5
		5 Year Felony	ATTEMPTS
	750.2632	Counterfeiting - Deliver/Possess w/	
		False ID Mark	ATTEMPTS
	750.2633	Counterfeiting - Deliver/Possess w/	
		False ID Mark - Felony	ATTEMPTS
	750.277D	Firearms, Transporting Unsecured	MISD
		, , ,	ATTEMPTS
	750.279	Fraud - Dispose of Exhausted	4
		Property	ATTEMPTS
	750.280	Fraud - Common Law	10
			ATTEMPTS
	750.282-B	Public Utility - Fraudulent Use,	4
		Over \$500	ATTEMPTS
	750.282B	Public Utility - Fraudulent Use,	4
	700.2025	Over \$500	ATTEMPTS
	750.285	Obtain Personal Identity Info	5
	700.200	w/o Permission	ATTEMPTS
-	750.292	Innkeeper - Defrauding	4
	700.272	minesper Benadanig	ATTEMPTS
	750.300A1B	Food Stamps - Fraud, Greater	5
	. 00.000///10	than \$250-<\$1K	ATTEMPTS
	750.300A1C	Food Stamps - Fraud Over \$1K	10
	, 50.500ATC	1 Jour Stamps - Hadd Over AIN	ATTEMPTS
	750.302-A	Gambling House - Keeping	MISD
	, 50.302-A	Carribing House - Keeping	
	750.316	Homicide	ATTEMPTS LIFE
	730.310	Homiciae	
	750 214 ^	Homisido Murder 1st Dogres	ATTEMPTS
	750.316-A	Homicide - Murder 1st Degree,	LIFE
	750 217 5	Premeditated	ATTEMPTS
	750.316-B	Homicide - Felony Murder	LIFE
	750.047.0	Hamisida Crass Marris	ATTEMPTS
	750.316-C	Homicide - Open Murder,	LIFE
		Statutory Short Form	ATTEMPTS

	DISPOSITIONS						
	Total	Prison ¹	Jail	Jail/ Probation ²	Probation ²	Other ³	
	76,446	19,731	16,957	24,186	14,796	776	
	,	26%	22%	32%	19%	1%	
	69,971	19,067	15,354	22,287	12,574	689	
	6,475	664	1,603	1,899	2,222	87	
	1		1				
	2		1	1			
	4	1	2		1		
	58	7	22	21	8		
	10			6	4		
	1 2		1	1 1			
ì		1		'			
	'	'					
	3	1	2				
	3			1	2		
	11	2	2	3	4		
	3		2		1		
	1			1			
	2		1		1		
	1				1		
	1				1		
	1		1				
	1				1		
	'				·		
	2			1	1		
	2			2			
	6			1	5		
	5			1	4		
	5		1	2	2		
	2		1	1			
	1		1				
	4		2	1	1		
	4		1	1	2		
	1		1	'			
	1		'			1	
	6		3	3			
	1				1		
	11	11					
	60	60					
	42	41	1				
	10	10					
	10	10					

2013 Criminal Court Dispositions by Offense and Type of Disposition — All Offenses

Page 20 of 33

		GRAND TOTAL
		%
		VIOLATIONS
		ATTEMPTS
Compiled Law	s Offense	Max. Penalty
750.317	Homicide - Murder 2nd Degree	LIFE
750.517	Homiciae - Maraer Zha Degree	
		ATTEMPTS
750.317A	Deliver Controlled Substance	LIFE
	Cause Death	ATTEMPTS
750.321	Homicide - Manslaughter	15
		ATTEMPTS
750.321-A	Homicide - Manslaughter,	15
	Statutory Short Form	ATTEMPTS
750.321-C	Homicide - Manslaughter,	15
, 50.521-0	Involuntary	
750 221 5		ATTEMPTS
750.321-E	Homicide - Manslaughter w/	15
	Motor Vehicle	ATTEMPTS
750.324	Homicide - Negligent Homicide	2
		ATTEMPTS
750.329	Homicide - Manslaughter, Death	15
	w/ Weapon, Aim w/o Malice	ATTEMPTS
750.335A	Indecent Exposure (Sexually	1
700.00071	Delinquent Person)	•
750.335A2B		ATTEMPTS
750.335A2B	Aggravated Indecent Exposure	2
		ATTEMPTS
750.335A2C	Indecent Exposure by Sexually	LIFE
	Delinquent Person	ATTEMPTS
750.338	Gross Indecency Between	5
	Males, Commit/Procure	ATTEMPTS
750.338A	Gross Indecency Between	5
	Females, Commit/Procure	ATTEMPTS
750.338B	Gross Indecency Between	5
730.330B	Male & Female, Commit/Procure	_
750.240		ATTEMPTS
750.349	Kidnapping	LIFE
		ATTEMPTS
750.349B	Unlawful Imprisonment	15
		ATTEMPTS
750.350	Kidnapping - Child Enticement	LIFE
		ATTEMPTS
750.350A1	Kidnapping - Custodial Interference	
		ATTEMPTS
750 252	Molest/Disturb Workers	
750.352	MOLESTADISTRID MOLKELS	MISD
750.05: 1		ATTEMPTS
750.356-A	Larceny - Over \$100	5
	(obsolete)	ATTEMPTS
750.3562A	Larceny - \$20K or More	10
		ATTEMPTS
750.3563A	Larceny - \$1K - <\$20K	5
750 3543D	Larcony \$200 -\$1V	ATTEMPTS 5
750.3563B	Larceny - \$200 - <\$1K -	
	2nd+ Offense	ATTEMPTS
750.3564A	Larceny - \$200 - < \$1K	1
		ATTEMPTS

DISPOSITIONS						
			Jail/			
Total	Prison ¹	Jail	Probation 2	Probation ²	Other ³	
76,446	19,731	16,957	24,186	14,796	776	
	26%	22%	32%	19%	1%	
69,971	19,067	15,354	22,287	12,574	689	
6,475	664	1,603	1,899	2,222	87	
213	212				1	
5	5					
10 1	9			1	1	
34 1	27		5 1	2		
24	19	1	3	1		
1	1					
5	2		1	2		
1		1				
3	1	2				
4	4					
28		13	10	4	1	
76	8	19	29	19	1	
20	16		3	1		
3		2	1	1		
				1		
1			1			
22	5		12	5		
2	22		1	1		
32	32 1		1			
91	81	1	1 5	3	1	
18	8	1	8	1	'	
4	4	1	0	<u>'</u>		
2	2					
22	2	6	7	7		
2		1		1		
1		1				
42 2	19 1	1 1	15	7		
362	90	63	133	75	1	
51	5	9	28	8	1	
14	5	2	6	1		
284	2	100	85 1	83	14	
6				3		

2013 Criminal Court Dispositions by Offense and Type of Disposition — All Offenses

Page 21 of 33

	(GRAND TOTAL
		%
		VIOLATIONS
		ATTEMPTS
Compiled Laws	Offense	Max. Penalty
750.3564B	Larceny - Less Than \$1K -	MISD
	2nd+ Offense	ATTEMPTS
750.3565	Larceny - Less Than \$200	MISD
		ATTEMPTS
750.356A	Larceny - From Motor Vehicle	10
		ATTEMPTS
750.356A1	Larceny - From Motor Vehicle	5
		ATTEMPTS
750.356A2A	Breaking & Entering - Vehicle/Semi-	MISD
	Trailer/House Trailer, <\$200	ATTEMPTS
750.356A2B1	Breaking & Entering - Vehicle/Semi-	. 1
	Trailer/House Trailer, \$200 - <\$1K	ATTEMPTS
750.356A2C1	Breaking & Entering - Vehicle/Semi-	. 5
	Trailer/House Trailer, \$1K - <\$20K	ATTEMPTS
750.356A2D1	Breaking & Entering - Vehicle/Semi-	. 10
	Trailer/House Trailer, \$20K or More	ATTEMPTS
750.356A3	Breaking & Entering - Vehicle Semi-	5
	Trailer/House Trailer, w/ Damage	ATTEMPTS
750.356B	Breaking & Entering - Coin	4
	Telephone	ATTEMPTS
750.356C	Retail Fraud - 1st Degree	5
		ATTEMPTS
750.356D	Retail Fraud - 2nd Degree	1
		ATTEMPTS
750.356D4	Retail Fraud - 3rd Degree	MISD
		ATTEMPTS
750.357	Larceny from Person	10
		ATTEMPTS
750.357B	Weapons - Firearms - Larceny	5
		ATTEMPTS
750.359	Larceny - From Vacant Building	MISD
		ATTEMPTS
750.360	Larceny in Building	4
		ATTEMPTS
750.360A2A	Theft Detection Device - Deactivate.	/ MISD
	Remove	ATTEMPTS
750.360A2B	Theft Detection Device - Deactivate.	/ 4
	Remove - 2nd Offense	ATTEMPTS
750.3622A	Larceny by Conversion,	10
	\$20K or More	ATTEMPTS
750.3623A	Larceny by Conversion,	5
	\$1K - <\$20K	ATTEMPTS
750.3623B	Larceny by Conversion,	5
	\$200 - <\$1K - 2nd+ Offense	ATTEMPTS
750.3624A	Larceny by False Personation,	MISD
	\$200 - <\$1K	ATTEMPTS
750.3625	Larceny by Conversion, Less than	MISD
	\$200	ATTEMPTS
		7.11 E IVII 13

	DISPOSITIONS					
				Jail/		
To	tal	Prison 1	Jail	Probation 2	Probation 2	Other ³
76,	446	19,731	16,957	24,186	14,796	776
		26%	22%	32%	19%	1%
69,		19,067	15,354	22,287	12,574	689
6,	475	664	1,603	1,899	2,222	87
	2		2			
	89 1	1	42 1	21	16	9
	5	1	1	2	1	
	2	1		_	1	
	730	127	190	273	139	1
	73	7	19	32	15	·
	77	1	50	20	6	
	1	·	1			
	24		10	10	4	
	27		10		, , , , , , , , , , , , , , , , , , ,	
	37	8	6	17	6	
	4			2	2	
	1		1		_	
	•		·			
	191	47	46	59	33	6
	25	2	10	6	7	
	1				1	
1,	409	479	340	405	182	3
	88	15	28	28	15	2
	190		108	45	34	3
	111		53	34	23	1
_	1		1			
	360	120	54	123	62	1
	37	9	7	11	10	
	215	69	47	63	34	2
	3		2	1		
	7		3	3	1	
2,	235	377	550	904	391	13
	473	29	151	205	83	5
	20	1	11	1	3	4
	2	1		1		
	14	8	1	3	2	
	78	17	12	25	21	3
	78 8	17	3	25 1	21	3 1
	3	3	3			ı
	ა	3				
	8		2	3	3	
	3		3			
	J		J			
			1			

2013 Criminal Court Dispositions by Offense and Type of Disposition — All Offenses

Page 22 of 33

			GRAND TOTAL
			%
			VIOLATIONS
			ATTEMPTS
	Compiled Laws	s Offense	Max. Penalty
	750.362A2A	Fail to Return Rented Property,	10
	750.302A2A	\$20K or More	
-	7500/0404	+	ATTEMPTS
	750.362A3A	Fail to Return Rented Property,	5
-		\$1K - <\$20K	ATTEMPTS
	750.362A4A	Failure to Return Rented Property	- MISD
		1 Year Misd.	ATTEMPTS
	750.362AA	Fail to Return Rented Property,	2
		Over \$100 (Obsolete)	ATTEMPTS
	750.3633A	Larceny by False Personation,	5
		\$1K - <\$20K	ATTEMPTS
	750.3634A	Larceny by False Personation,	MISD
	730.303471	\$200 - <\$1K	
	750.3673A	Larceny - Trees & Shrubs,	ATTEMPTS 5
	/50.36/3A	•	_
ŀ		\$1K - <\$20K	ATTEMPTS
	750.377A	Malicious Destruction Pers. Prop.	10
			ATTEMPTS
	750.377A1A1	Malicious Destruction Pers. Prop.,	10
		\$20K Or More	ATTEMPTS
	750.377A1B1	Malicious Destruction Pers. Prop.,	5
		\$1K - <\$20K	ATTEMPTS
	750.377A1B2	Malicious Destruction Pers. Prop.,	5
		\$200 - <\$1K - 2nd+ Offense	ATTEMPTS
	750.377A1C1	Malicious Destruction Pers. Prop.,	1
	730.3777(101	\$200 - <\$1K	-
-	750.377A1D		ATTEMPTS MISD
	750.377ATD	Malicious Destruction Pers. Prop.,	
-	750 07744	Under \$200	ATTEMPTS
	750.377AA	Malicious Destruction Pers. Prop.	4
			ATTEMPTS
	750.377B	Malicious Destruction Fire/	4
		Police Property	ATTEMPTS
	750.379	Malicious Destruction of Prop.,	4
		Bridges/Railroads/Locks	ATTEMPTS
	750.3802A	Malicious Destruction of Bldg.,	10
		\$20K or More	ATTEMPTS
	750.3803A	Malicious Destruction of Bldg.,	5
	. 55.55557	\$1K - <\$20K	ATTEMPTS
-	750 20020		
	750.3803B	Malicious Destruction of Bldg.,	5
-		\$200 - <\$1K - 2nd+ Offense	ATTEMPTS
	750.3804A	Malicious Destruction of Bldg.,	1
		\$200 - <\$1K	ATTEMPTS
	750.3804B	Malicious Destruction of Bldg.,	MISD
		<\$200 - 2nd Offense	ATTEMPTS
	750.3805	Malicious Destruction of Bldg.,	MISD
		<\$200	ATTEMPTS
	750.380A	Malicious Destruction of Bldg.,	4
		Over \$100 (Obsolete)	ATTEMPTS
	750.381	Malicious Destruction of Bldg.,	MISD
	. 55.551	Gates/Fences	
		Gates/Tellees	ATTEMPTS

DISPOSITIONS					
			Jail/		
Total	Prison ¹	Jail	Probation ²		Other ³
76,446	19,731	16,957	24,186	14,796	776
(0.074	26%	22%	32%	19%	1%
69,971	19,067	15,354	22,287	12,574	689
6,475	664	1,603	1,899	2,222	87
2	1			1	
_				· I	
21	4	1	6	10	
5		1	1	2	1
10		1	2	5	2
1				1	
1			_	1	
3	1		2		
2				2	
2					
1			1		
2		2			
6	1	1	4		
216	42	32	93	49	
34	5	6	13	10	
1	1				
100					
129	1	51	35	40	2
75	1	31	1 22	2	1
75	'	1		20	'
1		1			
·		·			
181	50	44	59	27	1
48	7	13	18	10	
2				2	
10	2	1	5	2	
3				3	
101	25	9	37	29	1
6			1	5	
2			1	1	
		0.1		0.4	
69	3	26	8	31	1
2			3 1	1	
2			'	'	
35	1	18	8	8	
1	'	1			
1		· ·		1	
•					
2			1	1	
particular type of crime. They may or may not be in					

2013 Criminal Court Dispositions by Offense and Type of Disposition — All Offenses

Page 23 of 33

			GRAND TOTAL
			%
			VIOLATIONS
			ATTEMPTS
	Compiled Laws		Max. Penalty
	750.3821A	Malicious Destruction of Property -	MISD
		Trees, Shrubs, Crops, Grass, Soil	ATTEMPTS
	750.3821B1	Mal. Destr. Trees/Shrubs/etc.	1
		\$200 - < \$1K	ATTEMPTS
	750.3821C1	Mal. Destr. Trees/Shrubs/etc.	5
	730.302101		
	750 0004	\$1K - <\$20K	ATTEMPTS
	750.383A	Malicious Destruction of Prop.,	4
		Utility Prop.	ATTEMPTS
	750.3874A	Malicious Destruction of Tombs/	MISD
		Memorials	ATTEMPTS
	750.3875A	Malicious Destruction of Tombs/	5
		Memorials, \$1K - <\$20K	ATTEMPTS
	750.390	Malicious Annoyance by Writing	MISD
	, 50.570	Manaious / inioyanice by writing	
	750 20425	There will be Object.	ATTEMPTS
	750.3942B	Throwing Objects on Track,	MISD
		Causing Prop. Damage	ATTEMPTS
	750.3942C	Throw Objects at Trains/Cars,	4
		Causing Injury	ATTEMPTS
	750.397A	Food - Place Harmful Objects In	10
			ATTEMPTS
	750.411A1A	False Report of Misdemeanor	MISD
			ATTEMPTS
	750.411A1B	False Report of Felony	4
	750.411A1B	Talse Report of Telony	•
ł	750 411424	Folio Domont/Throat of Domoh/	ATTEMPTS
	750.411A3A	False Report/Threat of Bomb/	4
		Harmful Device	ATTEMPTS
	750.411A4A	False Report of a Medical or	MISD
		Other Emergency	ATTEMPTS
	750.411H	Stalking	1
			ATTEMPTS
	750.411H2B	Stalking a Minor	5
		<u> </u>	ATTEMPTS
	750.411I	Stalking - Aggravated	5
	750.4111	Staiking - Aggravateu	
	750 444200	Challière a Africa	ATTEMPTS
	750.411I2B	Stalking a Minor - Aggravated	10
			ATTEMPTS
	750.411L	Money Laundering - 4th Degree	2
			ATTEMPTS
	750.411M	Money Laundering - 3rd Degree	5
			ATTEMPTS
	750.411S2A	Unlawful Posting Message	2
	750 411600	Unlowful Docting Massacce/	ATTEMPTS
	750.411S2B	Unlawful Posting Message w/	5
		Aggravating Circumstances	ATTEMPTS
	750.411U	Gang Membership - Assoc/Member	r 20
		Commit/Attempt Felony	ATTEMPTS
	750.413	Motor Vehicle - Unlawful Drive	5
		Away	ATTEMPTS
			2

Total	DISPOSITIONS					
76,446 19,731 16,957 24,186 14,796 776 69,971 19,067 15,354 22,287 12,574 689 6,475 664 1,603 1,899 2,222 87 1 1 1 1 2 97 1 1 2 97 1 1 2 97 1 1 2 97 1 1 2 97 1 1 2 1 1 1 2 1 1 1 2 1 1 1 2 1 1 1 1 2 1				Jail/		
69,971 19,067 15,354 22,287 12,574 689 6,475 664 1,603 1,899 2,222 87 1 1 1 1 2 9 1 1 5 2 2 1 1 1 2 38 3 10 12 13 14 3 2 9 1 1 1 1 5 3 2 1 1 1 1 1 1 1 1 1 1 1 1 1 1 1 1 1 1 1 1 1 1 1 1 1 1 1 1 1 1 1 1 1 1 1 1 1 1 1 1 1 29	Total	Prison ¹	Jail	Probation 2	Probation ²	Other ³
69,971 19,067 15,354 22,287 12,574 689 1 1,603 1,899 2,222 87 1 1 1 1 2 9 1 1 5 2 2 1 1 1 1 2 2 2 1 1 1 3 2 9 1 1 1 3 2 9 1	76,446		16,957	24,186	14,796	776
6,475 664 1,603 1,899 2,222 87 1 1 1 1 2 9 1 1 5 2 2 1 1 1 2 38 3 10 12 13 14 3 2 9 1 1 1 1 5 3 2 9 1 1 1 1 1 1 1 1 1 1 1 1 29 10 7 11 1 1 1 1 1 1 158 17 35 51 52 3 35 1 11 12 8 3 29 5 6 9 9 9 5 1 4 1 1 1 1 1 1 1 56 24 14 18 1 4 3 11 1 1 1 1 1 1 1 1 1 1 1 1 1 1 1						
1 1 1 1 2 9 1 1 5 2 2 1 1 1 1 3 3 10 12 13 13 14 3 2 9 11 1 <td< td=""><td></td><td></td><td></td><td></td><td></td><td></td></td<>						
5 1 1 1 2 9 1 1 5 2 1 1 1 1 38 3 10 12 13 14 3 2 9 1 1 1 1 5 3 2 2 1 1 1 1 1 1 1 1 1 1 1 1 29 10 7 11 1 1 1 1 1 1 158 17 35 51 52 3 35 1 11 12 8 3 29 5 6 9 9 9 5 1 4 1 18 3 4 1 1 1 1 1 56 24 14 18 1 1 1 19 4 3 11 1 1 1 <td< td=""><td>6,475</td><td>664</td><td>1,603</td><td>1,899</td><td>2,222</td><td>87</td></td<>	6,475	664	1,603	1,899	2,222	87
5 1 1 1 2 9 1 1 5 2 1 1 1 1 38 3 10 12 13 14 3 2 9 1 1 1 1 5 3 2 2 1 1 1 1 1 1 1 1 1 1 1 1 29 10 7 11 1 1 1 1 1 1 158 17 35 51 52 3 35 1 11 12 8 3 29 5 6 9 9 9 5 1 4 1 18 3 4 1 1 1 1 1 56 24 14 18 1 1 1 19 4 3 11 1 1 1 <td< td=""><td></td><td></td><td></td><td></td><td></td><td></td></td<>						
9 1 1 5 2 2 1 1 1 38 3 10 12 13 14 3 2 9 1 1 1 1 5 3 2 2 1 1 1 1 1 1 1 1 1 1 1 1 158 17 35 51 52 3 35 1 11 12 8 3 29 5 6 9 9 9 5 1 4 1 18 3 29 5 6 9 9 9 9 5 1 4 1 18 4 18 4 1	1					1
2 1 1 1 38 3 10 12 13 14 3 2 9 1 1 1 1 5 3 2 2 1 1 1 1 1 1 1 1 1 1 1 1 1 1 1 1 1 1 1 1 1 1 1 1 1 1 1 1 1 1 1 1 1 1 1 1 1 1 1 1 1 1 1 1 1 1 1 1 1 1 1 1 1 1 1 1 1 1 1 1 1 1 1 1 1 1 1 1 1 1 1 1	5		1	1	1	2
38 3 10 12 13 14 3 2 9 1 1 1 1 5 3 2 2 1 1 1 1 1 1 1 1 1 1 1 1 1 1 1 1 1 1 1 1 1 1 1 1 1 1 1 1 1 1 1 1 1 1 1 1 1 1 1 1 1 1 1 1 1 1 1 1 1 1 1 1 1 1 1 1 1 1 1 1 1 1 1 1 1 1 1 1 1 1 1 1 1 1 1 1		1			2	
14 3 2 9 1 1 1 1 5 3 2 1 1 1 1 1 1 1 1 1 1 1 1 1 1 1 1 1 1 1 1 1 1 1 1 1 158 17 35 51 52 3 35 1 11 12 8 3 29 5 6 9 9 9 5 1 4 18 3 29 5 6 9 9 9 5 1 4 18 3 1 1 1 18 3 4 1 3 3 1 180 66 24 72 18 1 1 1 1 1 1 1 1 1 1 1		0			40	
1 1 1 5 3 2 1 1 1 1 1 1 1 1 1 1 1 1 1 1 1 1 1 1 1 1 1 1 1 1 1 1 1 1 1 1 29 5 6 9 9 5 1 4 1 1 1 1 56 24 14 18 4 1 3 3 1 1 1 1 1 1 1 1 1 1 1 1 1 1 1 1 1 1 1 1 1 1 1 1 1 1 1 1 1 1 1 1 1 1 1 <td></td> <td>3</td> <td></td> <td></td> <td></td> <td></td>		3				
5 3 2 1 1 1				2	9	
1 1 1 1 1 1 1 1 1 1 1 1 1 1 1 29 10 7 11 1 158 17 35 51 52 3 35 1 11 12 8 3 29 5 6 9 9 9 5 1 4 18 3 4 1 3 3 1 56 24 14 18 3 4 1 3 3 1 180 66 24 72 18 1 1 1 1 1 1 1 1 1 1 1 1 1 1 1 1 1 1 1 1 1 1 1 1 1 1 1 1 1 1 1 1	'		1			
1 1 1 1 1 1 1 1 1 1 1 1 1 1 1 29 10 7 11 1 158 17 35 51 52 3 35 1 11 12 8 3 29 5 6 9 9 9 5 1 4 18 3 4 1 1 3 3 8 4 3 1 1 180 66 24 72 18 19 4 3 11 1 1 1 1 1 1 1 1 1 1 1 1 1 1 1 1 1 1 1 1 1 1 1 1 1 1 1 1 1 1 1 1	5		3	2		
1 1 1 29 10 7 11 1 158 17 35 51 52 3 35 1 11 12 8 3 29 5 6 9 9 5 1 4 18 3 1 1 1 18 3 1 56 24 14 18 3 1 180 66 24 72 18 1 1 19 4 3 11 1 1 1 1	1		1			
1 1	1		1			
29 10 7 11 1 158 17 35 51 52 3 35 1 11 12 8 3 29 5 6 9 9 5 1 4 18 4 1 3 1 56 24 14 18 4 1 3 1 180 66 24 72 18 19 4 3 11 1 1 1 1 1 1 1 1 1 9 8 1 1 1 1 3 3 660 219 147 207 84 3	1			1		
158 17 35 51 52 3 35 1 11 12 8 3 29 5 6 9 9 5 1 4 1 1 1 1 18 4 1 3 1 56 24 14 18 3 8 4 3 1 1 180 66 24 72 18 1 19 4 3 11 1 1 1 1 1 1 1 1 1 1 1 1 1 3 3 3 3 660 219 147 207 84 3	1	1				
35 1 11 12 8 3 29 5 6 9 9 5 1 4 1 1 1 1 18 4 1 3 3 8 4 3 1 180 66 24 72 18 19 4 3 11 1 1 1 1 1 1 1 1 1 1 1 1 1 1 1 1 1 3 3 3 660 219 147 207 84 3	29		10	7	11	1
35 1 11 12 8 3 29 5 6 9 9 5 1 4 1 1 1 1 18 4 1 3 3 8 4 3 1 180 66 24 72 18 19 4 3 11 1 1 1 1 1 1 1 1 1 1 1 1 1 1 1 1 1 3 3 3 660 219 147 207 84 3	158	17	35	51	52	3
29 5 6 9 9 5 1 1 1 56 24 14 18 4 1 3 8 4 3 1 180 66 24 72 18 19 4 3 11 1 1 1 1 1 1 1 1 1 9 8 1 1 1 1 1 1 3 3 3 3 660 219 147 207 84 3						
5 1 4 1 1 1 56 24 14 18 4 1 3 8 4 3 1 180 66 24 72 18 19 4 3 11 1 1 1 1 1 1 1 1 1 9 8 1 1 1 1 3 3 660 219 147 207 84 3						
56 24 14 18 4 1 3 8 4 3 1 180 66 24 72 18 19 4 3 11 1 1 1 1 1 1 1 1 1 9 8 1 1 1 1 3 3 660 219 147 207 84 3		1		4		
4 1 3 8 4 3 1 180 66 24 72 18 19 4 3 11 1 1 1 1 1 1 1 1 1 9 8 1 1 1 1 1 1 3 3 3 660 219 147 207 84 3	1		1			
8 4 3 1 180 66 24 72 18 19 4 3 11 1 1 1 1 1 1 1 9 8 1 1 1 1 3 3 660 219 147 207 84 3	56		24	14	18	
180 66 24 72 18 19 4 3 11 1 1 1 1 1 1 1 9 8 1 1 1 1 3 3 660 219 147 207 84 3			1			
19 4 3 11 1 1 1 1 1 1 1 9 8 1 1 1 1 1 1 1 3 3 3 660 219 147 207 84 3	8	4		3	1	
1 1 1 1 1 1 9 8 1 1 1 1 1 1 1 1 1 1 1 1						
1 1 1 1 1 9 8 1 1 1 1 1 1 1 1 1 1 1 1 1		4	3	11		
1 1 9 8 1 1 1 1 1 1 1 1 1 1 1 1 1 1 1 1	I				'	
9 8 1 1 1 1 3 3 3 660 219 147 207 84 3	1				1	
9 8 1 1 1 1 3 3 3 660 219 147 207 84 3	1				1	
1 1 1 1 3 3 660 219 147 207 84 3				8		
3 3 3 660 219 147 207 84 3			1			
660 219 147 207 84 3	1	1				
	3	3				
	660	219	147	207	84	3

2013 Criminal Court Dispositions by Offense and Type of Disposition — All Offenses

Page 24 of 33

			GRAND TOTAL
			%
			VIOLATIONS
			ATTEMPTS
	Compiled Law	s Offense	Max. Penalty
	750.414	Motor Vehicle - Unlawful Use	2
	730.414	Wotor vernere - ornawrar ose	
1	750.414-A	Motor Vehicle - Unlawful Use	ATTEMPTS
	750.414-A	Motor Verlicle - Orliawiui Ose	MISD
	750 4444	M V	ATTEMPTS
	750.414A	Motor Vehicle - Possess Master Key	
			ATTEMPTS
	750.4152	Motor Vehicle - Conceal/Misrep.	4
		Identity to Mislead	ATTEMPTS
	750.4155	Motor Vehicle - Possess/Deliver -	4
		ID Plates or Labels	ATTEMPTS
	750.4156	Motor Vehicle - Buy/Receive Part	10
		w/ ID Removed/Altered	ATTEMPTS
	750.422-A	Perjury - Court Proceeding,	LIFE
		Capital Crime	ATTEMPTS
	750.422-B	Perjury - Court Proceeding	15
		3	ATTEMPTS
	750.423	Perjury - Other Than Court	15
	7001120	Proceeding	ATTEMPTS
	750.424-A	Perjury - Subornation, Other Than	15
	700.12171	Court Proceeding	ATTEMPTS
	750.425-B	Perjury - Incite/Procure, Court	5
	700.120 B	Proceeding	ATTEMPTS
	750.4362A	Poisoning - Food/Drink/Medicine/	15
	750.45027	Water	ATTEMPTS
	750.4362C	Poisoning - Food/Drink/Medicine/Wa	
	730.43020	Causing Physical Injury	
	750.439	Polygamy	ATTEMPTS 4
	730.439	Folygamy	
	750.448	Prostitution - Accost and Solicit	ATTEMPTS MISD
	750.446	Prostitution - Accost and Solicit	
	750 454 D	D 111 11 0 1 0 1	ATTEMPTS
	750.451-B	Prostitution - 2nd Offense	MISD
			ATTEMPTS
	750.451-D	Prostitution - 3rd+ Offense	2
			ATTEMPTS
	750.452	Prostitution - Keeping House of	5
			ATTEMPTS
	750.455	Prostitution - Pandering	20
			ATTEMPTS
	750.457	Prostitution - Accept Earnings	20
			ATTEMPTS
	750.462B1	Human Trafficking - Financially Ben	efitting 10
		Causing	ATTEMPTS
	750.462G	Human Trafficking - Recruit Minor, S	Sexually 20
		Abusive Activity	ATTEMPTS
	750.462J1A	Human Trafficking - Forced Labor	10
		-	ATTEMPTS
	750.474	Medical Marihuana - Improper	MISD
		Transportation in a Vehicle	ATTEMPTS
			ATTEIVIT TO

	DISPOSITIONS					
-			DISFOS	Jail/		
	Total	Prison 1	Jail		Probation ²	Other ³
1	76,446	19,731	16,957	24,186	14,796	776
		26%	22%	32%	19%	1%
	69,971	19,067	15,354	22,287	12,574	689
	6,475	664	1,603	1,899	2,222	87
	308	30	102	112	62	2
	22		7	8	7	
	1		1			
_	1				1	
	8		3	2	2	1
-			_	_	_	
	15	2	3	2	7	1
ŀ	2		4	- 1	1	1
	3		1	1	1	
-	2		2			
	2		2			
	4	4				
	1	-		1		
	9	6	1	1	1	
	3	2	•	1		
-	1			1		
	1				1	
	2	1	1			
	1			1		
-	1			1		
	3		2	1		
					_	
	16		4	7	5	
1	- 1		1			
	1		1			
	46	6	29	8	2	1
	40	ا	27	0		'
	3		2		1	
	5		_		'	
	3	1		2		
	Ũ			_		
	3		3			
	1			1		
	1	1				
	1	1				
	14		4	4	4	2
	1			1		

2013 Criminal Court Dispositions by Offense and Type of Disposition — All Offenses

Page 25 of 33

		GRAND TOTAL
		%
		VIOLATIONS
		ATTEMPTS
Compiled Laws	s Offense	Max. Penalty
750.478	Public Officer - Willfull Neglect of	MISD
730.470		ATTEMPTS
750.479	Duty Public Officer - Assault/Obstruct	
750.479	Fublic Officer - Assault/Obstruct	20
750 4700	Dudalia Offica a Account /Objects	ATTEMPTS
750.4792	Public Officer - Assault/Obstruct	2
		ATTEMPTS
750.4792A2	Lying to Peace Officer -	MISD
	Serious Misd Investigation	ATTEMPTS
750.4792B2	Lying to Peace Officer -	MISD
	1-4 Year Crime Investigation	ATTEMPTS
750.4792C2	Lying to Peace Officer -	2
	4 Year or More Crime Investigation	ATTEMPTS
750.4792D2	Lying to Peace Officer -	4
	Violent Crime Investigation	ATTEMPTS
750.4793	Public Officer - Assault/Obstruct	4
	Cause Injury	ATTEMPTS
750.479A2	Police Officer - Flee (Penal Code)	2
700.177712	4th Degree	ATTEMPTS
750.479A3	Police Officer - Flee (Penal Code)	5 ATTEMP15
730.477A3	3rd Degree	ATTEMPTS
750.479A4-A	Police Officer - Flee (Penal Code)	10
750.479A4-A	2nd Degree	
750.479B	Peace Officer - Disarm	ATTEMPTS 10
730.4775	reace Officer - Disariff	
750.479B1	Peace Officer - Disarm Non-Firearm	ATTEMPTS 4
750.47961	reace Officer - Disartif Nort-Firearif	
750 47000	Daniel Officer Diagram Finance	ATTEMPTS
750.479B2	Peace Officer - Disarm Firearm	10
		ATTEMPTS
750.483A2A	Interfering w/ Crime Report	MISD
		ATTEMPTS
750.483A2B	Interfere w/ Crime Report Threat	10
	to Kill/Injure	ATTEMPTS
750.483A4B	Interfere w/ Police Investigation	10
	Threat to Kill/Injure	ATTEMPTS
750.483A6A	Tamper w/ Evidence	4
		ATTEMPTS
750.483A6B	Tamper w/ Evidence - Criminal Cas	e 10
	Max >10 yr Term	ATTEMPTS
750.49	Animals, Fighting, Baiting or	4
	Shooting	ATTEMPTS
750.49-A	Animals - Fighting	4
		ATTEMPTS
750.49-B	Animals - Attend Fight	4
	The state of the s	ATTEMPTS
750.49-C	Animals - Fighting, Possess	4
730.47-0	Equipment	
750.490	Public Money - Safe Keeping	ATTEMPTS 2
730.470	i done woney - Sale keeping	
		ATTEMPTS

Total			DISPOS	ITIONS		
76,446 19,731 16,957 24,186 14,796 776 69,971 19,067 15,354 22,287 12,574 689 6,475 664 1,603 1,899 2,222 87 7 2 4 1 1 5 2 2 2 1 3 1 2 2 1 3 1 2 2 1 4 4 4 4 4 4 4 4 4 4 4 4 4 4 4 1 1 1 3 3 10 6 2 2 2 3 1 2 2 2 3 1 2 2 2 3 1 2 2 1 4 5 6 6 3 39 20 1 7				Jail/		
69,971 19,067 15,354 22,287 12,574 689 6,475 664 1,603 1,899 2,222 87 7 2 4 1 2 4 1 2 2 2 1 3 1 2 2 2 1 3 1 2 4 1 1 4 4 4 1 1 4 5 6 6 4 5 6 6 1 4 5 6 6 4 4 4 2 1 1	Total	Prison 1	Jail	Probation 2	Probation ²	Other ³
69,971 19,067 15,354 22,287 12,574 689 7 2 4 1 5 2 2 1 3 1 2 20 6 4 6 4 4 4 4 1 7 2 4 1 7 2 4 1 44 8 9 17 10 5 1 1 1 3 10 6 2 2 2 3 1 2 2 2 3 1 2 2 3 15 4 5 6 1 39 2 1 15 4 5 6 1 39 2 1 39 2 1 39 2 1	76,446					776
6,475 664 1,603 1,899 2,222 87 7 2 4 1 5 2 2 1 3 1 2 20 6 4 6 4 4 4 4 1 7 2 4 1 7 2 4 1 44 8 9 17 10 5 1 1 1 3 10 6 2 2 3 1 2 83 5 18 34 25 1 15 4 5 6 3 39 20 1 7 8 4 9 7 2 3 4 3 3 2 1 2 3 3 2 1 2 4 19 12 4 2 1 6 3 1 2 1 1 1 1 2 6 3 3 1 1 1 1 1 1 1 1 1 1						1%
7 2 4 1 5 2 2 1 3 1 2 20 6 4 6 4 4 4 4 1 7 2 4 1 44 8 9 17 10 5 1 1 1 3 10 6 2 2 2 3 1 2 2 2 3 1 2 2 1 3 5 18 34 25 1 4 5 6 3 39 4 9 7 2 3 4 9 7 8 4 9 7 2 1	69,971	19,067	15,354		12,574	689
5 2 2 1 20 6 4 6 4 4 4 4 1 7 2 4 1 44 8 9 17 10 5 1 1 3 10 6 2 2 3 1 2 2 83 5 18 34 25 1 15 4 5 6 39 6 399 299 1 2 1 196 57 37 63 399 299 2 1 2 3 4 2 1 1 4 2 1 1 1 1 1 1 1 1 1 1 1 1 <td< td=""><td>6,475</td><td>664</td><td>1,603</td><td>1,899</td><td>2,222</td><td>87</td></td<>	6,475	664	1,603	1,899	2,222	87
5 2 2 1 20 6 4 6 4 4 4 4 1 7 2 4 1 44 8 9 17 10 5 1 1 3 10 6 2 2 3 1 2 2 83 5 18 34 25 1 15 4 5 6 39 6 399 299 1 2 1 196 57 37 63 399 299 2 1 2 3 4 2 1 1 4 2 1 1 1 1 1 1 1 1 1 1 1 1 <td< td=""><td></td><td></td><td></td><td></td><td></td><td></td></td<>						
3 1 2 20 6 4 6 4 4 1 1 1 7 2 4 1 44 8 9 17 10 5 1 1 3 10 6 2 2 3 1 2 83 5 18 34 25 1 15 4 5 6 1 1 1 196 57 37 63 39 2 1 1 2 1 3 3 2 1 2 1 2 1 2 1 2 1 2 1 <td>7</td> <td></td> <td>2</td> <td>4</td> <td>1</td> <td></td>	7		2	4	1	
20 6 4 6 4 4 1 1 1 7 2 4 1 44 8 9 17 10 5 1 1 1 3 10 6 2 2 2 83 5 18 34 25 1 15 4 5 6 6 39 25 1 196 57 37 63 39 20 1 7 8 4 9 7 2 1 2 4 2 1 3 3 2 1 1 2 4 1 1 2 1 9 2 1 2 4 2 1<				2		
4 4 1 7 2 4 1 44 8 9 17 10 5 1 1 1 3 10 6 2 2 2 3 1 2 2 83 5 18 34 25 1 15 4 5 6 1 196 57 37 63 39 2 20 1 7 8 4 4 9 7 2 1 3 4 9 1 2 1		6		6		
1 1 7 2 4 1 44 8 9 17 10 5 1 1 1 3 10 6 2 2 2 3 1 2 2 83 5 18 34 25 1 15 4 5 6 1 196 57 37 63 39 20 1 7 8 4 9 7 2 1 3 2 1 2 3 2 1 2 4 1 1 2 1 1 1 1 8 7 1 1 4 1 1 2 1 1 1 1 3 1 2 1 1 1 1 1 3 1 2 1 4 1 1 2 1 1 1 1 3 1 2 1 4 1 1 2 1 1 1 1 </td <td></td> <td>Ü</td> <td>·</td> <td>I</td> <td></td> <td></td>		Ü	·	I		
44 8 9 17 10 5 1 1 1 3 10 6 2 2 3 1 2 83 5 18 34 25 1 15 4 5 6 1 196 57 37 63 39 20 1 7 8 4 9 7 2 3 3 2 1 2 3 3 2 1 2 1 2 4 19 12 4 2 1 6 3 1 2 1 1 1 1 2 1 1 1 1 3 1 2 1 1 1 1 1 3 1 2 1						
5 1 1 3 10 6 2 2 3 1 2 83 5 18 34 25 1 15 4 5 6 6 196 57 37 63 39 20 1 7 8 4 9 7 2 3 3 2 1 2 3 2 1 2 4 1 1 1 9 2 1 2 4 19 12 4 2 1 1 1 1 1 1 8 7 1 1 4 1 1 2 1 6 3 3 1 1 1 1 1 1 1 8 7 1 1 1 4 1 1 1 1 1 1 1 1 <td>7</td> <td></td> <td>2</td> <td>4</td> <td>1</td> <td></td>	7		2	4	1	
5 1 1 3 10 6 2 2 3 1 2 83 5 18 34 25 1 15 4 5 6 6 196 57 37 63 39 20 1 7 8 4 9 7 2 3 3 2 1 2 3 2 1 2 4 1 1 1 9 2 1 2 4 19 12 4 2 1 1 1 1 1 1 8 7 1 1 4 1 1 2 1 6 3 3 1 1 1 1 1 1 1 8 7 1 1 1 4 1 1 1 1 1 1 1 1 <td>44</td> <td>8</td> <td>9</td> <td>17</td> <td>10</td> <td></td>	44	8	9	17	10	
10 6 2 2 3 1 2 2 83 5 18 34 25 1 15 4 5 6 1 196 57 37 63 39 20 1 7 8 4 9 7 2 3 3 2 1 3 1 2 1 2 1 1 9 2 1 2 4 19 12 4 2 1 6 3 1 2 1 1 1 1 2 6 3 3 1 1 1 1 1 1 1 3 1 2 1 1 3 1 2 1 1 3 1 2 1 1						3
83 5 18 34 25 1 196 57 37 63 39 20 1 7 8 4 9 7 2 3 3 2 1 3 2 1 3 2 1 1 1 1 1 9 2 1 2 4 1 </td <td></td> <td>6</td> <td></td> <td></td> <td>2</td> <td></td>		6			2	
15 4 5 6 196 57 37 63 39 20 1 7 8 4 9 7 2 3 3 2 1 1 3 2 1 1 2 1 2 4 19 12 4 2 1 6 3 1 2 1 1 1 1 2 1 6 3 3 1 2 6 3 3 1 1 1 1 1 1 1 3 1 2 1 1 1 1 1 3 1 2 1	3	1			2	
15 4 5 6 196 57 37 63 39 20 1 7 8 4 9 7 2 3 3 2 1 1 3 2 1 1 2 1 2 4 19 12 4 2 1 6 3 1 2 1 1 1 1 2 1 6 3 3 1 2 6 3 3 1 1 1 1 1 1 1 3 1 2 1 1 1 1 1 3 1 2 1	0.3	5	1Ω	21	25	1
196 57 37 63 39 20 1 7 8 4 9 7 2 3 4 9 7 2 1 3 3 3 3 3 3 3 3 3 3 1 2 1 3 1 2 1		5		I		'
20 1 7 8 4 9 7 2 3 3 3 3 2 1 3 2 1 2 1 2 4 1 1 1 1 1 8 7 1 4 1 1 2 6 3 3 1 1 1 1 1 3 1 2 1 1 2 1 1 2		57				
9 7 2 3 3 1 3 2 1 3 2 1 2 1 1 9 2 1 2 4 1 1 1 8 7 1 1 4 1 1 2 6 3 3 1 1 1 1 1 3 1 2 1 1 1 2 1						
3 2 1 1 1 9 2 1 9 2 1 2 4 1 9 1 9 1 2 4 2 1 1 1 1 1 1 1 1 1 1 1 1 1 1 1 1			,			
3 2 1 1 1 9 2 1 9 2 1 2 4 1 9 1 9 1 2 4 2 1 1 1 1 1 1 1 1 1 1 1 1 1 1 1 1	3		3			
3 2 1 2 1 2 4 19 12 4 2 1 6 3 1 2 1 1 1 1 1 1 8 7 1 1 2 6 3 3 1 1 1 1 1 1 1 3 1 2 1 1 1 2 1			3			
2 1 2 4 19 12 4 2 1 6 3 1 2 1 1 1 1 1 8 7 1 1 4 1 1 2 6 3 3 1 1 1 1 1 3 1 2 1 1 1 2		2	2	I		
9 2 1 2 4 19 12 4 2 1 6 3 1 2 1 1 1 8 7 1 4 1 1 2 6 3 3 1 1 1 1 1 3 1 2 1 1 2				l l	4	
19 12 4 2 1 6 3 1 2 1 1 1 1 1 8 7 1 1 4 1 1 2 6 3 3 1 1 1 1 1 3 1 2 1 1 2 3 1 2			1	2		
6 3 1 2 1 1 1 1 1 1 1 1 1 1 1 1 1 1 1 1 1						1
1 1 1 1 8 7 4 1 1 2 6 3 1 1 1 1 3 1 2 2					2	'
8 7 1 4 1 1 2 6 3 3 1 1 1 1 1 3 1 2 1 1 1 2 1 3 1 2		3	1			
8 7 1 4 1 1 2 6 3 3 1 1 1 1 1 3 1 2 1 1 1 2 1 3 1 2	1			1		
4 1 1 2 6 3 3 1 1 1 1 3 1 2 1 1 2 3 1 2					1	
6 3 1 1 3 1 1 1 3 1 2 2			1	I		
1 1 1 1 3 1 1 1 3 1 2 2		3				
1 1 2 1 1 1 3 1 2 3 1 2 3 1 2 1 2 1 1 1 1					1	
3 1 2 1 3 1 2 3 1 2 1 3 1 2 1 1 2 1 1 1 1						
1 1 2 3 1 2						
3 1 2	3		1	2		
	1	1				
1 1	3	1		2		
_ , , , , , , , , , , , , , , , , , , ,	1				1	

2013 Criminal Court Dispositions by Offense and Type of Disposition — All Offenses

Page 26 of 33

Compiled Laws				
Compiled Laws Offense WIOLATIONS ATTEMPTS ATTEMPTS 750.492A1A Medical Records - False Info on Chart by Health Care Provider ATTEMPTS 750.492A1C Medical Records - Int. False Info on Chart by Non-Health Care Provider ATTEMPTS 750.50-A Animals - Abandon/Cruelty ATTEMPTS 750.504A Animals - Abandon/Cruelty to MISD ANIMAL ATTEMPTS 750.504B Animals - Abandon/Cruelty to ANIMAL ATTEMPTS 750.504B-A Animals - Abandon/Cruelty to ANIMAL ATTEMPTS 750.504B-A Animals - Abandon/Cruelty Death to 1 ANIMAL ATTEMPTS 750.504B-A Animals - Abandon/Cruelty Death to 1 ANIMAL ATTEMPTS 750.504C Animals - Abandon/Cruelty to 2 A - 9 Animals ATTEMPTS 750.504C Animals - Abandon/Cruelty to 4 A TTEMPTS ATTEMPTS 750.505 Common Law Offenses 5 ATTEMPTS 750.505 Common Law Offenses 5 750.505-A Obstruction of Justice 5 750.505-B Accessory After the Fact to 5 Felony ATTEMPTS 750.505-B Accessory After the Fact to 5 Felony ATTEMPTS <td< td=""><td></td><td></td><td></td><td></td></td<>				
Compiled Laws Offense WIOLATIONS ATTEMPTS ATTEMPTS 750.492A1A Medical Records - False Info on Chart by Health Care Provider ATTEMPTS 750.492A1C Medical Records - Int. False Info on Chart by Non-Health Care Provider ATTEMPTS 750.50-A Animals - Abandon/Cruelty ATTEMPTS 750.504A Animals - Abandon/Cruelty to MISD ANIMAL ATTEMPTS 750.504B Animals - Abandon/Cruelty to ANIMAL ATTEMPTS 750.504B-A Animals - Abandon/Cruelty to ANIMAL ATTEMPTS 750.504B-A Animals - Abandon/Cruelty Death to 1 ANIMAL ATTEMPTS 750.504B-A Animals - Abandon/Cruelty Death to 1 ANIMAL ATTEMPTS 750.504C Animals - Abandon/Cruelty to 2 A - 9 Animals ATTEMPTS 750.504C Animals - Abandon/Cruelty to 4 A TTEMPTS ATTEMPTS 750.505 Common Law Offenses 5 ATTEMPTS 750.505 Common Law Offenses 5 750.505-A Obstruction of Justice 5 750.505-B Accessory After the Fact to 5 Felony ATTEMPTS 750.505-B Accessory After the Fact to 5 Felony ATTEMPTS <td< td=""><td></td><td></td><td></td><td></td></td<>				
Compiled Laws Offense WIOLATIONS ATTEMPTS ATTEMPTS 750.492A1A Medical Records - False Info on Chart by Health Care Provider ATTEMPTS 750.492A1C Medical Records - Int. False Info on Chart by Non-Health Care Provider ATTEMPTS 750.50-A Animals - Abandon/Cruelty ATTEMPTS 750.504A Animals - Abandon/Cruelty to MISD ANIMAL ATTEMPTS 750.504B Animals - Abandon/Cruelty to ANIMAL ATTEMPTS 750.504B-A Animals - Abandon/Cruelty to ANIMAL ATTEMPTS 750.504B-A Animals - Abandon/Cruelty Death to 1 ANIMAL ATTEMPTS 750.504B-A Animals - Abandon/Cruelty Death to 1 ANIMAL ATTEMPTS 750.504C Animals - Abandon/Cruelty to 2 A - 9 Animals ATTEMPTS 750.504C Animals - Abandon/Cruelty to 4 A TTEMPTS ATTEMPTS 750.505 Common Law Offenses 5 ATTEMPTS 750.505 Common Law Offenses 5 750.505-A Obstruction of Justice 5 750.505-B Accessory After the Fact to 5 Felony ATTEMPTS 750.505-B Accessory After the Fact to 5 Felony ATTEMPTS <td< td=""><td></td><td></td><td></td><td></td></td<>				
VIOLATIONS ATTEMPTS			(GRAND TOTAL
Compiled Laws Offense ATTEMPTS Max. Penalty 750.492A1A Medical Records - False Info on Chart by Health Care Provider ATTEMPTS MISS Medical Records - Int. False Info on Chart by Non-Health Care Provider ATTEMPTS ATTEMPTS 750.492A1C Medical Records - Int. False Info. on Chart by Non-Health Care Provider ATTEMPTS 750.50-A Animals - Abandon/Cruelty 2 2nd Offense ATTEMPTS 750.504A Animals - Abandon/Cruelty to MISD Animals ATTEMPTS 750.504B Animals - Abandon/Cruelty to 1 1 2 or 3 Animals ATTEMPTS 750.504B-A Animals - Abandon/Cruelty Death to 1 1 Animal 750.504C Animals - Abandon/Cruelty to 4 4 On Miss - Abandon/Cruelty to 4 4 - 9 Animals ATTEMPTS 750.504D Animals - Abandon/Cruelty to 4 4 On More Animals 750.505D Common Law Offenses 5 750.505D Common Law Offenses 5 750.505-B Accessory After the Fact to 5 ATTEMPTS 750.505-B Accessory After the Fact to 5 ATTEMPTS 750.5082A Police Radio Receivers/Scanners, Possess B				%
Compiled Laws Offense ATTEMPTS Max. Penalty 750.492A1A Medical Records - False Info on Chart by Health Care Provider ATTEMPTS MISS Medical Records - Int. False Info on Chart by Non-Health Care Provider ATTEMPTS ATTEMPTS 750.492A1C Medical Records - Int. False Info. on Chart by Non-Health Care Provider ATTEMPTS 750.50-A Animals - Abandon/Cruelty 2 2nd Offense ATTEMPTS 750.504A Animals - Abandon/Cruelty to MISD Animals ATTEMPTS 750.504B Animals - Abandon/Cruelty to 1 1 2 or 3 Animals ATTEMPTS 750.504B-A Animals - Abandon/Cruelty Death to 1 1 Animal 750.504C Animals - Abandon/Cruelty to 4 4 On Miss - Abandon/Cruelty to 4 4 - 9 Animals ATTEMPTS 750.504D Animals - Abandon/Cruelty to 4 4 On More Animals 750.505D Common Law Offenses 5 750.505D Common Law Offenses 5 750.505-B Accessory After the Fact to 5 ATTEMPTS 750.505-B Accessory After the Fact to 5 ATTEMPTS 750.5082A Police Radio Receivers/Scanners, Possess B				VIOLATIONS
Compiled Laws Offense Max. Penalty 750.492A1A Medical Records - False Info on Chart by Health Care Provider ATTEMPTS 750.492A1C Medical Records - Int. False Info. on Chart by Non-Health Care Provider MISD 750.50-A Animals - Abandon/Cruelty, 2 2 2nd Offense ATTEMPTS 750.504A Animals - Abandon/Cruelty to 1 Animal ATTEMPTS 750.504B Animals - Abandon/Cruelty to 1 ATTEMPTS ATTEMPTS 750.504B-A Animals - Abandon/Cruelty Death to 1 Animal ATTEMPTS 750.504B-A Animals - Abandon/Cruelty Death to 1 Animal ATTEMPTS 750.504B-A Animals - Abandon/Cruelty to 2 4 - 9 Animals ATTEMPTS 750.504C Animals - Abandon/Cruelty to 2 4 - 9 Animals ATTEMPTS 750.505D Common Law Offenses 5 ATTEMPTS 750.505 Common Law Offenses 5 ATTEMPTS 750.505-A Obstruction of Justice 5 ATTEMPTS 750.505-B Accessory After the Fact to 5 Felony 5 ATTEMPTS 750.505-C Common Law Offenses 5 ATTEMPTS 750.508-A Police Radio Receivers/Scanners, Possess By Felon ATTEMPTS </td <td></td> <td></td> <td></td> <td>I</td>				I
750.492A1A Medical Records - False Info on Chart by Health Care Provider ATTEMPTS 750.492A1C Medical Records - Int. False Info. on Chart by Non-Health Care Provider MISD 750.50-A Animals - Abandon/Cruelty, 2nd Offense ATTEMPTS 750.50-A Animals - Abandon/Cruelty to 1 Animal MISD 750.504A Animals - Abandon/Cruelty to 2 or 3 Animals ATTEMPTS 750.504B Animals - Abandon/Cruelty to 2 or 3 Animals ATTEMPTS 750.504B-A Animals - Abandon/Cruelty Death to 1 Animal ATTEMPTS 750.504C Animals - Abandon/Cruelty to 4 - 9 Animals ATTEMPTS 750.504D Animals - Abandon/Cruelty to 10 or More Animals ATTEMPTS 750.505 Common Law Offenses 5 ATTEMPTS 750.505-A Obstruction of Justice 5 ATTEMPTS 750.505-B Accessory After the Fact to 5 Felony ATTEMPTS 750.505-B Accessory After the Fact to 5 Felony ATTEMPTS 750.505-C Common Law Offenses 5 ATTEMPTS 750.5082A Police Radio Receivers/Scanners, Possess By Felon ATTEMPTS 750.508B Railroads - Boarding Train in Motion Under 13 <td></td> <td>Compiled Laws</td> <td>S Offense</td> <td></td>		Compiled Laws	S Offense	
Chart by Health Care Provider ATTEMPTS 750.492A1C Medical Records - Int. False Info. on Chart by Non-Health Care Provider ATTEMPTS 750.50-A Animals - Abandon/Cruelty, 2nd Offense ATTEMPTS 750.504A Animals - Abandon/Cruelty to 1 Animal MISD ATTEMPTS 750.504B Animals - Abandon/Cruelty to 2 or 3 Animals ATTEMPTS 750.504B-A Animals - Abandon/Cruelty Death to 1 Animal ATTEMPTS 750.504B-A Animals - Abandon/Cruelty Death to 1 Animal ATTEMPTS 750.504C Animals - Abandon/Cruelty to 2 A - 9 Animals ATTEMPTS 750.504D Animals - Abandon/Cruelty to 10 or More Animals ATTEMPTS 750.505 Common Law Offenses 5 ATTEMPTS 750.505 Common Law Offenses 5 ATTEMPTS 750.505-A Obstruction of Justice 5 ATTEMPTS 750.505-B Accessory After the Fact to 5 Felony ATTEMPTS 750.505-C Common Law Offenses 5 ATTEMPTS 750.505-B Accessory After the Fact to 5 Felony ATTEMPTS 750.5082A Police Radio Receivers/Scanners, Possess By Felon ATTEMPTS 750.508<	ľ			
750.492A1C Medical Records - Int. False Info. on Chart by Non-Health Care Provider MISD ATTEMPTS 750.50-A Animals - Abandon/Cruelty, 2nd Offense ATTEMPTS 750.504A Animals - Abandon/Cruelty to MISD 1 Animals - Abandon/Cruelty to 2 or 3 Animals - Abandon/Cruelty to 1 nd 1 n		750.492ATA		
Chart by Non-Health Care Provider ATTEMPTS 750.50-A Animals - Abandon/Cruelty, 2nd Offense ATTEMPTS 750.504A Animals - Abandon/Cruelty to 1 Animal ATTEMPTS 750.504B Animals - Abandon/Cruelty to 2 or 3 Animals ATTEMPTS 750.504B-A Animals - Abandon/Cruelty Death to 1 Animal ATTEMPTS ATTEMPTS 750.504B-A Animals - Abandon/Cruelty to 4 ATTEMPTS ATTEMPTS 750.504C Animals - Abandon/Cruelty to 4 ATTEMPTS ATTEMPTS 750.504D Animals - Abandon/Cruelty to 10 or More Animals ATTEMPTS 750.505 Common Law Offenses 5 ATTEMPTS 750.505-A Obstruction of Justice 5 ATTEMPTS 750.505-B Accessory After the Fact to 5 Felony ATTEMPTS 750.505-C Common Law Offenses 5 ATTEMPTS 750.505-B Accessory After the Fact to 7 Felony ATTEMPTS 750.505-B Accessory After the Fact to 7 Felony ATTEMPTS 750.505-B Accessory After the Fact to 7 Felony ATTEMPTS 750.5082A Police Radio Receivers/Scanners, Possess By Felon ATTEMPTS 750.50B Ani	-	750 402410	-	
750.50-A Animals - Abandon/Cruelty, 2nd Offense 2 750.504A Animals - Abandon/Cruelty to 1 Animal MISD ATTEMPTS 750.504B Animals - Abandon/Cruelty to 2 or 3 Animals ATTEMPTS 750.504B-A Animals - Abandon/Cruelty Death to 1 Animals - Abandon/Cruelty Death to 1 Animals - Abandon/Cruelty to 2 da - 9 Animals - Abandon/Cruelty to 4 10 or More Animals ATTEMPTS 750.504D Animals - Abandon/Cruelty to 4 10 or More Animals ATTEMPTS 750.505 Common Law Offenses 5 ATTEMPTS 750.505-A Obstruction of Justice 5 ATTEMPTS 750.505-B Accessory After the Fact to 5 Felony ATTEMPTS 750.505-C Common Law Offenses 5 ATTEMPTS 750.5082A Police Radio Receivers/Scanners, Possess By Felon MISD ATTEMPTS 750.508B Animals - Kill/Torture 4 ATTEMPTS 750.50B Railroads - Boarding Train in Motion MISD ATTEMPTS 750.520B CSC - 1st Degree - Multiple LIFE Variables ATTEMPTS 750.520B1C CSC - 1st Degree - Relationship LIFE ATTEMPTS 750.520B1D CSC - 1st Degree - Relationship LIFE ATTEMPTS 750.520B1C CSC - 1st Degree - Person LIFE ATTEMPTS <td></td> <td>750.492ATC</td> <td></td> <td></td>		750.492ATC		
2nd Offense ATTEMPTS 750.504A Animals - Abandon/Cruelty to 1 AITEMPTS 750.504B Animals - Abandon/Cruelty to 2 or 3 Animals 750.504B Animals - Abandon/Cruelty to 1 AITEMPTS 750.504B-A Animals - Abandon/Cruelty Death to 1 AITEMPTS 750.504C Animals - Abandon/Cruelty to 2 A - 9 Animals - Abandon/Cruelty to 4 Do or More Animals - ADAMON ATTEMPTS 750.504D Animals - Abandon/Cruelty to 4 Do or More Animals - ADAMON ATTEMPTS 750.505 Common Law Offenses 5 ATTEMPTS 750.505-A Obstruction of Justice 5 ATTEMPTS 750.505-B Accessory After the Fact to 5 Felony ATTEMPTS 750.505-C Common Law Offenses 5 ATTEMPTS 750.505-C Common Law Offenses 5 ATTEMPTS 750.5082A Police Radio Receivers/Scanners, MISD Possess By Felon ATTEMPTS 750.508 Animals - Kill/Torture 4 ATTEMPTS 750.518 Railroads - Boarding Train in Motion MISD ATTEMPTS 750.520B CSC - 1st Degree - Multiple LIFE ATTEMPTS 750.520B1A CSC - 1st Degree - Person LIFE ATTEMPTS 750.520B1B CSC - 1st Degree - Person LIFE ATTEMPTS 750.520B1D CSC - 1st Degree - During Felony LIFE ATTEMPTS	-	750 50 4	•	
750.504A Animals - Abandon/Cruelty to 1 Animal ATTEMPTS 750.504B Animals - Abandon/Cruelty to 2 or 3 Animals 1 ATTEMPTS 750.504B-A Animals - Abandon/Cruelty Death to 1 Animal ATTEMPTS 750.504C Animals - Abandon/Cruelty to 2 4 - 9 Animals - Abandon/Cruelty to 10 or More Animals ATTEMPTS ATTEMPTS 750.504D Animals - Abandon/Cruelty to 4 10 or More Animals ATTEMPTS ATTEMPTS 750.505 Common Law Offenses 5 ATTEMPTS 750.505-A Obstruction of Justice 5 ATTEMPTS 750.505-B Accessory After the Fact to 5 Felony ATTEMPTS 750.505-C Common Law Offenses 5 ATTEMPTS 750.505-C Common Law Offenses 5 ATTEMPTS 750.5082A Police Radio Receivers/Scanners, MISD Possess By Felon ATTEMPTS 750.508B Animals - Kill/Torture 4 ATTEMPTS 750.518 Railroads - Boarding Train in Motion MISD ATTEMPTS 750.520B CSC - 1st Degree - Multiple LIFE Variables ATTEMPTS 750.520B1A CSC - 1st Degree - Person LIFE ATTEMPTS 750.520B1B CSC - 1st Degree - Relationship LIFE ATTEMPTS 750.520B1D CSC - 1st Degree - Weapon Used LIFE ATTEMPTS 750.520B1E CSC - 1st Degree - Personal Inj		/50.50-A	· ·	_
1 Animal ATTEMPTS 750.504B Animals - Abandon/Cruelty to 2 or 3 Animals 1 control 1 or 3 or				
750.504B Animals - Abandon/Cruelty to 2 or 3 Animals ATTEMPTS 750.504B-A Animals - Abandon/Cruelty Death to 1 Animal ATTEMPTS 750.504C Animals - Abandon/Cruelty to 2 4 - 9 Animals ATTEMPTS 750.504D Animals - Abandon/Cruelty to 4 10 or More Animals ATTEMPTS 750.504D Animals - Abandon/Cruelty to 4 10 or More Animals ATTEMPTS 750.505 Common Law Offenses 5 ATTEMPTS 750.505-A Obstruction of Justice 5 ATTEMPTS 750.505-B Accessory After the Fact to 5 Felony ATTEMPTS 750.505-C Common Law Offenses 5 ATTEMPTS 750.505-C Common Law Offenses 5 ATTEMPTS 750.5082A Police Radio Receivers/Scanners, Possess By Felon ATTEMPTS 750.508B Animals - Kill/Torture 4 ATTEMPTS 750.518 Railroads - Boarding Train in Motion MISD ATTEMPTS 750.520B CSC - 1st Degree - Multiple LIFE Variables LIFE ATTEMPTS 750.520B1A CSC - 1st Degree - Person LIFE ATTEMPTS 750.520B1B CSC - 1st Degree - Person LIFE ATTEMPTS 750.520B1C CSC - 1st Degree - Durin		750.504A	Animals - Abandon/Cruelty to	MISD
2 or 3 Animals			1 Animal	ATTEMPTS
750.504B-A Animals - Abandon/Cruelty to 1 Animal 1 ATTEMPTS 750.504C Animals - Abandon/Cruelty to 4 - 9 Animals - Abandon/Cruelty to 10 or More Animals - Attempts ATTEMPTS 750.504D Animals - Abandon/Cruelty to 10 or More Animals - Attempts ATTEMPTS 750.505 Common Law Offenses 5 - ATTEMPTS 750.505-A Obstruction of Justice 5 - ATTEMPTS 750.505-B Accessory After the Fact to 5 - Felony ATTEMPTS 750.505-C Common Law Offenses 5 - ATTEMPTS 750.5082A Police Radio Receivers/Scanners, Possess By Felon ATTEMPTS 750.508 Animals - Kill/Torture 4 - ATTEMPTS 750.518 Railroads - Boarding Train in Motion MISD ATTEMPTS 750.520B CSC - 1st Degree - Multiple LIFE Variables ATTEMPTS 750.520B1A CSC - 1st Degree - Person LIFE ATTEMPTS 750.520B1B CSC - 1st Degree - Relationship LIFE ATTEMPTS 750.520B1C CSC - 1st Degree - During Felony LIFE ATTEMPTS 750.520B1B CSC - 1st Degree - Personal Injury LIFE ATTEMPTS 750.520B1C CSC - 1st Degree - Weapon Used LIFE ATTEMPTS 750.520B1F CSC - 1st Degree - Personal Injury LIFE ATTEMPTS 750.520B1G CSC - 1st Degree - Personal Inj		750.504B	3	1
1 Animal ATTEMPTS 750.504C Animals - Abandon/Cruelty to 4 - 9 Animals ATTEMPTS 750.504D Animals - Abandon/Cruelty to 10 or More Animals ATTEMPTS 750.505 Common Law Offenses 5 ATTEMPTS 5 750.505-A Obstruction of Justice 5 ATTEMPTS ATTEMPTS 750.505-B Accessory After the Fact to 5 Felony ATTEMPTS 750.505-C Common Law Offenses 5 ATTEMPTS 5 750.5082A Police Radio Receivers/Scanners, Possess By Felon MISD ATTEMPTS 750.50B Animals - Kill/Torture 4 ATTEMPTS ATTEMPTS 750.518 Railroads - Boarding Train in Motion MISD ATTEMPTS 750.520B CSC - 1st Degree - Multiple LIFE Variables LIFE ATTEMPTS 750.520B1A CSC - 1st Degree - Person LIFE ATTEMPTS 750.520B1B CSC - 1st Degree - Relationship LIFE ATTEMPTS 750.520B1C CSC - 1st Degree - During Felony LIFE ATTEMPTS 750.520B1D CSC - 1st Degree - Weapon Used LIFE ATTEMPTS 750.520B1F CSC - 1st Degree - Person			2 or 3 Animals	ATTEMPTS
750.504C Animals - Abandon/Cruelty to 4 - 9 Animals ATTEMPTS 750.504D Animals - Abandon/Cruelty to 10 or More Animals ATTEMPTS 750.505 Common Law Offenses 5 ATTEMPTS 750.505-A Obstruction of Justice 5 ATTEMPTS 750.505-B Accessory After the Fact to 5 Felony ATTEMPTS 750.505-C Common Law Offenses 5 ATTEMPTS 750.505-C Common Law Offenses 5 ATTEMPTS 750.5082A Police Radio Receivers/Scanners, Possess By Felon ATTEMPTS 750.50B Animals - Kill/Torture 4 ATTEMPTS 750.518 Railroads - Boarding Train in Motion ATTEMPTS 750.520B CSC - 1st Degree - Multiple LIFE Variables ATTEMPTS 750.520B1A CSC - 1st Degree - Person LIFE Under 13 ATTEMPTS 750.520B1B CSC - 1st Degree - Relationship LIFE ATTEMPTS 750.520B1C CSC - 1st Degree - During Felony LIFE ATTEMPTS 750.520B1D CSC - 1st Degree - Weapon Used LIFE ATTEMPTS 750.520B1E CSC - 1st Degree - Personal Injury LIFE ATTEMPTS 750.520B1F CSC - 1st Degree - Personal Injury LIFE ATTEMPTS 750.520B1G CSC - 1st Degree - Personal Injury LIFE ATTEMPTS 750.520B2B CSC - 1st Degree - Per		750.504B-A	Animals - Abandon/Cruelty Death to	1
4 - 9 AnimalsATTEMPTS750.504DAnimals - Abandon/Cruelty to 10 or More Animals4750.505Common Law Offenses5750.505Common Law Offenses5750.505-AObstruction of Justice5750.505-BAccessory After the Fact to Felony5750.505-CCommon Law Offenses5750.5082APolice Radio Receivers/Scanners, Possess By FelonATTEMPTS750.508Animals - Kill/Torture4ATTEMPTS750.518Railroads - Boarding Train in MotionMISD ATTEMPTS750.520BCSC - 1st Degree - Multiple VariablesLIFE ATTEMPTS750.520B1ACSC - 1st Degree - Person Under 13LIFE ATTEMPTS750.520B1BCSC - 1st Degree - RelationshipLIFE ATTEMPTS750.520B1CCSC - 1st Degree - During FelonyLIFE ATTEMPTS750.520B1DCSC - 1st Degree - Weapon UsedLIFE ATTEMPTS750.520B1ECSC - 1st Degree - Personal InjuryLIFE ATTEMPTS750.520B1FCSC - 1st Degree - Injury to Incapacitated VictimLIFE ATTEMPTS750.520B2BCSC - 1st Degree - Person <13,			1 Animal	ATTEMPTS
750.504D Animals - Abandon/Cruelty to 10 or More Animals 4 ATTEMPTS 750.505 Common Law Offenses 5 ATTEMPTS 750.505-A Obstruction of Justice 5 ATTEMPTS 750.505-B Accessory After the Fact to 5 Felony 5 ATTEMPTS 750.505-C Common Law Offenses 5 ATTEMPTS 750.5082A Police Radio Receivers/Scanners, Possess By Felon ATTEMPTS 750.508 Animals - Kill/Torture 4 ATTEMPTS 750.518 Railroads - Boarding Train in Motion MISD ATTEMPTS 750.520B CSC - 1st Degree - Multiple LIFE ATTEMPTS 750.520B1A CSC - 1st Degree - Person LIFE ATTEMPTS 750.520B1B CSC - 1st Degree - Relationship LIFE ATTEMPTS 750.520B1C CSC - 1st Degree - During Felony LIFE ATTEMPTS 750.520B1D CSC - 1st Degree - Weapon Used LIFE ATTEMPTS 750.520B1E CSC - 1st Degree - Personal Injury LIFE ATTEMPTS 750.520B1G CSC - 1st Degree - Injury to LIFE Incapacitated Victim ATTEMPTS 750.520B2B CSC - 1st Degree - Person < 13, LIFE		750.504C	Animals - Abandon/Cruelty to	2
750.504D Animals - Abandon/Cruelty to 10 or More Animals 4 ATTEMPTS 750.505 Common Law Offenses 5 ATTEMPTS 750.505-A Obstruction of Justice 5 ATTEMPTS 750.505-B Accessory After the Fact to 5 Felony 5 ATTEMPTS 750.505-C Common Law Offenses 5 ATTEMPTS 750.5082A Police Radio Receivers/Scanners, Possess By Felon ATTEMPTS 750.508 Animals - Kill/Torture 4 ATTEMPTS 750.518 Railroads - Boarding Train in Motion MISD ATTEMPTS 750.520B CSC - 1st Degree - Multiple LIFE ATTEMPTS 750.520B1A CSC - 1st Degree - Person LIFE ATTEMPTS 750.520B1B CSC - 1st Degree - Relationship LIFE ATTEMPTS 750.520B1C CSC - 1st Degree - During Felony LIFE ATTEMPTS 750.520B1D CSC - 1st Degree - Weapon Used LIFE ATTEMPTS 750.520B1E CSC - 1st Degree - Personal Injury LIFE ATTEMPTS 750.520B1G CSC - 1st Degree - Injury to LIFE Incapacitated Victim ATTEMPTS 750.520B2B CSC - 1st Degree - Person < 13, LIFE			4 - 9 Animals	ATTEMPTS
10 or More Animals ATTEMPTS 750.505 Common Law Offenses 5 750.505-A Obstruction of Justice 5 750.505-B Accessory After the Fact to Felony 5 750.505-C Common Law Offenses 5 750.5082A Police Radio Receivers/Scanners, Possess By Felon MISD ATTEMPTS 750.50B Animals - Kill/Torture 4 750.518 Railroads - Boarding Train in Motion ATTEMPTS 750.520B CSC - 1st Degree - Multiple LIFE Variables ATTEMPTS 750.520B1A CSC - 1st Degree - Person LIFE Under 13 ATTEMPTS 750.520B1B CSC - 1st Degree - Relationship LIFE ATTEMPTS ATTEMPTS 750.520B1C CSC - 1st Degree - During Felony LIFE ATTEMPTS LIFE ATTEMPTS 750.520B1D CSC - 1st Degree - Weapon Used LIFE ATTEMPTS LIFE ATTEMPTS 750.520B1E CSC - 1st Degree - Personal Injury LIFE ATTEMPTS 750.520B1G CSC - 1st Degree - Injury to LIFE ATTEMPTS 750.520B1G CSC - 1st Degree - Person < 13, LIFE		750.504D	Animals - Abandon/Cruelty to	
750.505 Common Law Offenses 5 750.505-A Obstruction of Justice 5 750.505-B Accessory After the Fact to Felony 5 750.505-C Common Law Offenses 5 750.5082A Police Radio Receivers/Scanners, Possess By Felon MISD ATTEMPTS 750.50B Animals - Kill/Torture 4 ATTEMPTS ATTEMPTS 750.518 Railroads - Boarding Train in Motion MISD ATTEMPTS 750.520B CSC - 1st Degree - Multiple LIFE Variables ATTEMPTS 750.520B1A CSC - 1st Degree - Person LIFE Under 13 ATTEMPTS 750.520B1B CSC - 1st Degree - Relationship LIFE ATTEMPTS ATTEMPTS 750.520B1C CSC - 1st Degree - During Felony LIFE ATTEMPTS LIFE ATTEMPTS 750.520B1D CSC - 1st Degree - Weapon Used LIFE ATTEMPTS LIFE ATTEMPTS 750.520B1E CSC - 1st Degree - Personal Injury LIFE ATTEMPTS ATTEMPTS 750.520B1F CSC - 1st Degree - Injury to LIFE ATTEMPTS ATTEMPTS 750.520B1G CSC - 1st Degree - Injury to LIFE ATTEMPTS ATTEMPTS 750.520B2B CSC - 1st Degree - Person < 13, LIFE				ATTEMPTS
750.505-A Obstruction of Justice 5 750.505-B Accessory After the Fact to 5 Felony ATTEMPTS 750.505-C Common Law Offenses 5 ATTEMPTS ATTEMPTS 750.5082A Police Radio Receivers/Scanners, Possess By Felon ATTEMPTS 750.50B Animals - Kill/Torture 4 ATTEMPTS ATTEMPTS 750.518 Railroads - Boarding Train in Motion MISD ATTEMPTS 750.520B CSC - 1st Degree - Multiple LIFE Variables LIFE ATTEMPTS 750.520B1A CSC - 1st Degree - Person LIFE ATTEMPTS 750.520B1B CSC - 1st Degree - Relationship LIFE ATTEMPTS 750.520B1C CSC - 1st Degree - During Felony LIFE ATTEMPTS 750.520B1D CSC - 1st Degree - Weapon Used LIFE ATTEMPTS 750.520B1E CSC - 1st Degree - Personal Injury LIFE ATTEMPTS 750.520B1F CSC - 1st Degree - Injury to LIFE ATTEMPTS 750.520B1G CSC - 1st Degree - Injury to LIFE ATTEMPTS 750.520B2B CSC - 1st Degree - Person <13, LIFE	ľ	750.505	Common Law Offenses	
750.505-A Obstruction of Justice 5 750.505-B Accessory After the Fact to Felony 5 750.505-C Common Law Offenses 5 750.5082A Police Radio Receivers/Scanners, Possess By Felon ATTEMPTS 750.508 Animals - Kill/Torture 4 ATTEMPTS ATTEMPTS 750.518 Railroads - Boarding Train in Motion ATTEMPTS 750.520B CSC - 1st Degree - Multiple LIFE Variables LIFE ATTEMPTS 750.520B1A CSC - 1st Degree - Person LIFE ATTEMPTS 750.520B1B CSC - 1st Degree - Relationship LIFE ATTEMPTS 750.520B1C CSC - 1st Degree - During Felony LIFE ATTEMPTS 750.520B1D CSC - 1st Degree - Weapon Used LIFE ATTEMPTS 750.520B1F CSC - 1st Degree - Personal Injury LIFE ATTEMPTS 750.520B1G CSC - 1st Degree - Injury to LIFE ATTEMPTS 750.520B2B CSC - 1st Degree - Person < 13, LIFE				ATTEMPTS
ATTEMPTS 750.505-B Accessory After the Fact to Felony 5 750.505-C Common Law Offenses 5 750.5082A Police Radio Receivers/Scanners, Possess By Felon MISD ATTEMPTS 750.508 Animals - Kill/Torture 4 ATTEMPTS ATTEMPTS 750.518 Railroads - Boarding Train in Motion MISD ATTEMPTS 750.520B CSC - 1st Degree - Multiple LIFE Variables ATTEMPTS 750.520B1 CSC - 1st Degree - Person LIFE Under 13 ATTEMPTS 750.520B1B CSC - 1st Degree - Relationship LIFE ATTEMPTS LIFE ATTEMPTS 750.520B1C CSC - 1st Degree - During Felony LIFE ATTEMPTS LIFE ATTEMPTS 750.520B1D CSC - 1st Degree - Weapon Used LIFE ATTEMPTS LIFE ATTEMPTS 750.520B1F CSC - 1st Degree - Personal Injury LIFE ATTEMPTS ATTEMPTS 750.520B1G CSC - 1st Degree - Injury to LIFE ATTEMPTS LIFE ATTEMPTS 750.520B2B CSC - 1st Degree - Person < 13, LIFE	-	750.505-A	Obstruction of Justice	
750.505-B Accessory After the Fact to Felony 5 750.505-C Common Law Offenses 5 750.5082A Police Radio Receivers/Scanners, Possess By Felon MISD ATTEMPTS 750.508 Animals - Kill/Torture 4 ATTEMPTS ATTEMPTS 750.518 Railroads - Boarding Train in Motion ATTEMPTS 750.520B CSC - 1st Degree - Multiple LIFE Variables ATTEMPTS 750.520B1 CSC - 1st Degree - Person LIFE Under 13 ATTEMPTS 750.520B1B CSC - 1st Degree - Relationship LIFE ATTEMPTS LIFE ATTEMPTS 750.520B1C CSC - 1st Degree - During Felony LIFE ATTEMPTS LIFE ATTEMPTS 750.520B1D CSC - 1st Degree - Weapon Used LIFE ATTEMPTS LIFE ATTEMPTS 750.520B1F CSC - 1st Degree - Personal Injury LIFE ATTEMPTS LIFE ATTEMPTS 750.520B1G CSC - 1st Degree - Injury to LIFE ATTEMPTS ATTEMPTS 750.520B2B CSC - 1st Degree - Person < 13, LIFE				
Felony 750.505-C Common Law Offenses 750.505-C Common Law Offenses 750.5082A Police Radio Receivers/Scanners, Possess By Felon ATTEMPTS 750.508 Animals - Kill/Torture 750.518 Railroads - Boarding Train in Motion MISD ATTEMPTS 750.520B CSC - 1st Degree - Multiple LIFE Variables 750.520B1A CSC - 1st Degree - Person LIFE ATTEMPTS 750.520B1B CSC - 1st Degree - Relationship LIFE ATTEMPTS 750.520B1C CSC - 1st Degree - During Felony LIFE ATTEMPTS 750.520B1D CSC - 1st Degree - Accomplices LIFE ATTEMPTS 750.520B1E CSC - 1st Degree - Weapon Used LIFE ATTEMPTS 750.520B1F CSC - 1st Degree - Personal Injury LIFE ATTEMPTS 750.520B1F CSC - 1st Degree - Personal Injury LIFE ATTEMPTS 750.520B1F CSC - 1st Degree - Personal Injury LIFE ATTEMPTS 750.520B1F CSC - 1st Degree - Injury to LIFE ATTEMPTS 750.520B1F CSC - 1st Degree - Injury to LIFE ATTEMPTS 750.520B2B CSC - 1st Degree - Person < 13, LIFE		750 505-B	Accessory After the Fact to	
750.505-C Common Law Offenses 5 750.5082A Police Radio Receivers/Scanners, Possess By Felon MISD ATTEMPTS 750.50B Animals - Kill/Torture 4 750.50B Animals - Kill/Torture 4 ATTEMPTS ATTEMPTS 750.518 Railroads - Boarding Train in Motion MISD ATTEMPTS 750.520B CSC - 1st Degree - Multiple LIFE Variables LIFE ATTEMPTS 750.520B1A CSC - 1st Degree - Person LIFE ATTEMPTS 750.520B1B CSC - 1st Degree - Relationship LIFE ATTEMPTS 750.520B1C CSC - 1st Degree - During Felony LIFE ATTEMPTS 750.520B1D CSC - 1st Degree - Weapon Used LIFE ATTEMPTS 750.520B1E CSC - 1st Degree - Personal Injury LIFE ATTEMPTS 750.520B1F CSC - 1st Degree - Injury to LIFE ATTEMPTS 750.520B1G CSC - 1st Degree - Injury to LIFE ATTEMPTS 750.520B2B CSC - 1st Degree - Person < 13, LIFE		700.000 2	•	
750.5082A Police Radio Receivers/Scanners, Possess By Felon ATTEMPTS 750.50B Animals - Kill/Torture 4 ATTEMPTS 750.518 Railroads - Boarding Train in Motion MISD ATTEMPTS 750.520B CSC - 1st Degree - Multiple LIFE Variables ATTEMPTS 750.520B1A CSC - 1st Degree - Person LIFE Under 13 ATTEMPTS 750.520B1B CSC - 1st Degree - Relationship LIFE ATTEMPTS 750.520B1C CSC - 1st Degree - During Felony LIFE ATTEMPTS 750.520B1D CSC - 1st Degree - Accomplices LIFE ATTEMPTS 750.520B1E CSC - 1st Degree - Weapon Used LIFE ATTEMPTS 750.520B1F CSC - 1st Degree - Personal Injury LIFE ATTEMPTS 750.520B1G CSC - 1st Degree - Injury to LIFE ATTEMPTS 750.520B2B CSC - 1st Degree - Injury to LIFE ATTEMPTS 750.520B2B CSC - 1st Degree - Person < 13, LIFE		750.505-C		
750.5082A Police Radio Receivers/Scanners, Possess By Felon ATTEMPTS 750.50B Animals - Kill/Torture 4 ATTEMPTS 750.518 Railroads - Boarding Train in Motion MISD ATTEMPTS 750.520B CSC - 1st Degree - Multiple LIFE Variables ATTEMPTS 750.520B1A CSC - 1st Degree - Person LIFE Under 13 ATTEMPTS 750.520B1B CSC - 1st Degree - Relationship LIFE ATTEMPTS 750.520B1C CSC - 1st Degree - During Felony LIFE ATTEMPTS 750.520B1D CSC - 1st Degree - Accomplices LIFE ATTEMPTS 750.520B1E CSC - 1st Degree - Weapon Used LIFE ATTEMPTS 750.520B1F CSC - 1st Degree - Personal Injury LIFE ATTEMPTS 750.520B1G CSC - 1st Degree - Injury to LIFE ATTEMPTS 750.520B2B CSC - 1st Degree - Injury to LIFE ATTEMPTS 750.520B2B CSC - 1st Degree - Person < 13, LIFE		, 55,555 5	Common Zaw Chenego	
Possess By Felon ATTEMPTS 750.50B Animals - Kill/Torture 4 750.518 Railroads - Boarding Train in Motion MISD ATTEMPTS ATTEMPTS 750.520B CSC - 1st Degree - Multiple LIFE Variables ATTEMPTS 750.520B1A CSC - 1st Degree - Person LIFE Under 13 ATTEMPTS 750.520B1B CSC - 1st Degree - Relationship LIFE ATTEMPTS ATTEMPTS 750.520B1C CSC - 1st Degree - During Felony LIFE ATTEMPTS ATTEMPTS 750.520B1D CSC - 1st Degree - Weapon Used LIFE ATTEMPTS ATTEMPTS 750.520B1F CSC - 1st Degree - Personal Injury LIFE ATTEMPTS ATTEMPTS 750.520B1G CSC - 1st Degree - Injury to LIFE Incapacitated Victim ATTEMPTS 750.520B2B CSC - 1st Degree - Person < 13,		750.5082A	Police Radio Receivers/Scanners	
750.50B Animals - Kill/Torture 4 750.518 Railroads - Boarding Train in Motion MISD 750.520B CSC - 1st Degree - Multiple LIFE Variables ATTEMPTS 750.520B1A CSC - 1st Degree - Person LIFE Under 13 ATTEMPTS 750.520B1B CSC - 1st Degree - Relationship LIFE ATTEMPTS ATTEMPTS 750.520B1C CSC - 1st Degree - During Felony LIFE ATTEMPTS ATTEMPTS 750.520B1D CSC - 1st Degree - Accomplices LIFE ATTEMPTS LIFE ATTEMPTS 750.520B1E CSC - 1st Degree - Weapon Used LIFE ATTEMPTS ATTEMPTS LIFE 750.520B1F CSC - 1st Degree - Personal Injury LIFE ATTEMPTS T50.520B1G CSC - 1st Degree - Injury to LIFE Incapacitated Victim ATTEMPTS 750.520B2B CSC - 1st Degree - Person < 13,		700.00027.		
ATTEMPTS 750.518 Railroads - Boarding Train in Motion MISD ATTEMPTS 750.520B CSC - 1st Degree - Multiple Variables LIFE ATTEMPTS 750.520B1A CSC - 1st Degree - Person LIFE Under 13 ATTEMPTS 750.520B1B CSC - 1st Degree - Relationship LIFE ATTEMPTS LIFE ATTEMPTS 750.520B1C CSC - 1st Degree - During Felony LIFE ATTEMPTS LIFE ATTEMPTS 750.520B1D CSC - 1st Degree - Accomplices LIFE ATTEMPTS LIFE ATTEMPTS 750.520B1E CSC - 1st Degree - Weapon Used LIFE ATTEMPTS LIFE ATTEMPTS 750.520B1F CSC - 1st Degree - Personal Injury LIFE ATTEMPTS ATTEMPTS 750.520B1G CSC - 1st Degree - Injury to LIFE ATTEMPTS ATTEMPTS 750.520B2B CSC - 1st Degree - Person < 13, LIFE	-	750 50B	· · · · · · · · · · · · · · · · · · ·	
750.518 Railroads - Boarding Train in Motion MISD ATTEMPTS 750.520B CSC - 1st Degree - Multiple Variables LIFE ATTEMPTS 750.520B1A CSC - 1st Degree - Person LIFE Under 13 ATTEMPTS 750.520B1B CSC - 1st Degree - Relationship LIFE ATTEMPTS LIFE ATTEMPTS 750.520B1C CSC - 1st Degree - During Felony LIFE ATTEMPTS LIFE ATTEMPTS 750.520B1D CSC - 1st Degree - Accomplices LIFE ATTEMPTS LIFE ATTEMPTS 750.520B1E CSC - 1st Degree - Weapon Used LIFE ATTEMPTS LIFE ATTEMPTS 750.520B1F CSC - 1st Degree - Personal Injury LIFE ATTEMPTS ATTEMPTS 750.520B1G CSC - 1st Degree - Injury to LIFE Incapacitated Victim ATTEMPTS ATTEMPTS 750.520B2B CSC - 1st Degree - Person < 13, LIFE		730.30D	74 minutes 18m7 for tare	
ATTEMPTS	1	750 510	Pailroads Poarding Train in Motion	
750.520B CSC - 1st Degree - Multiple LIFE Variables ATTEMPTS 750.520B1A CSC - 1st Degree - Person LIFE Under 13 ATTEMPTS 750.520B1B CSC - 1st Degree - Relationship LIFE ATTEMPTS ATTEMPTS 750.520B1C CSC - 1st Degree - During Felony LIFE ATTEMPTS ATTEMPTS 750.520B1D CSC - 1st Degree - Accomplices LIFE ATTEMPTS ATTEMPTS 750.520B1E CSC - 1st Degree - Weapon Used LIFE ATTEMPTS LIFE 750.520B1F CSC - 1st Degree - Personal Injury LIFE ATTEMPTS LIFE 750.520B1G CSC - 1st Degree - Injury to LIFE Incapacitated Victim ATTEMPTS 750.520B2B CSC - 1st Degree - Person < 13,		730.310	Nam Jaus - Doarding Italii iii Motion	
Variables ATTEMPTS 750.520B1A CSC - 1st Degree - Person Under 13 LIFE ATTEMPTS 750.520B1B CSC - 1st Degree - Relationship LIFE ATTEMPTS LIFE ATTEMPTS 750.520B1C CSC - 1st Degree - During Felony LIFE ATTEMPTS LIFE ATTEMPTS 750.520B1D CSC - 1st Degree - Accomplices LIFE ATTEMPTS LIFE ATTEMPTS 750.520B1E CSC - 1st Degree - Weapon Used ATTEMPTS LIFE ATTEMPTS 750.520B1F CSC - 1st Degree - Personal Injury LIFE ATTEMPTS ATTEMPTS 750.520B1G CSC - 1st Degree - Injury to LIFE Incapacitated Victim ATTEMPTS ATTEMPTS 750.520B2B CSC - 1st Degree - Person < 13, LIFE		750 520P	CSC 1st Dograp Multiple	
750.520B1A CSC - 1st Degree - Person LIFE Under 13 ATTEMPTS 750.520B1B CSC - 1st Degree - Relationship LIFE ATTEMPTS ATTEMPTS 750.520B1C CSC - 1st Degree - During Felony LIFE ATTEMPTS ATTEMPTS 750.520B1D CSC - 1st Degree - Accomplices LIFE ATTEMPTS ATTEMPTS 750.520B1E CSC - 1st Degree - Weapon Used LIFE ATTEMPTS ATTEMPTS 750.520B1F CSC - 1st Degree - Personal Injury LIFE ATTEMPTS LIFE 750.520B1G CSC - 1st Degree - Injury to LIFE Incapacitated Victim ATTEMPTS 750.520B2B CSC - 1st Degree - Person < 13,		730.320D		
Under 13		7E0 E20D1 A		
750.520B1B CSC - 1st Degree - Relationship LIFE ATTEMPTS ATTEMPTS 750.520B1C CSC - 1st Degree - During Felony LIFE ATTEMPTS LIFE 750.520B1D CSC - 1st Degree - Accomplices LIFE ATTEMPTS LIFE 750.520B1E CSC - 1st Degree - Weapon Used LIFE ATTEMPTS LIFE 750.520B1F CSC - 1st Degree - Personal Injury LIFE ATTEMPTS LIFE T50.520B1G CSC - 1st Degree - Injury to LIFE Incapacitated Victim ATTEMPTS 750.520B2B CSC - 1st Degree - Person < 13,		750.520BTA	_	
ATTEMPTS		750 500045		
750.520B1C CSC - 1st Degree - During Felony LIFE ATTEMPTS 750.520B1D CSC - 1st Degree - Accomplices LIFE ATTEMPTS 750.520B1E CSC - 1st Degree - Weapon Used LIFE ATTEMPTS 750.520B1F CSC - 1st Degree - Personal Injury LIFE ATTEMPTS 750.520B1G CSC - 1st Degree - Injury to LIFE ATTEMPTS 750.520B2B CSC - 1st Degree - Person < 13,		/50.520BTB	CSC - 1st Degree - Relationship	
ATTEMPTS 750.520B1D CSC - 1st Degree - Accomplices LIFE ATTEMPTS ATTEMPTS 750.520B1E CSC - 1st Degree - Weapon Used LIFE ATTEMPTS ATTEMPTS 750.520B1F CSC - 1st Degree - Personal Injury LIFE ATTEMPTS LIFE 750.520B1G CSC - 1st Degree - Injury to LIFE Incapacitated Victim ATTEMPTS 750.520B2B CSC - 1st Degree - Person < 13,		=======================================		
750.520B1D CSC - 1st Degree - Accomplices LIFE ATTEMPTS 750.520B1E CSC - 1st Degree - Weapon Used LIFE ATTEMPTS 750.520B1F CSC - 1st Degree - Personal Injury LIFE ATTEMPTS 750.520B1G CSC - 1st Degree - Injury to Incapacitated Victim LIFE ATTEMPTS 750.520B2B CSC - 1st Degree - Person < 13, LIFE		750.520B1C	CSC - 1st Degree - During Felony	
ATTEMPTS T50.520B1E CSC - 1st Degree - Weapon Used LIFE ATTEMPTS				
750.520B1E CSC - 1st Degree - Weapon Used LIFE 750.520B1F CSC - 1st Degree - Personal Injury LIFE ATTEMPTS ATTEMPTS 750.520B1G CSC - 1st Degree - Injury to LIFE Incapacitated Victim ATTEMPTS 750.520B2B CSC - 1st Degree - Person < 13,		/50.520B1D	CSC - 1st Degree - Accomplices	
ATTEMPTS T50.520B1F CSC - 1st Degree - Personal Injury LIFE ATTEMPTS				
750.520B1F CSC - 1st Degree - Personal Injury LIFE ATTEMPTS 750.520B1G CSC - 1st Degree - Injury to LIFE Incapacitated Victim ATTEMPTS 750.520B2B CSC - 1st Degree - Person <13, LIFE		750.520B1E	CSC - 1st Degree - Weapon Used	
750.520B1G CSC - 1st Degree - Injury to LIFE Incapacitated Victim ATTEMPTS 750.520B2B CSC - 1st Degree - Person <13, LIFE				
750.520B1G CSC - 1st Degree - Injury to LIFE Incapacitated Victim ATTEMPTS 750.520B2B CSC - 1st Degree - Person <13, LIFE		750.520B1F	CSC - 1st Degree - Personal Injury	LIFE
Incapacitated Victim ATTEMPTS 750.520B2B CSC - 1st Degree - Person <13, LIFE				ATTEMPTS
750.520B2B CSC - 1st Degree - Person <13, LIFE		750.520B1G		LIFE
_			·	ATTEMPTS
Defendant 17+ yrs. ATTEMPTS		750.520B2B	_	LIFE
			Defendant 17+ yrs.	ATTEMPTS

			DISPOS	ITIONS		
			סטאפוט			
	Takal	Dut 1	1-11	Jail/	D I+! 2	O41 3
	Total 76,446	Prison 1	Jail 14 057		Probation ²	Other ³
	70,440	19,731	16,957	24,186	14,796	776
	(0.071	26%	22%	32%	19%	1%
	69,971	19,067	15,354	22,287	12,574	689
	6,475	664	1,603	1,899	2,222	87
	3				3	
	1			1		
	1		1			
	8		5	2	1	
	1				1	
	6				2	4
	7			5	2	
	16			7	9	
	2			1	1	
	1			1		
	27	11	10	5	1	
	11	1	3	6	1	
	85	19	11	34	19	2
	8	17	2	4	2	_
	12	2		7	3	
	12	-		,		
	1		1			
	•		•			
-	34	8	7	15	4	
	4		1	1	2	
	1		ı	<u>'</u>	1	
	'				'	
	102	102				
				1		
	5 109	100		1		1
		108		4		1
	127	107		4		
	137	137	4			
	5	3	1	1		
	36	36				
	1	1				
	3	3				
	_					
	9	9				
	37	37				
	1	1				
	85	85				
	4	2		2		

2013 Criminal Court Dispositions by Offense and Type of Disposition — All Offenses

Page 27 of 33

GRAND TOTA	L
9	6
VIOLATIONS	
ATTEMPTS	
Compiled Laws Offense Max. Penalty	У
50.520B2C CSC - 1st Degree - Person <13, LIF	Ε
Defendant 17+ yrs - 2nd Offense ATTEMPTS	S
750.520C CSC - 2nd Degree - Multiple 15	5
Variables ATTEMPTS	S
50.520C1A CSC - 2nd Degree - Person 19	5
Under 13 ATTEMPTS	S
50.520C1B CSC - 2nd Degree - Relationship 19	5
ATTEMPTS	S
50.520C1C CSC - 2nd Degree - During Felony 19	
ATTEMPTS	s
50.520C1D CSC - 2nd Degree - Accomplices 19	
ATTEMPTS	
50.520C1E CSC - 2nd Degree - Weapon Used	
ATTEMPTS	
50.520C1F CSC - 2nd Degree - Personal Injury 1	
ATTEMPTS 50.520C1G CSC - 2nd Degree - Injury to 19	
3.3	
Incapacitated Victim ATTEMPTS	
50.520C1H CSC - 2nd Degree - Mentally 1	
Disabled Relationship ATTEMPTS	
50.520C2B	5
Defendant 17+ yrs. ATTEMPTS	
CSC - 3rd Degree - Multiple 19	5
Variables ATTEMPTS	
50.520D1A CSC - 3rd Degree - Person 13-15	5
ATTEMPTS	<u>S</u>
50.520D1B CSC - 3rd Degree - Force/	5
Coercion ATTEMPTS	S
50.520D1C CSC - 3rd Degree - Incapacitated 19	5
Victim ATTEMPTS	<u>S_</u>
50.520D1D CSC - 3rd Degree - Incest 19	5
ATTEMPTS	S
50.520D1E CSC - 3rd Degree - Student 19	5
ATTEMPTS	S
50.520D1F CSC - 3rd Degree - Special Ed Student 19	
ATTEMPTS	S
	2
Variables ATTEMPTS	
	2 2
Coercion ATTEMPTS	
	<u>. </u>
_	
ATTEMPTS 50.520E1B CSC 4th Dogroo Incapacitated	<u> </u>
VII. II.	
Victim ATTEMPTS	
5.6.1.1	2
Professional ATTEMPTS	_
50.520E1F-A CSC - 4th Degree - Student	2
ATTEMPTS	S

		DISDOS	ITIONS		
	T	DISPOS			
Total	Prison ¹	Jail	Jail/ Probation ²	Probation ²	Other ³
76,446	19,731	16,957	24,186	14,796	776
	26%	22%	32%	19%	1%
69,971	19,067	15,354	22,287	12,574	689
6,475	664	1,603	1,899	2,222	87
1	1				
69	46	4	15	4	
6	1	2	2	1	
187	150	6	25	5	1
16	4	1	9	2	
94	75	2	16	1	
8	5	1	2		
7 1	7			1	
3	1		2	'	
3	'				
1	1				
28	18	1	6	3	
4	1	1	2		
3			3		
5	3		2		
202	171		20	11	
14	7	1	6		
63	60	4	1	2	
9 290	201	1 5	6 41	2 42	1
80	201 18	12	41	8	'
67	62	1	72	1	3
6	5		1		Ü
17	17				
3	1		2		
34	34				
3	1		2		
19	18			1	
3	3				
62	16	9	22	15	
6		1	3	2	
172	41	38	65	28	
18		6	8	2	2
137	32	26	64	14	1
12	A	8	2	1	1
27 1	4	5	12 1	6	
4			3	1	
6	4		2		
	1				

2013 Criminal Court Dispositions by Offense and Type of Disposition — All Offenses

Page 28 of 33

			GRAND TOTAL
			%
			VIOLATIONS
			ATTEMPTS
	Compiled Laws	Offense	Max. Penalty
ŀ			
	750.520E1G	CSC - 4th Degree - Incest	2
-			ATTEMPTS
	750.520E1G-A	CSC - 4th Degree - Special Ed Stude	nt 2
ı,			ATTEMPTS
	750.520G1	CSC - Assault w/ Intent to Commit	10
		Sexual Penetration	ATTEMPTS
	750.520G2	CSC - 2nd Degree Assault	5
			ATTEMPTS
	750.520N	CSC - Tamper w/ Electronic	2
		Monitoring Device	ATTEMPTS
	750.529	Robbery - Armed	LIFE
	730.327	Nobbery Armed	
	750.529A	Carjacking	ATTEMPTS LIFE
	750.529A	Carjacking	
-			ATTEMPTS
	750.530	Robbery - Unarmed	15
ı,			ATTEMPTS
	750.531	Bank Robbery/Safe Breaking	LIFE
			ATTEMPTS
	750.531-A	Bank Robbery	LIFE
			ATTEMPTS
	750.531-B	Safe Breaking	LIFE
		<u> </u>	ATTEMPTS
	750.532	Seduction	5
	700.002		ATTEMPTS
	750.535	Stolen Prop Receive & Conceal	10
	730.333	(Obsolete)	
-	750 525 4	· /	ATTEMPTS
	750.535-A	Stolen Prop Receive & Conceal,	5
-		>\$100 (Obsolete)	ATTEMPTS
	750.5352A	Stolen Prop Receive & Conceal,	10
		\$20K or More	ATTEMPTS
	750.5352B	Stolen Prop Receive & Conceal,	10
		\$1K - <\$20K - 3rd+ Offense	ATTEMPTS
	750.5353A	Stolen Prop Receive & Conceal,	5
		\$1K - <\$20K	ATTEMPTS
	750.5353B	Stolen Prop Receive & Conceal,	5
		\$200 - <\$1K - 2nd+ Offense	ATTEMPTS
	750.5354A	Stolen Prop Receive & Conceal,	1
	. 55.55571	\$200 - <\$1K	
	750 5354D		ATTEMPTS
	750.5354B	Stolen Prop Receive & Conceal	MISD
	750 5255	Chalan Dwan Dagaine & Com. 1	ATTEMPTS
	750.5355	Stolen Prop Receive & Conceal,	MISD
		Under \$200	ATTEMPTS
	750.5357	Stolen Prop Receive & Conceal,	5
		Motor Vehicle	ATTEMPTS
	750.535A2	Motor Vehicles - Operate	10
		Chop Shop	ATTEMPTS
	750.535B	Weapons - Firearms, Receive &	10
		Conceal	ATTEMPTS
			/ TEIVII 13

			DISPOS	ITIONS		
			DISPUS			
	Takal	Duta 1	1-11	Jail/	D I+! 2	O41 3
	Total	Prison 1	Jail 14 057		Probation ²	Other ³
	76,446	19,731 26%	16,957 22%	24,186 32%	14,796 19%	1%
	69,971	19,067		22,287		689
		664	15,354	l	12,574	87
	6,475	004	1,603	1,899	2,222	07
	22			10		
	23	6	2	10	5	
•	1	1				
	'	'				
·	166	103	10	52	1	
	5	1	10	1	3	
	64	19	6	34	5	
	1	1,			1	
	3	1	1	1	<u> </u>	
	3		•			
	1,031	1,019	1	4	1	6
	12	9	2	1		
	143	142		1		
	3		3			
	704	422	43	147	91	1
	46	14	10	12	10	
	1	1				
Ì	34	22	3	8	1	
	1		1			
	42	32	2	3	5	
	9	4	1	4		
	7		2	3	2	
	3			1	2	
	1	1				
	35	9	7	5	14	
	3	2			1	
	1	1				
						_
	563	171	91	177	121	3
	64	3	13	29	18	1
	8	4	1	2	1	
	1		1		10	
	144	1	58	34	49	2
	4				2	2
	2		1		1	
	54		31	8	11	4
				8	11	4
	592	150	100	140	181	
	582 73	153	108	1		
	73 38	6 8	23 6	14 12	30 12	
	38 16	°	2	3	12	
	162	59	20	57	26	
	24	1	9	10	3	1
	24		9	10	3	I

2013 Criminal Court Dispositions by Offense and Type of Disposition — All Offenses

Page 29 of 33

GRAND 1	OTAL
	%
VIOLAT	IONS
	MPTS
Compiled Laws Offense Max. Pe	
	MISD
	MPTS
750.539C Eavesdropping	2
	MPTS
750.539D Eavesdropping - Install/Use	2
	MPTS
750.539J2A1 Surveil Unclothed Person	2
	MPTS
750.539J2A2 Surveil Unclothed Person -	5
2nd Offense ATTE	MPTS
750.539J2B Capture/Distribute Image of	5
Unclothed Person ATTE	MPTS
750.540 Telephone - Tap/Cut Lines	2
ATTE	MPTS
750.5405A Interfere w/ Electronic	2
Communications ATTE	MPTS
750.5405B Interfere w/ Electronic	4
	MPTS
750.540C4 Telecommunications - Access	4
	MPTS
750.540E Telecommunications - Malicious Use	MISD
	MPTS
750.543M Terrorism - False Report or	20
	MPTS
750.552 Trespass	MISD
The state of the s	MPTS
750.552B Trespass - State Correctional	4
·	MPTS
750.552c Trespass Upon Key Facility	4
750.72 Arson - Dwelling House/	MPTS 20
	MPTS 20
750.72-A Arson - Dwelling House	20
	MPTS
750.72-B Arson - Dwelling House/	20
	MPTS
750.73 Arson - Real Property	10
	MPTS
750.731 Arson - Second Degree	20
	MPTS
750.74 Arson - Personal Property,	4
	MPTS _
750.741A Arson - Personal Property,	5
	MPTS
750.741B1 Arson - Personal Property,	1
	MPTS
750.741C1 Arson - Personal Property,	5
\$1K - <\$20K ATTE	MPTS

	DISPOSITIONS						
			Jail/				
Total	Prison 1	Jail	Probation 2	Probation 2	Other ³		
76,446	19,731	16,957	24,186	14,796	776		
	26%	22%	32%	19%	1%		
69,971	19,067	15,354	22,287	12,574	689		
6,475	664	1,603	1,899	2,222	87		
1		1					
1				1			
13		1	4	8			
1			1	U			
13 2		1	10 1	2 1			
2	2		<u>'</u>	'			
23	7	1	12	3			
23	'	'	2) s			
1				1			
				·			
164	34	35	66	26	3		
22		5	13	3	1		
6	3	2		1			
1		1					
2		1	1				
18		10	2	3	3		
10	3		4	2	1		
1 17		12	3		2		
17		12	3		2		
2		2					
2			2				
1		1					
3	3						
1 47	1 29	2	11	5			
12	1	4	5	2			
4	2		2				
1	1		_				
49	18	6	23	2			
6	1		5				
10	5		3	2			
1	1						
9	3		4	2			
1		1					
9		5	3	1			
35	6	10	10	9			
2			1	1			

2013 Criminal Court Dispositions by Offense and Type of Disposition — All Offenses

Page 30 of 33

		GR	RAND TOTAL
			%
		,	/IOLATIONS
		•	ATTEMPTS
	Compiled Laws	Offense N	Max. Penalty
ľ	750.741D1	Arson - Personal Property,	10
	750.74101	\$20K or More	
ŀ	750.74B	<u>' ' ' ' ' ' ' ' ' ' ' ' ' ' ' ' ' ' ' </u>	ATTEMPTS
	75U.74B	Arson - Personal Property,	4
-	750 75	Over \$50	ATTEMPTS
	750.75	Arson - Insured Property	10
ŀ			ATTEMPTS
	750.751	Fourth Degree Arson	5
			ATTEMPTS
	750.771B1	Arson - Preparation to Burn Property,	1
		\$200 - <\$1K	ATTEMPTS
	750.771C1	Arson - Preparation to Burn Property,	5
		\$1K - <\$20K	ATTEMPTS
	750.771D1	Arson - Preparation to Burn Property,	10
		\$20K or More	ATTEMPTS
	750.78	Arson - Woods/Prairies	4
			ATTEMPTS
	750.791C1	Arson - Preparation to Burn Property,	5
		\$1K - <\$20K	ATTEMPTS
ľ	750.791D1	Arson - Preparation to Burn Property,	10
		\$20K or More	ATTEMPTS
	750.791D6	Arson - Preparation to Burn a Building	
			ATTEMPTS
	750.81	Assault/Assault and Battery	MISD
			ATTEMPTS
	750.812	Domestic Violence	MISD
			ATTEMPTS
	750.813	Domestic Violence - 2nd Offense	1
	, 55.5.5	2114 2116116	ATTEMPTS
	750.814	Domestic Violence - 3rd Offense	2
	750.014	Domestic violence Sid Offense	_
	750.81A	Assault - Aggravated	ATTEMPTS 1
	, 50.01A	Assault Aggravated	·
-	750.81A2	Domestic Violence, Aggravated	ATTEMPTS 1
	730.01AZ	Domestic violence, Aggravated	
-	750 0142	Domostic Violoneo Aggregated	ATTEMPTS
	750.81A3	Domestic Violence, Aggravated -	2
-	7500101	2nd Offense	ATTEMPTS
	750.81C1	Threatening DHS Employee w/	MISD
	750.0400	Physical Harm	ATTEMPTS
	750.81C2	Assault/Battery of DHS Employee	2
-	750 045 :	B. II. O.G.	ATTEMPTS
	750.81D1	Police Officer - Assault/Resist/Obstruct	2
			ATTEMPTS
	750.81D2	Police Officer - Assault/Resist/Obstruct	4
		Causing Injury	ATTEMPTS
	750.81D3	Police Officer - Assault/Resist/Obstruct	15
		Serious Impairment	ATTEMPTS
	750.81E2	Assaulting a Utility Company Employee	2
		or Contrator Causing Bodily Injury	ATTEMPTS

DISPOSITIONS					
			Jail/		
Total	Prison ¹	Jail	Probation ²	Probation ²	Other ³
76,446	19,731	16,957	24,186	14,796	776
	26%	22%	32%	19%	1%
69,971	19,067	15,354	22,287	12,574	689
6,475	664	1,603	1,899	2,222	87
1			1		
2			1	1	
6	1		2	3	
5	2		2	1	
4				4	
		0	,		
11		2	6	3	
2	0	4	- 1	2	
8	3	1	1	3	
1		0	1		
5		3	1	1	
2		1	1		
2				2	
1				1	
393 3	3	194	75 2	103 1	18
622	4	328	137	144	9
10	_	2	5	3	,
150	1	98	36	12	3
130	'	1	30	12	3
665	185	191	255	31	3
17	3	5	6	3	,
242	J	96	58	84	4
5		2	2	04	1
106	1	30	31	43	1
55	12	14	26	3	
2		1		1	
3	1			2	
2,872	580	876	997	401	18
465	4	172	115	151	23
186	60	38	57	31	
16		4	6	6	
11	8	1	2		
1				1	

2013 Criminal Court Dispositions by Offense and Type of Disposition — All Offenses

Page 31 of 33

			GRAND TOTAL
			%
			VIOLATIONS
			ATTEMPTS
	Commiled Laws	Official	
ŀ	Compiled Laws		Max. Penalty
	750.82	Felonious Assault	4
			ATTEMPTS
	750.822	Weapon-Free Schools - Assault w/	4
		Dangerous Weapon	ATTEMPTS
	750.83	Assault w/ Intent to Murder	LIFE
			ATTEMPTS
	750.84	Assault w/ Intent to do Great	10
	730.04	Bodily Harm Less Than Murder	
ŀ	750.0410	-	ATTEMPTS
	750.841B	Assault by Strangulation	10
			ATTEMPTS
	750.85	Torture	LIFE
			ATTEMPTS
	750.86	Assault w/ Intent to Maim	10
			ATTEMPTS
	750.87	Assault w/ Intent to Commit	10
	700.07	Felony	ATTEMPTS
	750.88	Assault w/ Intent to Rob	15
	750.66		
		While Unarmed	ATTEMPTS
	750.89	Assault w/ Intent to Rob	LIFE
		While Armed	ATTEMPTS
	750.90BA	Assault - Pregnant Individual,	15
		Miscarriage/Stillbirth	ATTEMPTS
	750.91	Homicide - Attempted Murder	LIFE
		·	ATTEMPTS
	752.10031	Health Care Fraud - False Claim	4
	702.10001	ricaliti care riada raise ciaini	ATTEMPTS
	752.10032	Hoolth Caro Fraud Madically	
	752.10032	Health Care Fraud - Medically	4
		Unnecessary	ATTEMPTS
	752.1005	Health Care Fraud - Conspiracy	10
			ATTEMPTS
	752.10541	Copying Audio/Video Recordings fo	r MISD
		Gain - Misdemeanor	ATTEMPTS
	752.10542	Copy Audio/Video for Gain -	5
		Felony	ATTEMPTS
	752.1084	Organized Retail Crime	5
	, 52.1004	organized Netall Chille	
	752.44	Dublic Officials Wills 15 11	ATTEMPTS
	752.11	Public Officials - Willful Failure to	MISD
		Uphold Law	ATTEMPTS
	752.21	Cruelty to Animals	MISD
			ATTEMPTS
	752.272	Chemical Agents - Prohibited Uses	MISD
			ATTEMPTS
	752.7971C1	Computers - Fraudulent Access,	5
	.02.777101	\$1K - <\$20K	
١	752 70724		ATTEMPTS
	752.7972A	Computers - Unauthorized	5
		Access	ATTEMPTS
	752.7973A	Computers - Use to Commit Crime	1
		Max 1 Yr or Less	ATTEMPTS

	DISPOSITIONS					
				Jail/		
	Total	Prison ¹	Jail		Probation ²	Other ³
	76,446	19,731	16,957	24,186	14,796	776
		26%	22%	32%	19%	1%
	69,971	19,067	15,354	22,287	12,574	689
	6,475	664	1,603	1,899	2,222	87
	1,708	535	263	560	344	6
	288	12	77	112	82	5
	2	1			1	
	232	232				
	635	400	36	100	94	5
	41	19	7	10	5	
	41	22		15	4	
	18	12	2	4		
	25	25		· ·		
	1	1				
	5	3		1	1	
	3	3		'	·	
	5	1	1	1	2	
	5	'	ı	'	2	
-	27	10	10		2	1
	36	18	10	4	3	1
-	3	2		1	_	_
	77	63		10	3	1
-	2		1	1		
	1	1				
	2	2				
	3	1	1	1		
	1				1	
	1				1	
	1			1		
	2		1	1		
	22		7	4	10	1
	7		3		4	
	39	12	6	12	9	
	3		2	1		
	2				2	
	1				1	
	•					
	1		1			
	•					
	3				2	1
	J					'
	2			2		
	1					
	9		2	1 3	2	
	9		3	3	3	

2013 Criminal Court Dispositions by Offense and Type of Disposition — All Offenses

Page 32 of 33

			GRAND TOTAL
			%
			VIOLATIONS ATTEMPTS
	Compiled Laws	Offense	
-	Compiled Laws		Max. Penalty
	752.7973C	Computers - Use to Commit Crime	4
L		Max 2 yrs - <4 yrs	ATTEMPTS
	752.7973D	Computers - Use to Commit Crime	7
		Max 4 yrs - <10 yrs	ATTEMPTS
	752.7973E	Computers - Use to Commit Crime	10
		Max 10 yrs - <20 yrs	ATTEMPTS
	752.7973F	Computers - Use to Commit Crime	20
		Max 20 yrs or More	ATTEMPTS
ı	752.811A	Breaking & Entering - Coin	3
	702.01170	Operated Device	
	752.811B	•	ATTEMPTS 3
	/JZ.011D	Breaking & Entering - Possess Tool	_
-	750.074	to Open Coin-Operated Device	ATTEMPTS
	752.861	Weapons - Firearms, Careless	2
_		Use Cause Injury/Death	ATTEMPTS
	752.862-B	Weapons - Firearms, Careless Use	1
		Prop. Damage Over \$50	ATTEMPTS
	752.863A	Weapons - Firearms, Reckless Use	MISD
			ATTEMPTS
	767.61A	Offense by Sexually	LIFE
		Delinquent	ATTEMPTS
	767A.91A	Prosecutor's Investigative	15
	70777	Perjury	ATTEMPTS
-	767A.91B	Prosecutor's Investigative	LIFE
	707A.71B	Subpoena Perjury	
ŀ	7/0.10	Habitual Offender - 2nd Offense	ATTEMPTS
	769.10	Habitual Offender - 2nd Offense	LIFE
-			ATTEMPTS
	769.12	Habitual Offender - 4th Offense	LIFE
L			ATTEMPTS
	771.3F	Tampering with Electronic Monitorin	ng 2
		Device	ATTEMPTS
	800.263A2	Prisons - Possession/Use of a	5
		Cellphone	ATTEMPTS
	800.2811	Prisons - Furnish Contraband	5
		to Prisoner in Prison	ATTEMPTS
	800.2813	Prisons - Bring Contraband	5
		Into Prison	ATTEMPTS
	800.2814		ATTEMPTS 5
	000.2014	Prisons - Prisoner Possessing	
-	000 0000	Contraband	ATTEMPTS
	800.2833	Prisons - Bring Weapon into	5
			ATTEMPTS -
	800.2834	Prisons - Prisoner Possessing	5
		Weapon	ATTEMPTS
	800.283A	Prisons - Furnish Cellphone	5
		to Prisoner	ATTEMPTS
	801.2621A	Jails - Bring Weapon Into	5
		- •	ATTEMPTS
	801.2622	Jails - Prisoner Possess	5
	-3322	Weapon	
		vvcupori	ATTEMPTS

	DICDOCITIONS						
	DISPOSITIONS						
	Total	Duison 1	lail	Jail/	Dualantian 2	Othor 3	
	Total 76,446	Prison ¹ 19,731	Jail 16,957	24,186	Probation ² 14,796	Other ³ 776	
	70,440	26%	22%	32%	19%	1%	
	69,971	19,067	15,354	22,287	12,574	689	
	6,475	664	1,603	1,899	2,222	87	
	0,170	001	1,000	1,077	2,222	07	
	10	1	4	3	2		
	2	·	1	1	_		
	155	62	8	70	15		
	2			2			
	9	2	1	2	4		
	1		1				
	18	16	1	1			
	1			1			
	32	8	7	13	4		
	1			1			
	13	2	2	4	5		
	1		1				
	42		19	17	6		
-							
	1	1					
-							
	4		2	2			
ŀ	7	4		1			
	/	4		'	2		
	2		1	1			
	2			'			
-	1	1					
	1					1	
	•						
	1	1					
	2	2					
	13	5	2	5	1		
	4	2	1			1	
	24	4	10	8	2	<u> </u>	
	6	2	3	1			
	28	22	4	1	1		
	10	10					
	2	1		1			
	1			1			
	110	109	1				
	36	33	2	1			
	6	1	4	1			
	3		1	1	1		
			4				
	3	2	1				

2013 Criminal Court Dispositions by Offense and Type of Disposition — All Offenses

Page 33 of 33

		GRAND TOTAL %
		VIOLATIONS ATTEMPTS
Compiled Lav	vs Offense	Max. Penalty
801.262A1	Jails - Furnishing Cell Phone to	5
	Prisoner	ATTEMPTS
801.262A2	Jails - Prisoner Possessing	5
	a Cell Phone	ATTEMPTS
801.2631 Jails - Furnish Contraband		5
	to Prisoner	ATTEMPTS
	1 '1 D '	
801.2632	Jails - Prisoner Possessing	5

DISPOSITIONS							
			Jail/				
Total	Prison 1	Jail	Probation ²	Probation 2	Other ³		
76,446	19,731	16,957	24,186	14,796	776		
	26%	22%	32%	19%	1%		
69,971	19,067	15,354	22,287	12,574	689		
6,475	664	1,603	1,899	2,222	87		
1	1						
1			1				
8	2	3	3				
31	5	12	10	4			
1			1				
51	17	15	17	2			
8	1	4	1	2			

NOTE: Be sure to check for related offense codes when examining a particular type of crime. They may or may not be in sequential order or even on the same page. Offenders may have multiple dispositions.

Source: OMNI Court Disposition Extracts

¹ Includes HYTA Prison.

² Includes Delayed and Suspended Sentences, HYTA Probation, and SAI Probation.

³ Includes Restitution, Fines, Costs, Community Service and DHS sentences.

2013 Criminal Court Dispositions by Offense and Type of Disposition — Non-Assaultive Offenses

Page 1 of 20

		GR	AND TOTAL
			%
		\/	IOLATIONS
		V	ATTEMPTS
	Compiled Laws	o Offense M	ax. Penalty
ľ			
	28.2143-A	Lien Info Unauthorized Disclosure -	MISD
-	00.0404	93 Days Misdemeanor	ATTEMPTS
	28.243A	Fingerprinting - Refusal	MISD
-			ATTEMPTS
	28.2931	State ID Card - False Application	5
			ATTEMPTS
	28.2951A-A	State ID Card - Alter/Forge/Use	10
		to Commit Felony	ATTEMPTS
	28.2951B-A	State ID Card - Alter/Forge/Use	5
		to Commit Felony or Misdemeanor	ATTEMPTS
	28.2952-A	State ID Card - Alter/Forge Intent to	5
		Deliver/Possess 2 or More	ATTEMPTS
	28.425K2A	Weapons - Pistols, Carrying Concealed	MISD
		While Under the Influence	ATTEMPTS
	28.729	Sex Offender - Fail to Register	4
		Ç	ATTEMPTS
	28.7291A	Sex Offender - Fail to Register	4
		Ŭ.	ATTEMPTS
	28.7291B	Sex Offender - Fail to Register,	7
		2nd Offense	ATTEMPTS
	28.7291C	Sex Offender - Fail to Register,	10
		3rd Offense	ATTEMPTS
	28.7292	Sex Offenders - Failure to Comply w/	MISD
	2017272	Duties	ATTEMPTS
	28.7292C	Sex Offender - Fail to Report,	4
	20.72720	3rd Offense	ATTEMPTS
	28.7293	Sex Offender - Fail to Sign	MISD
	20.7270	Registration	ATTEMPTS
-	28.7294	Sex Offenders - Refusing/Failing	MISD
	20.1274	to Pay Registration Fee	
	28.729B	Sex Offenders - Failure to Comply w/	ATTEMPTS MISD
	20.727D	1 3	
	20 72/2/	Reporting Duties - 2nd Offense	ATTEMPTS
	28.7342A	Student Safety Zone - Work/	MISD
	20.72524	Loiter	ATTEMPTS
	28.7352A	Student Safety Zone - Residency	MISD
		Violation	ATTEMPTS
	28.7352B	Student Safety Zone - Residency	2
		Violation - 2nd Offense	ATTEMPTS
	55.3019	Notary Public - General Violations	MISD
			ATTEMPTS
	125.14471C1	Housing - MSHDA - False Pretenses,	5
		\$1K - <\$20K	ATTEMPTS
	168.4991	Election Law - Voter Registration -	MISD
		False Statement	ATTEMPTS
	168.544C6	Nominating/Initiative Petitions -	MISD
		Signing Falsely	ATTEMPTS
	168.932C	Election Law - Falsifying Return/Records	5
			ATTEMPTS

DISPOSITIONS						
			Jail/			
Total	Prison ¹	Jail		Probation ²	Other ³	
38,744	9,419	8,765	12,476	7,623	461	
	24%	23%	32%	20%	1%	
34,987	9,076	7,793	11,371	6,331	416	
3,757	343	972	1,105	1,292	45	
5				5		
7		,			1	
7		6			1	
5	1			3	1	
1				1		
3			3			
Ü			Ü			
4	1		2		1	
1		1				
7		2	3	2		
,		2	3			
472	110	171	129	50	12	
86	1	51	21	10	3	
15	2	9	4			
7	1	2	1	2	1	
63	15	27	14	6	1	
00	10	2,			,	
21	4	10	5	2		
343	38	152	92	51	10	
20		10	6	3	1	
1		1				
2		4				
3		1		2		
1			1			
·			·			
2		1		1		
2		2				
14		11		1	2	
1			1			
1				1		
'				'		
1				1		
1		1				
47				4.5		
16			1	15		
10				10		
particular type of crime. They may or may not be in						

2013 Criminal Court Dispositions by Offense and Type of Disposition — Non-Assaultive Offenses

Page 2 of 20

	G	GRAND TOTAL
		%
		VIOLATIONS
0 " 11	0.55	ATTEMPTS
Compiled Laws		Max. Penalty
205.271A	Taxes - Fail to File/False Return	5
005 0715		ATTEMPTS
205.271B	Taxes - Aid & Abet Tax Evasion File	5
005.074	False Returns	ATTEMPTS
205.274	Taxes - General Violations	MISD
005 4000		ATTEMPTS
205.4282	Tobacco Products Tax Act	5
005 4000 4	Violation Felony	ATTEMPTS
205.4282-A	Tobacco Products Tax Act Violations	5
20E 4202	Sell w/o Tax Stamp Tobacco Products Tax Act Violations	ATTEMPTS
205.4283		1
205.4284	Misdemeanor Tobacco Products Tax Act Violations	ATTEMPTS
205.4284	lobacco Products Tax Act Violations	MISD
257.215	Operating Homewistered Vehicle	ATTEMPTS
257.215	Operating - Unregistered Vehicle	MISD
257.22559	Improper Use of License Plates	ATTEMPTS
257.22559	improper use of License Plates	MISD
257.233	Temporary Registration Plate	ATTEMPTS MISD
257.255	Violations	ATTEMPTS
257.233A6	Motor Vehicles - Odometer	ATTEMPTS 5
237.233A0	Tampering	-
257.234	Motor Vehicle Code - Failure to	ATTEMPTS MISD
237.234	Transfer Title	ATTEMPTS
257.254	Motor Vehicle Code - Intent to	10
207.20.	Pass False Title	ATTEMPTS
257.2551	License Plates - Commercial Vehicle	MISD
207.200.	Expired/None	ATTEMPTS
257.256	License Plate/Registration/Title	MISD
	Unlawful Use	ATTEMPTS
257.257	License Documents/Plates -	5
	Forgery	ATTEMPTS
257.301	Operating - No/Multiple Licenses	MISD
	, , , , , , , , , , , , , , , , , , , ,	ATTEMPTS
257.31010	Driver's License - Forged, Possession	
	5,	ATTEMPTS
257.3107A	Driver's License - Forge w/ Intent	10
	to Commit Crime Max 10 Yrs+	ATTEMPTS
257.3107B	Driver's License - Forge w/ Intent	5
	to Commit Crime Max 6mos-<10 yrs	
257.3109	Driver's License - Forged,	5
	Possession of 2 or More	ATTEMPTS
257.311	Operate w/o License	MISD
	•	ATTEMPTS
257.312	Operate w/ Restricted License	MISD
	•	ATTEMPTS
257.312A	Operating - Motorcycles/Mopeds w/c	
	Endorsement	ATTEMPTS

DISPOSITIONS						
			Jail/			
Total	Prison ¹	Jail		Probation 2	Other ³	
38,744	9,419	8,765	12,476	7,623	461	
	24%	23%	32%	20%	1%	
34,987	9,076	7,793	11,371	6,331	416	
3,757	343	972	1,105	1,292	45	
6			3	3		
1			1			
1		1				
11	1	2	1	6	1	
2			2			
1				1		
1				1		
1				1		
1				1		
3		2			1	
Ü		_			·	
1		1				
		· ·				
1				1		
2	2					
2						
1			1			
1			'			
29	4	8	9	8		
10	4	2	2	6		
10		1		0		
		'				
40		20		1/	1	
42		20	5	16	1	
47	_	10		0.4		
47	7	10	9	21		
10		3	2	5		
55	1	33	11	6	4	
3		2		1		
4	3	1				
4		2	1	1		
4	1	1		2		
16		7	4	4	1	
21		17	4			
3		3				
particular type of crime. They may or may not be in						

2013 Criminal Court Dispositions by Offense and Type of Disposition — Non-Assaultive Offenses

Page 3 of 20

	G	GRAND TOTAL
		%
		VIOLATIONS
		ATTEMPTS
Compiled Laws	Offense	Max. Penalty
257.324	Operate w/ Forged/Altered License/	MISD
	False ID	ATTEMPTS
257.325	Motor Vehicle - Allowing Unlicensed	MISD
	Minor to Operate	ATTEMPTS
257.328	Motor Vehicle Code - Producing False	e MISD
	Evidence of Insurance	ATTEMPTS
257.329	Insurance Certificates - Possess/	15
	Sale of Stolen/Counterfeit	ATTEMPTS
257.3291	Insurance Certificates - Possess/	5
	Sale of Stolen/Counterfeit	ATTEMPTS
257.602	Police Officer - Refuse to Obey	MISD
	Traffic Order	ATTEMPTS
257.617A	Fail to Stop at Personal Injury	1
	Accident	ATTEMPTS
257.618	Fail to Stop at Property Damage	MISD
	Accident (Attended Vehicle)	ATTEMPTS
257.620	Fail to Stop after Collision	MISD
		ATTEMPTS
257.621	Failure to Report Accident to Fixtures	s MISD
		ATTEMPTS
257.622	Fail to Report Accident	MISD
		ATTEMPTS
257.624A	Alcohol - Open Container in Vehicle	MISD
		ATTEMPTS
257.624B1	Alcohol - Possession By Minor in	MISD
	Motor Vehicle	ATTEMPTS
257.625	Operating Vehicle Intoxicated	15
		ATTEMPTS
257.6251-A	Operating Vehicle Intoxicated	MISD
		ATTEMPTS
257.62510B	Operating Vehicle Intoxicated -	1
	2nd Offense	ATTEMPTS
257.62510C	Operating Vehicle Intoxicated -	1
	3rd Offense	ATTEMPTS
257.6251C	Operating Vehicle Intoxicated,	MISD
	High Blood Alcohol	ATTEMPTS
257.6253A	Operate - Impaired	MISD
	•	ATTEMPTS
257.6256-A	Minor Operating Vehicle,	MISD
	w/ Any Blood Alcohol Content	ATTEMPTS
257.6256B	Operating Vehicle Intoxicated,	1
	Contr. Sub 2nd Offense	ATTEMPTS
257.6256D	Operating Vehicle Intoxicated,	5
	Contr. Sub 3rd Offense	ATTEMPTS
257.6257A1	Operating Vehicle Intoxicated,	1
	w/ Occupant <16	ATTEMPTS
257.6257A2	Operating Vehicle Intoxicated,	5
	w/ Occupant <16 - 2nd+ Offense	ATTEMPTS

	DISPOSITIONS						
				Jail/			
	Total	Prison ¹	Jail		Probation ²	Other ³	
	38,744	9,419	8,765	12,476	7,623	461	
		24%	23%	32%	20%	1%	
	34,987	9,076	7,793	11,371	6,331	416	
	3,757	343	972	1,105	1,292	45	
	46		33	6	5	2	
	2		1			1	
	13			5	8		
	1				1		
	19		1	5	13		
	3			1		2	
	8		3	2	1	2	
	30		17	9	4		
	2		1	1			
	47		25	12	10		
	47		25	'2	10		
	42		25	10	6	1	
	1		1	10	0	ļ	
	10	1	6	3			
	10	'	0	3			
	-					0	
	5		2	1		2	
	1			1			
	106		57	28	11	10	
	3		1	1	1		
	7		3	2	2		
	344		183	98	48	15	
	5		2	1	2		
	12		1	11			
	4		1	3			
	104		37	40	24	3	
	128		62	30	24	12	
	3		1	2			
	16		5	5	2	4	
	217		76	105	32	4	
	217		, ,		02		
	2,844	612	247	1,840	142	3	
			24/	l		J	
	7	1	11	5	1		
	31		14	13	4		
	400	- 44	00	/ ^			
	108	11	20	68	9		
r	particular type of crime. They may or may not be in						

2013 Criminal Court Dispositions by Offense and Type of Disposition — Non-Assaultive Offenses

Page 4 of 20

		GF	RAND TOTAL
			%
		\	/IOLATIONS
			ATTEMPTS
	Compiled Laws	Offense N	Max. Penalty
	257.6258	Operating Vehicle, w/ Presence of	MISD
		Controlled Substance	ATTEMPTS
	257.625B	OUIL	5
			ATTEMPTS
	257.625L	Ignition Interlock Device - Violations	MISD
	207.0202	ignition interneon period violatione	ATTEMPTS
	257.626	Driving - Reckless	MISD
	237.020	Driving - Reckless	
	257.653A2	Passing EMS - Misd.	ATTEMPTS MISD
	201.000AZ	Lassing Livis - IVIIsu.	
	257.903	Motor Vehicle Code, False	ATTEMPTS 5
	257.905	Certification	-
	257.904	Operate - License Suspended/Revoked/	ATTEMPTS
	207.904	Denied Denied Suspended/Revoked/	
ŀ	057.00445		ATTEMPTS
	257.9041B	Operate - Allow Suspended/Revoked/	MISD
-	057.00440	Denied to Operate	ATTEMPTS
	257.9041C	Operate - Allow Suspended/Revoked/	1
-		Denied to Operate - 2nd+ Offense	ATTEMPTS
	257.9042-A	Motor Vehicles - Allowing Suspended	MISD
-		Person to Operate	ATTEMPTS
	257.905-B	Operate - While Suspended for Failure	e MISD
-		to Prove Financial Responsibility	ATTEMPTS
	287.262-A	Dog - Unlicensed	MISD
			ATTEMPTS
	289.51072	Food Law - Felony Violations	4
			ATTEMPTS
	324.20139	Hazardous Subs., Knowingly Release/	2
		False Statement [Endanger]	ATTEMPTS
	324.401114	Wildlife Conservation Part - Hunting/	MISD
		Shooting from Safety Zone	ATTEMPTS
	324.401132	Wildlife Conservation Part - Using	MISD
		Artificial Light to Spot Animals	ATTEMPTS
	324.401181	Wildlife Conservation Part - General	MISD
		Violations	ATTEMPTS
	324.401182	Wildlife Conservation Part - Taking Game	
		(Expt Deer, Bear, Turkey, Moose, Elk)	ATTEMPTS
	324.401183	Wildlife Conservation Part - Taking	MISD
		Deer/Bear/Turkeys	ATTEMPTS
	324.801761	Marine Safety, OUIL Per Se	MISD
		.	ATTEMPTS
	324.81133S	ORV - Operate, Open Intoxicants	MISD
		approximation and a province of the second and a second a	ATTEMPTS
	324.81134	ORV - OUIL	5
	324.01134	OKV OOIE	
	324.811351	ORV - Impaired	ATTEMPTS MISD
	327.011331	ORV Impaired	
	333.16294	Health Profession - Unauthorized	ATTEMPTS 4
	JJJ. 10274		
		Practice Felony	ATTEMPTS

DISPOSITIONS					
			Jail/		
Total	Prison ¹	Jail		Probation ²	Other ³
38,744	9,419	8,765	12,476	7,623	461
	24%	23%	32%	20%	1%
34,987	9,076	7,793	11,371	6,331	416
3,757	343	972	1,105	1,292	45
58		26	21	4	7
5		3	2		
2		1	1		
77	1	38	15	18	5
1		1			
14	2	2		10	
7		5	1		1
538	1	347	107	56	27
2		1	1		
649	3	451	135	38	22
2		1		1	
4		2	1		1
1				1	
4					4
1				1	
1				1	
2		2			
3			1	2	
7		5		2	
1		1			
3		3			
1		1			
1		1			
1		1			
1		1			
2			2		

2013 Criminal Court Dispositions by Offense and Type of Disposition — Non-Assaultive Offenses

Page 5 of 20

		GR.	AND TOTAL
			%
		V	IOLATIONS
		V	ATTEMPTS
	Compiled Laws	o Offense M	lax. Penalty
-			
	333.217712	Nursing Homes - Failure to Report	MISD
-		Abuse of Patient	ATTEMPTS
	339.6013	Occupational Code - Performing	MISD
_		Occupation w/o License - 1st Offense	ATTEMPTS
	339.6016A	Unlicensed Residential Builder	1
			ATTEMPTS
	339.6016B	Unlicensed Residential Builder -	2
		2nd Offense	ATTEMPTS
	400.601-A	Fraud - Welfare, \$500 or Less	4
			ATTEMPTS
	400.601-B	Fraud - Welfare, Over \$500	4
	. 50.001 5		ATTEMPTS
ŀ	400.602-A	Fraud - Welfare, Failure to	MISD
	400.002-A	•	
ŀ	100 (00 0	Inform, \$500 or Less	ATTEMPTS
	400.602-B	Fraud - Welfare, Failure to	4
L		Inform, Over \$500	ATTEMPTS
	400.6033	Medicaid Fraud - Conceal Information	4
			ATTEMPTS
	400.6071	Medicaid Fraud - False Claim	4
			ATTEMPTS
	400.6072	Medicaid Fraud - Medically Unnecessary	4
			ATTEMPTS
	421.54AIIB	Unemployment Comp. Fraud,	2
		Fail Comply w/ Act/Rule \$25K-100K	ATTEMPTS
	421.54BBI	Unemployment Comp. Fraud,	2
		Conspiracy, Loss of \$25K or Less	ATTEMPTS
	421.54BIIA	Unemployment Comp. Fraud,	MISD
	721.57DH/	False Statmnt/Misrep. \$1K to \$25K	
ŀ	421.54BIIB	Unemployment Comp. Fraud,	ATTEMPTS 2
	741.J4DIID		_
	422 2402	False Statmnt/Misrep. over \$25K	ATTEMPTS
	432.2182	Gambling Activities - Felony	10
	10/ 1/101	Violations	ATTEMPTS
	436.16131	Alcohol - Furnishing Place for	MISD
		Consideration (1 Yr Felony)	ATTEMPTS
	436.17011-A	Alcohol - Sell/Furnish to Minor	MISD
			ATTEMPTS
	436.17031A	Alcohol - Purchase/Consume/	MISD
		Possess by Minor	ATTEMPTS
	436.17031B	Alcohol - Purchase/Consume/	MISD
		Possess by Minor - 2nd Offense	ATTEMPTS
	436.17031C	Alcohol - Purchase/Consume/	MISD
		Possess by Minor - 3rd+ Offense	ATTEMPTS
	436.19092-A	Alcohol - Licensee/Clerk - Sell/Furnish	
	750.17072-A	to Minor	
	126 10122 B		ATTEMPTS 1
	436.19132-B	Alcohol - Allowing Consumption in	1
		Unlicensed Commercial Establishment	
	438.41	Usury	5
			ATTEMPTS

DISPOSITIONS					
			Jail/		
Total	Prison ¹	Jail		Probation ²	Other ³
38,744	9,419	8,765	12,476	7,623	461
	24%	23%	32%	20%	1%
34,987	9,076	7,793	11,371	6,331	416
3,757	343	972	1,105	1,292	45
_					
1				1	
1		1			
ı		'			
3		1	2		
3		'			
1		1			
'		'			
7		1	2	3	1
,		'		٦	'
54	1	19	18	16	
15	'	5	5	5	
6			2	2	2
O				_	2
123	3	19	34	66	1
25	3	4	12	6	3
25		-	12	0	3
1			1		
9			7	2	
ŕ			,	_	
1				1	
·				· I	
1				1	
2			2		
3			2	1	
1			1		
5			2	3	
4		1		3	
5				5	
2		1		1	
2			2		
11		3	6	2	
56	2	10	20	16	8
8		1	3	4	
5		2	2	1	
1					1
1			1		
1				1	
particular type of crime. They may or may not be in					

2013 Criminal Court Dispositions by Offense and Type of Disposition — Non-Assaultive Offenses

Page 6 of 20

	GF	RAND TOTAL
		%
	,	/IOLATIONS
	`	ATTEMPTS
Compiled Laws	s Offense M	Max. Penalty
Compiled Laws		
445.4082	Second Hand Dealer - Buy/Sell	5
	Stolen Scrap Metal	ATTEMPTS
445.4332	Buy/Sell Stolen Non Ferrous	5
	Metals - 1st Offense	ATTEMPTS
445.4831	Precious Gem/Metal - Doing Business	2
	w/o Registration	ATTEMPTS
445.4871	P. Gem/Metal D. Act - Fail Record	MISD
	Material Matter - Misd.	ATTEMPTS
445.489	P. Gem/Metal D. Act - Fraud/Illegal	2
. 10. 107	Purchase	_
115 45		ATTEMPTS
445.65	Identity Theft	5
445 754	11 W TI 6 0 100	ATTEMPTS
445.65A	Identity Theft - Second Offense	10
		ATTEMPTS
445.65B	Identity Theft - Third Offense	15
		ATTEMPTS
445.67	Identity Theft - Obtain/Possess/	5
	Transfer ID w/ Intent	ATTEMPTS
445.67-B	Personal Identifying Information - Obta	
110107 5	w/ Intent to Commit Identity Theft-3rd	ATTEMPTS
445.72B	Identity Theft - Misrepresent Security	
443.720	Breach	
454 2500		ATTEMPTS
451.2508	Securities Act - General Violations	10
		ATTEMPTS
462.273	Trains - Trespass on Tracks	MISD
		ATTEMPTS
484.16052	Emergency 911 Service,	MISD
	Unauthorized	ATTEMPTS
484.16053	Emergency 911 Service,	2
	Unauthorized - 2nd+ Offense	ATTEMPTS
500.3102	Motor Vehicle - Operating w/o	MISD
_00.0.02	Security Security	
500.45111	Insurance - Fraudulent Acts	ATTEMPTS 4
500.45111	modrance - Fraudulent Acto	.
F00 4F440	Income and Control of the control of	ATTEMPTS
500.45112	Insurance Fraud - Conspiracies	10
		ATTEMPTS
565.371	Real Property - Record Fraud	3
	Conveyance	ATTEMPTS
570.111010C	Contractor - False Sworn Statements,	5
	\$1K - <\$20K	ATTEMPTS
570.152	Contractor - Fraudulent Use	3
	of Building Contract Fund	ATTEMPTS
600.2907A2	Real Property - Encumber w/o Lawful	3
500.2707A2		
(00.2050	Cause Paragral	ATTEMPTS
600.2950	Domestic Violence - Personal	MISD
	Protection Order	ATTEMPTS
722.151B	Children - Harboring Runaways	MISD
		ATTEMPTS

	DISPOSITIONS					
				Jail/		
To		Prison ¹	Jail		Probation ²	Other ³
38,	744	9,419	8,765	12,476	7,623	461
		24%	23%	32%	20%	1%
	987	9,076	7,793	11,371	6,331	416
3,	757	343	972	1,105	1,292	45
	3		1	1	1	
-	21	0	0		9	
	31 34	8 2	8 4	6	19	
_	1		4	7	19	
	1		1		'	
-	4		2		2	
	4		2			
	1			1		
	'			'		
	385	101	52	122	108	2
	20	3	5	9	3	
	3	2		1		
	Ū	_		·		
	1				1	
	·					
	27	13	2	5	7	
	1		1			
	1	1				
	•					
	1		1			
	•					
	6	4				2
	2		1		1	
	1		1			
	2		2			
	26		11	8	1	6
	12	1	2	5	4	
	4			3	1	
	6	2		2	2	<u> </u>
	1			1		
	2	1	1			
	1				1	
	3		1	1		1
	1				1	
	1				1	
	1		1			
	1		1			
	particular type of crime. They may or may not be in					

2013 Criminal Court Dispositions by Offense and Type of Disposition — Non-Assaultive Offenses

Page 7 of 20

		GR	RAND TOTAL
			%
		\	/IOLATIONS
			ATTEMPTS
	Compiled Laws	Offense N	lax. Penalty
	722.6335B	Child Abuse - Intentional False	VAR
		Report Felony	ATTEMPTS
	750.110	Breaking & Entering - Bldg.	15
		w/ Intent	ATTEMPTS
	750.110-A	Breaking & Entering - Unoccupied	10
		Bldg. w/ Intent	ATTEMPTS
	750.110A3	Home Invasion - 2nd Degree	15
	7001110710	Tieme mudelem Zna Beg. ee	ATTEMPTS
	750.110A4	Home Invasion - 3rd Degree	5 5
	. 55.110/17		ATTEMPTS
	750.111	Breaking & Entering - Entry w/o	ATTEMPTS 5
	750.111		- 1
	750.113	Breaking, w/ Intent Breaking & Entering - Coin Box	ATTEMPTS MISD
	750.115	Breaking & Entering - Con Box	
	750 115	Describes a Cottonian III-nal Cotton	ATTEMPTS
	750.115	Breaking & Entering - Illegal Entry	MISD
		w/o Owner's Permission/Denied	ATTEMPTS
	750.115A	Illegal Entry (w/o Owners Permission)	
			ATTEMPTS
	750.116	Burglar's Tools - Possess	10
			ATTEMPTS
	750.117	Public Officer - Bribery	4
			ATTEMPTS
	750.118	Public Officer - Accepting Bribe	10
			ATTEMPTS
	750.1227A	Witness - Bribe/Intimidate/	4
		Interfere	ATTEMPTS
Ī	750.131	Check - Non-Sufficient Funds	2
			ATTEMPTS
	750.1313A1	Check - Non-Sufficient Funds,	MISD
		Less than \$100	ATTEMPTS
	750.1313B1	Check - Non-Sufficient Funds,	1
		\$100 - <\$500	ATTEMPTS
	750.1313B2	Check - Non-Sufficient Funds,	2
		\$100 - <\$500 - 3rd+ Offense	ATTEMPTS
	750.1313C	Check - Non-Sufficient Funds,	2
		\$500 or more	ATTEMPTS
	750.131A	Check - No Account or	2
	, 50. 15 IA	Non-Sufficient Funds	
	750.131A1	Check - No Account	ATTEMPTS 2
	730.131A1	CHECK - NO ACCOUNT	
	750 121 42	Check - Non-Sufficient Funds,	ATTEMPTS
	750.131A2	, ,	2
	750 40545	Three w/in 10 days	ATTEMPTS
	750.135A2A	Child Abuse - Leaving Child	MISD
		Unattended in Vehicle	ATTEMPTS
	750.136C	Children - Transfer or Acquire Custody	/ 10
		for Consideration	ATTEMPTS
	750.138	Custody - Interfere w/ Legal Custody	MISD
		of Juvenile	ATTEMPTS

	DISPOSITIONS					
				Jail/		
Total		Prison ¹	Jail		Probation ²	Other ³
38,74	14	9,419	8,765	12,476	7,623	461
		24%	23%	32%	20%	1%
34,98		9,076	7,793	11,371	6,331	416
3,75	57	343	972	1,105	1,292	45
	1			1		
1,81	11	689	289	575	253	5
26	60	56	59	85	60	
	1	1				
	8		2	4	2	
2,04	17	1,053	199	533	261	1
15	54	52	30	35	37	
	46	119	113	237	77	
	18	4	12	24	8	
	34	51	20	51	62	
3	35	2	7	5	21	
	2				2	
	9		2	1	6	
		_				
11	16 5	1	53 4	18	40 1	4
1,4	58	59	23	48	36	2
	15	1	9	2	3	2
	7	1	3		3	
	2		1	1		
	1			1		
	22	13	1	0		
	22 10	13	1 3	8 5	2	
	1		3	1	2	
	<u>'</u>			'		
	9		5		4	
2	28		8	7	12	1
	1			1		
	1			1		
10)2	11	18	40	24	1
10		''	18	48	24	'
	3			1	2	
	3		1		2	
16	59	18	63	65	21	2
	28		7	3	16	2
Ę	51	3	16	26	6	
	2		2			
	1		1			
	1			1		
	1			1		

2013 Criminal Court Dispositions by Offense and Type of Disposition — Non-Assaultive Offenses

Page 8 of 20

		GRAND TOTAL
		%
		VIOLATIONS
		ATTEMPTS
Compiled La	ws Offense	Max. Penalty
750.145P1	Vulnerable Adult - Caregiver	2
750.14581		
750 1470	Commingle Funds/Obstruct Inv.	ATTEMPTS
750.147B	Ethnic Intimidation	2
		ATTEMPTS
750.157A	Compounding Offenses	5
		ATTEMPTS
750.157AB	Conspiracy - Gamble Illegally	5
		ATTEMPTS
750.157N1	Financial Transaction Device -	4
	Steal/Retain w/o Consent	ATTEMPTS
750.157N2	Financial Transaction Device -	4
	Possess Fraudulent One	ATTEMPTS
750.157P	Financial Transaction Device -	4
	Possess w/ Intent to Use/Sell	ATTEMPTS
750.157Q	Financial Transaction Device -	4
	Illegal Sale/Use	ATTEMPTS
750.157R	Financial Transaction Device -	4
	Forge/Alter/Counterfeit	ATTEMPTS
750.157S1A		MISD
	Use Revoked/Cancelled to Obt	ATTEMPTS
750.157S1C		2
	Obtain Goods \$500 or More	ATTEMPTS
750.157U	Financial Transaction Device -	4
	Overcharge	ATTEMPTS
750.157V	Financial Transaction Device -	4
	False ID	ATTEMPTS
750.157W1 <i>A</i>	A Financial Trans. Device - Fraud	MISD
	Withdraw/Transfer, <\$200	ATTEMPTS
750.157W1E	, · ·	1
, , , , , , , , , , , , , , , , , , , ,	Withdraw/Transfer, \$200 - <\$1K	ATTEMPTS
750.157W10		7.11EWI 15
, , , , , , , , , , , , , , , , , , , ,	Withdraw/Transfer, \$1K - <\$20K	ATTEMPTS
750.15911	Criminal Enterprise - Conduct	20
700110711	Granina Zirici pries Geriadet	ATTEMPTS
750.15912	Criminal Enterprise - Acquire/Mair	
730.13712	orninal Enterprise Medali e/Mail	ATTEMPTS
750.15913	Criminal Enterprise -	20
750.15715	Racketeering Proceeds	
750.159I4-A		ATTEMPTS 20
730.13714-7	Conspiracy	
750.160	Dead Bodies - Disinterment	ATTEMPTS 10
7.50.100	and Mutilation	
750.161		ATTEMPTS
750.101	Desertion/Abandon/Non-Support	3
750 145	Child Support Fail to Pay	ATTEMPTS 4
750.165	Child Support - Fail to Pay	
750 1/7	Disordarly Person	ATTEMPTS
750.167	Disorderly Person	MISD
		ATTEMPTS

	DISPOSITIONS					
				Jail/		
	Total	Prison ¹	Jail	Probation ²	Probation ²	Other ³
	38,744	9,419	8,765	12,476	7,623	461
		24%	23%	32%	20%	1%
	34,987	9,076	7,793	11,371	6,331	416
	3,757	343	972	1,105	1,292	45
	1			1		
	10 5	3	2	5	2	
	13	5	1	4	3	
	1				1	
	1,165	206	330	432	193	4
-	52	1	17	20	13	1
	113 4	3	30	51 2	28	1
-	148	36	22	45	1 44	1
	29	1	11	14	3	ı ı
	391	70	104	127	89	1
	48	1	17	20	9	1
	11	4	2	3	2	
	1			1		
	2		2			
	2			1	1	
	12	3	4	3	2	
	2			1		1
	1				1	
	1				1	
	4		3		1	
	18	1	3	8	6	
	6			2	4	
	38 5	27 2	1 1	6 2	2	2
	3	2	1			1
	1	1				
	3	2		1		
	5	3			2	
	15	3	5	3	4	
	2		2	, s	4	
	1,131	64	216	436	411	4
	128	3	22	57	45	1
	12		5	2	5	
				<u> </u>		

2013 Criminal Court Dispositions by Offense and Type of Disposition — Non-Assaultive Offenses

Page 9 of 20

		GR	AND TOTAL
			%
		V	IOLATIONS
		V	ATTEMPTS
	Compiled Laws	Offense M	lax. Penalty
-			
	750.1671A	Disorderly Person - Non-Support	MISD
-			ATTEMPTS
	750.1671B	Disorderly Person - Common Prostitute	e MISD
			ATTEMPTS
	750.1671C	Disorderly Person - Window Peeper	MISD
			ATTEMPTS
	750.1671DB	Disorderly Person - Illegal Occupation	MISD
			ATTEMPTS
	750.1671E	Disorderly Person - Drunk	MISD
		-	ATTEMPTS
	750.1671J	Disorderly Person - Loitering about	MISD
		Illegal Business	ATTEMPTS
	750.1671L	Disorderly Person - Jostling	MISD
	750.1071L	Disorderry refsort - Josting	
ŀ	750 470	Distribuis at the Deces	ATTEMPTS
	750.170	Disturbing the Peace	MISD
-			ATTEMPTS
	750.174-B	Embezzlement - Agent or Trustee,	10
_		Over \$100	ATTEMPTS
	750.1742	Embezzlement - Less Than \$200	MISD
			ATTEMPTS
	750.1743A	Embezzle - Agent or Trustee	1
		\$200 - <\$1K	ATTEMPTS
	750.1744A	Embezzle - Agent or Trustee,	5
		\$1K - <\$20K	ATTEMPTS
	750.1744B	Embezzle - Agent or Trustee,	5
		\$200 - <\$1K - 2nd+ Offense	ATTEMPTS
	750.1744C	Embezzle - \$200 - <\$1K from	5
		Non-Profit or Charity	ATTEMPTS
	750.1745A	Embezzle - Agent or Trustee,	10
	. 55.17 15/1	\$20K - <\$50K	ATTEMPTS
	750.1745B	Embezzle - Agent or Trustee.	10
	730.17430	3	
	750 17450	\$1K - <\$20K - 3rd + Offense	ATTEMPTS 10
	750.1745C	Embezzle - \$1K - <\$20K from	10
	750 47	Non-Profit or Charity	ATTEMPTS
	750.1746	Embezzle - \$50K - <\$100K	15
			ATTEMPTS
	750.1747	Embezzlement - \$100K or More	15
			ATTEMPTS
	750.174A	Embezzlement - From Vulnerable Adult	10
			ATTEMPTS
	750.174A2	Embezzlement - From Vulnerable Adult,	
		Less than \$200	ATTEMPTS
	750.174A3A	Embezzlement - From Vulnerable Adult,	
	. 30 17.07	\$200 - <\$1K	
	750.174A4A	Embezzlement - From Vulnerable Adult,	ATTEMPTS 5
	750.174A4A		
	750 474454	\$1K - <\$20K	ATTEMPTS
	750.174A5A	Embezzlement - From Vulnerable Adult,	
		\$20K or More	ATTEMPTS

DISPOSITIONS					
			Jail/		
Total	Prison ¹	Jail		Probation ²	Other ³
38,744	9,419	8,765	12,476	7,623	461
	24%	23%	32%	20%	1%
34,987	9,076	7,793	11,371	6,331	416
3,757	343	972	1,105	1,292	45
5		3	1		1
2		2			
1		1			
2		1		1	
			_	_	_
34 1		21	3	8 1	2
13		5	2	5	1
16		4	4	5	3
67		25	10	24	8
1		1			
3		3			
65		13	18	30	4
201	24	2/	104	100	- 1
281	21	26	124	109	1
59	5	13	24	17	
2			1	1	
3			2	1	
44	3	5	24	11	1
3	1			2	
1				1	
16		2	8	6	
2			1	1	
27	6	1	13	7	
1				1	
34	14		10	9	1
1				1	
2		1	1		
5		1		3	1
34	6	3	13	12	
4		1	2	1	
7	1	1	3	2	
particular	tune of ori	mo Thou		L pot bo in	

2013 Criminal Court Dispositions by Offense and Type of Disposition — Non-Assaultive Offenses

Page 10 of 20

			GRAND TOTAL
			%
			VIOLATIONS
	0	055	ATTEMPTS
	Compiled Laws		Max. Penalty
	750.175	Embezzle - Public Official,	10
		Over \$50	ATTEMPTS
	750.176	Embezzle - Administrator/Executor/	10
		Guardian	ATTEMPTS
	750.180	Embezzle - Financial Institutions	20
			ATTEMPTS
	750.183-A	Escape - Aiding Prisoner - Felony	7
	700.100 71	2.50ape 7.taning 1.115onier 1.616riy	
	750.186A	Escape - Juvenile Facility	ATTEMPTS 4
	730.160A	escape - Juvernie Facility	•
	=== :		ATTEMPTS
	750.193	Escape - Prison	5
			ATTEMPTS
	750.1951	Escape - From Misdemeanor Jail	2
		Sentence	ATTEMPTS
	750.1952	Escape - From Felony Jail	4
		Sentence	ATTEMPTS
-	750.1971	Escape - Awaiting Trial for	2
	750.1771	Misdemeanor	
-	750 4070		ATTEMPTS
	750.1972	Escape - Awaiting Trial for	4
		Felony	ATTEMPTS
	750.197A	Escape - Lawful Custody	1
			ATTEMPTS
	750.1993	Harboring Felons	4
			ATTEMPTS
	750.199A	Bond - Abscond or Forfeit	4
			ATTEMPTS
-	750.200L	Harmful Substance/Device - Person	5
	730.200L		-
-	750.045	Falsely Exposed	ATTEMPTS
	750.215	False Personation of Public Officer	MISD
			ATTEMPTS
	750.2153	Impersonate Peace Officer to	4
		Commit Crime	ATTEMPTS
	750.216A	Law Enforcement Badges - Unlawful	MISD
		Possession	ATTEMPTS
	750.216B	Law Enforcement Emblem/Insignia/IE	
		Unlawfully Wearing/Displaying	ATTEMPTS
	750.217		
	130.217	Obstruct Officer By Disguise	1
		<u> </u>	ATTEMPTS
	750.218	False Pretenses w/ Intent to	10
		Defraud	ATTEMPTS
	750.218-B	False Pretenses - Over \$100	10
			ATTEMPTS
	750.2183	False Pretenses - Less Than \$200	MISD
			ATTEMPTS
	750.2183-B	False Pretenses - Less Than \$200 -	MISD
	, JU.Z 10J-D		
	750 04004	2nd Offense	ATTEMPTS
	750.2183A	False Pretenses - \$200 - <\$1K	1
			ATTEMPTS

DISPOSITIONS						
			Jail/			
Total	Prison ¹	Jail	Probation ²	Probation ²	Other ³	
38,744	9,419	8,765	12,476	7,623	461	
	24%	23%	32%	20%	1%	
34,987	9,076	7,793	11,371	6,331	416	
3,757	343	972	1,105	1,292	45	
-7			.,	.,		
8		1	3	4		
0		'	3	4		
2		2				
6	3	1	1	1		
3			2	1		
1	1					
7	3	1	3			
	l .	'	l			
2	1		1			
6	5			1		
7		2	4	1		
6	2	3	1			
1			1			
3		2	1			
5		_	'			
	7			1		
8	7			1		
1			1			
11		7	3	1		
2		1		1		
5			4	1		
7		3	3	1		
53	16	21	15	1		
21	5	8	8			
1	5	U	1			
1			l '			
		_	_			
2		1	1			
17	14	1	1	1		
1	1					
2		1	1			
1		1				
'		'				
1		1				
3				3		
3			3			
9			1	8		
1			1			
		4	'			
1		1				
80		11	16	52	1	
3		2		1		
	type of cri			v not he ir		

2013 Criminal Court Dispositions by Offense and Type of Disposition — Non-Assaultive Offenses

Page 11 of 20

			GRAND TOTAL
			%
			VIOLATIONS
			ATTEMPTS
	Compiled Laws	o Offense	Max. Penalty
ľ	750.2184A	False Pretenses - \$1K - <\$20K	5
	750.2104A	Taise Freterises - \$TK - \\$ZUK	
-	750 04040	F-1 D	ATTEMPTS
	750.2184B	False Pretenses - \$200 - <\$1K -	5
-		2nd+ Offense	ATTEMPTS
	750.2185A	False Pretenses - \$20K or More	10
			ATTEMPTS
	750.2186A	False Pretenses - \$5K - <\$100K	15
			ATTEMPTS
	750.21871A	False Pretenses - \$100,000 or More	20
			ATTEMPTS
	750.219A2C1	Telecommunications - Avoid Paymen	nt, 5
		\$1K - < \$20K	ATTEMPTS
	750.219E	Financial Institution - Unauthorized	4
	. 55.2.72	Credit Application	ATTEMPTS
	750.219F	Financial Institution - Forward	ATTEMPTS 4
	750.219F		
-	750 0044 4	Unauthorized Credit App	ATTEMPTS
	750.2241-A	Weapons - Dangerous Weapon,	5
		Misc.	ATTEMPTS
	750.2241-B	Weapons - Dangerous Weapon,	5
		Gas Ejecting Device	ATTEMPTS
	750.224A	Weapons - Taser, Possession or Sale	4
		Taser	ATTEMPTS
	750.224B	Weapons - Firearms, Short-Barrel	5
		Shotgun/Rifle	ATTEMPTS
	750.224F	Weapons - Firearms, Possession by	5
		Felon	ATTEMPTS
	750.226	Weapons - Dangerous Weapon,	5
		Carry w/ Unlawful Intent	ATTEMPTS
	750.226A	Weapons - Switchblade, Possession	1
	, 50.220A	·	ATTEMPTO
	750 227	or Sale	ATTEMPTS
	750.227	Weapons - Carry Concealed	5
	750.00-5		ATTEMPTS
	750.227B	Weapons - Felony Firearm	10
			ATTEMPTS
	750.227B-A	Weapons - Felony Firearm	2
			ATTEMPTS
	750.227B-B	Weapons - Felony Firearm -	5
		2nd Offense	ATTEMPTS
	750.227B-C	Weapons - Felony Firearm -	10
		3rd Offense	ATTEMPTS
	750.227C	Weapons - Firearms, Possess	2
	. 55.2275	Loaded in Vehicle	
	750 2270		ATTEMPTS
	750.227D	Weapons - Firearms, Improper	MISD
	750.000	Possession in Vehicle	ATTEMPTS
	750.230	Weapons - Firearms, Alter ID	2
		Marks	ATTEMPTS
	750.232	Weapons - PawnBroker Accepting	MISD
		Pistols	ATTEMPTS

	DISPOSITIONS					
•			<i>D101 00</i>	Jail/		
	Total	Prison ¹	Jail	l	Probation ²	Other ³
	38,744	9,419	8,765	12,476	7,623	461
		24%	23%	32%	20%	1%
	34,987	9,076	7,793	11,371	6,331	416
	3,757	343	972	1,105	1,292	45
	186	48	26	59	52	1
	16	2	4	6	4	
	4	3	1			
	37	0	1	21	7	
	5	8 2	1	1	1	
	4		1	3	'	1
	7					'
	1			1		
	·			· ·		
	1				1	
	7		3	3	1	
	2			2		
	1			1		
	79	8	18	39	13	1
	14	1	4	5	4	
	1	1				
	44	6	10	13	15	1
	12 68	18	10	20	7 19	1
	2	10	10	1	17	'
·	956	485	125	180	143	23
	14	2	5	6	1	20
	86	49	5	21	11	
	4			2	2	
	26		9	8	4	5
	1,439	321	244	411	451	12
	767	20	128	76	539	4
	1			1		
	1,615	1,541	3	12	53	6
	4	44,		2	2	
	117	114			3	
	8	8				
	0	0				
	68	4	14	31	17	2
	15		2	1	11	1
	17		11	6		-
	1			1		
	5		3	1	1	
	1			1		
	1				1	
			me They r			

2013 Criminal Court Dispositions by Offense and Type of Disposition — Non-Assaultive Offenses

Page 12 of 20

		GRAND TOTAL
		%
		VIOLATIONS
0	055	ATTEMPTS
Compiled Laws		Max. Penalty
750.232A1	Weapons - Firearms - Purchasing v	
750,00040	License	ATTEMPTS
750.232A3	Weapons - Firearms, False	4
750 0040	Application	ATTEMPTS
750.234D	Weapons - Firearms, Possess on	MISD
750 0045	Restricted Premises	ATTEMPTS
750.234E	Weapons - Firearms - Brandishing	MISD
750 00744	in Public	ATTEMPTS
750.237A1	Weapon - Free School Zones,	5
750 22742	General Felony Violations	ATTEMPTS
750.237A2	Weapon - Free School Zones,	MISD
750 2442	General Misdemeanor	ATTEMPTS
750.2412	Fireman - Disobeying Order of	MISD
750.040	Command Officer	ATTEMPTS
750.248	Forgery	14
750.0404		ATTEMPTS
750.248A	Financial Transaction Device -	4
750.0400	Utter & Publish	ATTEMPTS
750.248B	Forgery of a Document Affecting	14
	Real Property	ATTEMPTS
750.249	Utter & Publish	14
750 0404	Figure 1-1 Transcration Device	ATTEMPTS
750.249A	Financial Transaction Device -	4
750.250	Forge State Wormant	ATTEMPTS
750.250	Forge State Warrant	7
750.051	Farma Dank Billa/Dramicaans	ATTEMPTS
750.251	Forge Bank Bills/Promissory	7
750.050	Notes	ATTEMPTS
750.252	Utter & Publish - Possess	/
750.050	Counterfeit Note w/ Intent	ATTEMPTS
750.253	Utter & Publish - Counterfeit	5
750.054	Bills/Notes	ATTEMPTS
750.254	Utter & Publish - Possess	5
750.055	Counterfeit Bank/State/Bills	ATTEMPTS
750.255	Counterfeiting - Possess Tools	10
750.270	Countonfoiting C-i/D	ATTEMPTS
750.260	Counterfeiting - Coins/Possess	LIFE
750 241	5 or more	ATTEMPTS
750.261	Counterfeiting - Coins/Possess	10
750 2/2/2)	Less than 5	ATTEMPTS
750.263(3)	Counterfeiting - Deliver/Possess -	5
750.2722	5 Year Felony	ATTEMPTS
750.2632	Counterfeiting - Deliver/Possess w/	
750.0700	False ID Mark	ATTEMPTS
750.2633	Counterfeiting - Deliver/Possess w/	
750 0775	False ID Mark - Felony	ATTEMPTS
750.277D	Firearms, Transporting Unsecured	MISD
		ATTEMPTS

	DISPOSITIONS					
				Jail/		
	Total	Prison 1	Jail	Probation ²	Probation ²	Other ³
Г	38,744	9,419	8,765	12,476	7,623	461
		24%	23%	32%	20%	1%
	34,987	9,076	7,793	11,371	6,331	416
	3,757	343	972	1,105	1,292	45
	85		6		76	3
	1				1	
	1			1		
	•			·		
	1				1	
	•					
	41		14	8	16	3
	41		14	0	10	3
	3			1	2	
	3			'	2	
H	,		2	1	2	
	6		2	1	3	
_			_			
	1		1			
	232	60	26	101	45	
	23	1	5	15	2	
	8	1		4	3	
	1				1	
	1				1	
	1,486	340	356	483	303	4
	223	12	80	63	68	
	1		1			
	1				1	
	1		1			
	1		1			
	2		1	1		
	4	1	2		1	
	7	'	2		'	
	58	7	22	21	8	
	10		22		4	
	10			6	4	
			1			
	1	1	1	1		
	ı	'				
	3	1	2		_	
	3			1	2	
	11	2	2	3	4	
	3		2		1	
	1			1		
	2		1		1	
	1				1	
	1				1	
	1		1			

2013 Criminal Court Dispositions by Offense and Type of Disposition — Non-Assaultive Offenses

Page 13 of 20

			GRAND TOTAL
			%
			VIOLATIONS
			ATTEMPTS
	Compiled Laws	s Offense	Max. Penalty
ŀ			
	750.279	Fraud - Dispose of Exhausted	4
-		Property	ATTEMPTS
	750.280	Fraud - Common Law	10
			ATTEMPTS
	750.282-B	Public Utility - Fraudulent Use,	4
		Over \$500	ATTEMPTS
	750.282B	Public Utility - Fraudulent Use,	4
		Over \$500	ATTEMPTS
	750.285	Obtain Personal Identity Info	5
	730.203	w/o Permission	
	750.292		ATTEMPTS 4
	750.292	Innkeeper - Defrauding	•
		- 10: : -	ATTEMPTS
	750.300A1B	Food Stamps - Fraud, Greater	5
		than \$250-<\$1K	ATTEMPTS
	750.300A1C	Food Stamps - Fraud Over \$1K	10
			ATTEMPTS
	750.302-A	Gambling House - Keeping	MISD
		3 1 3	ATTEMPTS
ľ	750.356-A	Larceny - Over \$100	5
	700.000 70	(obsolete)	ATTEMPTS
ŀ	750.3562A	Larceny - \$20K or More	10
	750.5502A	Larcerry - \$20K or More	
ŀ	750.05704		ATTEMPTS
	750.3563A	Larceny - \$1K - <\$20K	5
			ATTEMPTS
	750.3563B	Larceny - \$200 - <\$1K -	5
		2nd+ Offense	ATTEMPTS
	750.3564A	Larceny - \$200 - < \$1K	1
			ATTEMPTS
	750.3564B	Larceny - Less Than \$1K -	MISD
		2nd+ Offense	ATTEMPTS
	750.3565	Larceny - Less Than \$200	MISD
	. 55.5555	20.00mg 2000 man \$200	
	750 2544	Larceny - From Motor Vehicle	ATTEMPTS 10
	750.356A	Larcerry - From Motor Venicle	10
	750.057.44		ATTEMPTS
	750.356A1	Larceny - From Motor Vehicle	5
			ATTEMPTS
	750.356A2A	Breaking & Entering - Vehicle/Semi	- MISD
		Trailer/House Trailer, <\$200	ATTEMPTS
	750.356A2B1	Breaking & Entering - Vehicle/Semi	- 1
		Trailer/House Trailer, \$200 - <\$1K	ATTEMPTS
	750.356A2C1	Breaking & Entering - Vehicle/Semi	
		Trailer/House Trailer, \$1K - <\$20K	ATTEMPTS
	750.356A2D1	Breaking & Entering - Vehicle/Semi	
	730.330AZDT		
ŀ	750.05/40	Trailer/House Trailer, \$20K or More	ATTEMPTS
	750.356A3	Breaking & Entering - Vehicle Semi	
		Trailer/House Trailer, w/ Damage	ATTEMPTS
	750.356B	Breaking & Entering - Coin	4
		Telephone	ATTEMPTS

DISPOSITIONS					
			Jail/		
Total	Prison ¹	Jail		Probation ²	Other ³
38,744	9,419	8,765	12,476	7,623	461
	24%	23%	32%	20%	1%
34,987	9,076	7,793	11,371	6,331	416
3,757	343	972	1,105	1,292	45
1				1	
2			1	1	
2			2	_	
6			1	5	
-					
5		4	1	4	
5		1	2	2	
2		1	1		
1		1	1	1	
4		2	1	1	
4		1	1	2	
1		1	'	۷ ا	
1					1
6		3	3		'
1				1	
1		1			
·		·			
42	19	1	15	7	
2	1	1			
362	90	63	133	75	1
51	5	9	28	8	1
14	5	2	6	1	
284	2	100	85	83	14
6		2	1	3	
2		2			
89	1	42	21	16	9
1		1			
5	1	1	2	1	
2	1			1	
730	127	190	273	139	1
73	7	19	32	15	
77	1	50	20	6	
1		1			
24		10	10	4	
37	8	6	17	6	
4			2	2	
1		1			
191	47	46	59	33	6
25	2	10	6	7	
1				1	
particular type of crime. They may or may not be in					

2013 Criminal Court Dispositions by Offense and Type of Disposition — Non-Assaultive Offenses

Page 14 of 20

		(GRAND TOTAL
			%
			VIOLATIONS
			ATTEMPTS
	Compiled Laws	s Offense	
ŀ	Compiled Laws		Max. Penalty
	750.356C	Retail Fraud - 1st Degree	5
			ATTEMPTS
	750.356D	Retail Fraud - 2nd Degree	1
			ATTEMPTS
	750.356D4	Retail Fraud - 3rd Degree	MISD
		Ğ	ATTEMPTS
	750.357	Larceny from Person	10
	750.557	Larcerry Horri Ferson	
ŀ	750 0575		ATTEMPTS
	750.357B	Weapons - Firearms - Larceny	5
			ATTEMPTS
	750.359	Larceny - From Vacant Building	MISD
			ATTEMPTS
	750.360	Larceny in Building	4
		, c	ATTEMPTS
	750.360A2A	Theft Detection Device - Deactivate.	
	750.500AZA		
-	7500/0405	Remove	ATTEMPTS
	750.360A2B	Theft Detection Device - Deactivate	/ 4
		Remove - 2nd Offense	ATTEMPTS
	750.3622A	Larceny by Conversion,	10
		\$20K or More	ATTEMPTS
	750.3623A	Larceny by Conversion,	5
		\$1K - <\$20K	ATTEMPTS
	750.3623B	Larceny by Conversion,	5
	730.30235	\$200 - <\$1K - 2nd+ Offense	
-	750 2/244		ATTEMPTS
	750.3624A	Larceny by False Personation,	MISD
-		\$200 - <\$1K	ATTEMPTS
	750.3625	Larceny by Conversion, Less than	MISD
		\$200	ATTEMPTS
	750.362A2A	Fail to Return Rented Property,	10
		\$20K or More	ATTEMPTS
	750.362A3A	Fail to Return Rented Property,	5
	. 55.552/10/1	\$1K - <\$20K	ĭ
	750.362A4A	Failure to Return Rented Property -	ATTEMPTS MISD
	700.302A4A	, ,	
	7500/55	1 Year Misd.	ATTEMPTS
	750.362AA	Fail to Return Rented Property,	2
		Over \$100 (Obsolete)	ATTEMPTS
	750.3633A	Larceny by False Personation,	5
		\$1K - <\$20K	ATTEMPTS
	750.3634A	Larceny by False Personation,	MISD
		\$200 - <\$1K	ATTEMPTS
	750.3673A	Larceny - Trees & Shrubs,	5
	700.3073A	•	
		\$1K - <\$20K	ATTEMPTS
	750.377A	Malicious Destruction Pers. Prop.	10
			ATTEMPTS
	750.377A1A1	Malicious Destruction Pers. Prop.,	10
		\$20K Or More	ATTEMPTS
	750.377A1B1	Malicious Destruction Pers. Prop.,	5
		\$1K - <\$20K	
		Ψ ΓΚ ΑΨΕΟΙΚ	ATTEMPTS

	DISPOSITIONS					
			Jail/			
Total	Prison 1	Jail	l	Probation ²	Other ³	
38,744	9,419	8,765	12,476	7,623	461	
	24%	23%	32%	20%	1%	
34,987	9,076	7,793	11,371	6,331	416	
3,757	343	972	1,105	1,292	45	
1,409	479	340	405	182	3	
88	15	28	28	15	2	
190		108	45	34	3	
111		F.0	2.4	22	4	
111		53	34	23	1	
360	120	1 54	123	62	1	
37	9	7	123	10	'	
215	69	47	63	34	2	
3	07	2	1	34	2	
7		3	3	1		
· ·				'		
2,235	377	550	904	391	13	
473	29	151	205	83	5	
20	1	11	1	3	4	
2	1		1			
14	8	1	3	2		
78	17	12	25	21	3	
8	1	3	1	2	1	
3	3					
8		2	3	3		
		2				
3		3				
2	1			1		
2	'			'		
21	4	1	6	10		
5		1	1	2	1	
10		1	2	5	2	
1		·	_	1	_	
1				1		
3	1		2			
2				2		
1			1			
2		2				
6	1	1	4			
21/	40	22	02	49		
216 34	42 5	32 6	93 13	10		
	•	me They r		v not be in		

2013 Criminal Court Dispositions by Offense and Type of Disposition — Non-Assaultive Offenses

Page 15 of 20

		GRAND TOTAL
		%
		VIOLATIONS ATTEMPTS
Commiled Lave	Officials	
Compiled Laws		Max. Penalty
750.377A1B2	Malicious Destruction Pers. Prop.,	5
	\$200 - <\$1K - 2nd+ Offense	ATTEMPTS
750.377A1C1	Malicious Destruction Pers. Prop.,	1
	\$200 - <\$1K	ATTEMPTS
750.377A1D	Malicious Destruction Pers. Prop.,	MISD
	Under \$200	ATTEMPTS
750.377AA	Malicious Destruction Pers. Prop.	4
700.077781	Manerous Bestruction Fers. 176p.	
750.379	Malicious Destruction of Prop.,	ATTEMPTS 4
750.379	•	
750 0000	Bridges/Railroads/Locks	ATTEMPTS
750.3802A	Malicious Destruction of Bldg.,	10
	\$20K or More	ATTEMPTS
750.3803A	Malicious Destruction of Bldg.,	5
	\$1K - <\$20K	ATTEMPTS
750.3803B	Malicious Destruction of Bldg.,	5
	\$200 - <\$1K - 2nd+ Offense	ATTEMPTS
750.3804A	Malicious Destruction of Bldg.,	1
750.500471	\$200 - <\$1K	
750 20040		ATTEMPTS
750.3804B	Malicious Destruction of Bldg.,	MISD
	<\$200 - 2nd Offense	ATTEMPTS
750.3805	Malicious Destruction of Bldg.,	MISD
	<\$200	ATTEMPTS
750.380A	Malicious Destruction of Bldg.,	4
	Over \$100 (Obsolete)	ATTEMPTS
750.381	Malicious Destruction of Bldg.,	MISD
	Gates/Fences	ATTEMPTS
750.3821A	Malicious Destruction of Property	
730.302 TA	Trees, Shrubs, Crops, Grass, Soil	
750 000454		ATTEMPTS
750.3821B1	Mal. Destr. Trees/Shrubs/etc.	1
	\$200 - < \$1K	ATTEMPTS
750.3821C1	Mal. Destr. Trees/Shrubs/etc.	5
	\$1K - <\$20K	ATTEMPTS
750.383A	Malicious Destruction of Prop.,	4
	Utility Prop.	ATTEMPTS
750.3874A	Malicious Destruction of Tombs/	MISD
	Memorials	ATTEMPTS
750.3875A	Malicious Destruction of Tombs/	
/30.36/3A		5
750.000	Memorials, \$1K - <\$20K	ATTEMPTS
750.390	Malicious Annoyance by Writing	MISD
		ATTEMPTS
750.411A1A	False Report of Misdemeanor	MISD
		ATTEMPTS
750.411A1B	False Report of Felony	4
		ATTEMPTS
750.411A3A	False Report/Threat of Bomb/	4
	Harmful Device	ATTEMPTS
750.411A4A		
/30.411A4A	False Report of a Medical or	MISD
	Other Emergency	ATTEMPTS

	DISPOSITIONS					
•				Jail/		
	Total	Prison 1	Jail	Probation ²	Probation ²	Other ³
	38,744	9,419	8,765	12,476	7,623	461
		24%	23%	32%	20%	1%
	34,987	9,076	7,793	11,371	6,331	416
	3,757	343	972	1,105	1,292	45
	1	1				
	129	1	51	35	40	2
	3	·		1	2	_
	75	1	31	22	20	1
	1		1			
	1		1			
	2				2	
	10	2	1	5	2	
	3	2	'	5	3	
	101	25	9	37	29	1
	6	20	,	1	5	·
	2			1	1	
ĺ	69	3	26	8	31	1
	4			3	1	
	2			1	1	
				_	_	
	35	1	18	8	8	
	1 1		1		1	
	'				·	
	2			1	1	
	1					1
	5		1	1	1	2
				_		
	9	1	1	5	2	
	38	3	10	1 12	13	
	14	5	3	2	9	
	1		1			
	5		3	2		
	1		1			
				_		
	29		10	7	11	1
	158	17	35	51	52	3
	35	17	11	12	8	3
	29	5	6	9	9	<u> </u>
	5	1		4		
	1		1			
	narticular type of crime. They may or may not be in					

2013 Criminal Court Dispositions by Offense and Type of Disposition — Non-Assaultive Offenses

Page 16 of 20

Compiled Laws			
Compiled Laws Offense WIOLATIONS ATTEMPTS ATTEMPTS 750.411L Money Laundering - 4th Degree 2 750.411M Money Laundering - 3rd Degree 5 750.411M Money Laundering - 3rd Degree 5 750.411U Gang Membership - Assoc/Member Commit/Attempt Felony ATTEMPTS 750.413 Motor Vehicle - Unlawful Drive Away ATTEMPTS 750.414 Motor Vehicle - Unlawful Use 2 750.414A Motor Vehicle - Unlawful Use MISD ATTEMPTS 750.414A Motor Vehicle - Possess Master Key MISD ATTEMPTS 750.4152 Motor Vehicle - Conceal/Misrep. Identity to Mislead ATTEMPTS 750.4152 Motor Vehicle - Possess/Deliver - Identity to Mislead ATTEMPTS 750.4156 Motor Vehicle - Possess/Deliver - Identity to Mislead ATTEMPTS 750.422-A Perjury - Court Proceeding ATTEMPTS 750.422-B Perjury - Court Proceeding ATTEMPTS 750.422-B Perjury - Court Proceeding ATTEMPTS 750.423 Perjury - Subornation, Other Than Court Proceeding ATTEMPTS 750.424-A <			
Compiled Laws Offense WIOLATIONS ATTEMPTS ATTEMPTS 750.411L Money Laundering - 4th Degree 2 750.411M Money Laundering - 3rd Degree 5 750.411M Money Laundering - 3rd Degree 5 750.411U Gang Membership - Assoc/Member Commit/Attempt Felony ATTEMPTS 750.413 Motor Vehicle - Unlawful Drive Away ATTEMPTS 750.414 Motor Vehicle - Unlawful Use 2 750.414A Motor Vehicle - Unlawful Use MISD ATTEMPTS 750.414A Motor Vehicle - Possess Master Key MISD ATTEMPTS 750.4152 Motor Vehicle - Conceal/Misrep. Identity to Mislead ATTEMPTS 750.4152 Motor Vehicle - Possess/Deliver - Identity to Mislead ATTEMPTS 750.4156 Motor Vehicle - Possess/Deliver - Identity to Mislead ATTEMPTS 750.422-A Perjury - Court Proceeding ATTEMPTS 750.422-B Perjury - Court Proceeding ATTEMPTS 750.422-B Perjury - Court Proceeding ATTEMPTS 750.423 Perjury - Subornation, Other Than Court Proceeding ATTEMPTS 750.424-A <			
Compiled Laws Offense WIOLATIONS ATTEMPTS ATTEMPTS 750.411L Money Laundering - 4th Degree 2 750.411M Money Laundering - 3rd Degree 5 750.411M Money Laundering - 3rd Degree 5 750.411U Gang Membership - Assoc/Member Commit/Attempt Felony ATTEMPTS 750.413 Motor Vehicle - Unlawful Drive Away ATTEMPTS 750.414 Motor Vehicle - Unlawful Use 2 750.414A Motor Vehicle - Unlawful Use MISD ATTEMPTS 750.414A Motor Vehicle - Possess Master Key MISD ATTEMPTS 750.4152 Motor Vehicle - Conceal/Misrep. Identity to Mislead ATTEMPTS 750.4152 Motor Vehicle - Possess/Deliver - Identity to Mislead ATTEMPTS 750.4156 Motor Vehicle - Possess/Deliver - Identity to Mislead ATTEMPTS 750.422-A Perjury - Court Proceeding ATTEMPTS 750.422-B Perjury - Court Proceeding ATTEMPTS 750.422-B Perjury - Court Proceeding ATTEMPTS 750.423 Perjury - Subornation, Other Than Court Proceeding ATTEMPTS 750.424-A <			
Compiled Laws Offense WIOLATIONS ATTEMPTS ATTEMPTS 750.411L Money Laundering - 4th Degree 2 750.411M Money Laundering - 3rd Degree 5 750.411M Money Laundering - 3rd Degree 5 750.411U Gang Membership - Assoc/Member Commit/Attempt Felony ATTEMPTS 750.413 Motor Vehicle - Unlawful Drive Away ATTEMPTS 750.414 Motor Vehicle - Unlawful Use 2 750.414A Motor Vehicle - Unlawful Use MISD ATTEMPTS 750.414A Motor Vehicle - Possess Master Key MISD ATTEMPTS 750.4152 Motor Vehicle - Conceal/Misrep. Identity to Mislead ATTEMPTS 750.4152 Motor Vehicle - Possess/Deliver - Identity to Mislead ATTEMPTS 750.4156 Motor Vehicle - Possess/Deliver - Identity to Mislead ATTEMPTS 750.422-A Perjury - Court Proceeding ATTEMPTS 750.422-B Perjury - Court Proceeding ATTEMPTS 750.422-B Perjury - Court Proceeding ATTEMPTS 750.423 Perjury - Subornation, Other Than Court Proceeding ATTEMPTS 750.424-A <			GRAND TOTAL
Note			
Compiled Laws Offense ATTEMPTS Max. Penalty 750.411L Money Laundering - 4th Degree 2 750.411M Money Laundering - 3rd Degree 5 750.411M Gang Membership - Assoc/Member Commit/Attempt Felony ATTEMPTS 750.411 Motor Vehicle - Unlawful Drive 5 Away ATTEMPTS 750.414 Motor Vehicle - Unlawful Use 2 ATTEMPTS ATTEMPTS 750.414-A Motor Vehicle - Possess Master Key MISD ATTEMPTS ATTEMPTS 750.4152 Motor Vehicle - Possess Master Key MISD ATTEMPTS ATTEMPTS 750.4152 Motor Vehicle - Possess/Deliver - Identity to Mislead ATTEMPTS 750.4155 Motor Vehicle - Possess/Deliver - Identity to Mislead ATTEMPTS 750.4156 Motor Vehicle - Buy/Receive Part ATTEMPTS 750.422-A Perjury - Court Proceeding LIFE Capital Crime ATTEMPTS 750.422-B Perjury - Court Proceeding ATTEMPTS 750.423 Perjury - Subornation, Other Than Court Proceeding ATTE			
Compiled Laws Offense Max. Penalty 750.411L Money Laundering - 4th Degree 2 750.411M Money Laundering - 3rd Degree 5 750.411M Money Laundering - 3rd Degree 5 750.411U Gang Membership - Assoc/Member Commit/Attempt Felony ATTEMPTS 750.413 Motor Vehicle - Unlawful Drive Away ATTEMPTS 750.414 Motor Vehicle - Unlawful Use 2 750.414A Motor Vehicle - Unlawful Use MISD 750.414A Motor Vehicle - Possess Master Key MISD 750.4152 Motor Vehicle - Possess/Deliver MISD ATTEMPTS 750.4152 Motor Vehicle - Possess/Deliver Motor Vehicle - Buy/Receive Part WID Removed/Altered ATTEMPTS 750.4156 Motor Vehicle - Buy/Receive Part WID Removed/Altered ATTEMPTS 750.422-A Perjury - Court Proceeding LIFE ATTEMPTS 750.422-B Perjury - Court Proceeding ATTEMPTS 750.422-B Perjury - Other Than Court Stand Solicit ATTEMPTS 750.423-B Perjury - Subornation, Other Than Stand Proceeding ATTEMPTS 750.424-A Perjury			
750.411L Money Laundering - 3rd Degree 2 ATTEMPTS 750.411M Money Laundering - 3rd Degree 5 750.411U Gang Membership - Assoc/Member 20 750.413 Motor Vehicle - Unlawful Drive 5 Away ATTEMPTS 750.414 Motor Vehicle - Unlawful Use ATTEMPTS 750.414-A Motor Vehicle - Possess Master Key MISD ATTEMPTS MISD ATTEMPTS 750.414A Motor Vehicle - Possess Master Key MISD ATTEMPTS MISD ATTEMPTS 750.4152 Motor Vehicle - Conceal/Misrep. 4 Identity to Mislead ATTEMPTS 750.4152 Motor Vehicle - Possess/Deliver - 4 ID Plates or Labels ATTEMPTS 750.4156 Motor Vehicle - Buy/Receive Part 10 w/ ID Removed/Altered ATTEMPTS 750.422-A Perjury - Court Proceeding LIFE Capital Crime ATTEMPTS 750.423 Perjury - Subornation, Other Than 15 Court Proceeding ATTEMPTS		0.55	
T50.411M Money Laundering - 3rd Degree 5	Compiled Laws	Offense	Max. Penalty
750.411M Money Laundering - 3rd Degree 5 750.411U Gang Membership - Assoc/Member Commit/Attempt Felony 20 750.413 Motor Vehicle - Unlawful Drive 5 Away ATTEMPTS 750.414 Motor Vehicle - Unlawful Use 2 ATTEMPTS ATTEMPTS 750.414-A Motor Vehicle - Unlawful Use ATTEMPTS 750.414A Motor Vehicle - Possess Master Key MISD ATTEMPTS ATTEMPTS 750.4152 Motor Vehicle - Possess Master Key MISD Identity to Mislead ATTEMPTS 750.4155 Motor Vehicle - Possess/Deliver - ID Plates or Labels ATTEMPTS 750.4156 Motor Vehicle - Buy/Receive Part Will Demoved/Altered ATTEMPTS 750.422-A Perjury - Court Proceeding LIFE Capital Crime ATTEMPTS 750.422-B Perjury - Court Proceeding ATTEMPTS 750.423 Perjury - Subornation, Other Than Court Proceeding ATTEMPTS 750.424-A Perjury - Incite/Procure, Court MISD ATTEMPTS 750.425-B Perjury - Incite/Procure, Court	750.411L	Money Laundering - 4th Degree	2
750.411U Gang Membership - Assoc/Member Commit/Attempt Felony ATTEMPTS 750.413 Motor Vehicle - Unlawful Drive Away ATTEMPTS 750.414 Motor Vehicle - Unlawful Use ATTEMPTS 750.414 Motor Vehicle - Unlawful Use MISD ATTEMPTS 750.414A Motor Vehicle - Possess Master Key MISD ATTEMPTS 750.4152 Motor Vehicle - Conceal/Misrep. 4 Identity to Mislead ATTEMPTS 750.4155 Motor Vehicle - Possess/Deliver - ID Plates or Labels ATTEMPTS 750.4156 Motor Vehicle - Buy/Receive Part W/ ID Removed/Altered ATTEMPTS 750.422-A Perjury - Court Proceeding, Capital Crime ATTEMPTS 750.422-B Perjury - Court Proceeding ATTEMPTS 750.423 Perjury - Other Than Court 15 Proceeding ATTEMPTS 750.424-A Perjury - Subornation, Other Than Court Proceeding ATTEMPTS 750.425-B Perjury - Incite/Procure, Court Proceeding ATTEMPTS 750.439 Polygamy 4 750.448 Prostitution - Accost and Solicit MISD ATTEMPTS 750.451-B Prostitution - 2nd Offense MISD ATTEMPTS 750.452 Prostitution - Scope ATTEMPTS 750.453 Prostitution - Accopt Earnings 20 ATTEMPTS 750.454 Medical Marihuana - Improper MISD ATTEMPTS 750.474 Medical Marihuana - Improper MISD Transportation in a Vehicle ATTEMPTS 750.478 Public Officer - Willfull Neglect of MISD ATTEMPTS 750.4792A2 Lying to Peace Officer - MISD			ATTEMPTS
750.411U Gang Membership - Assoc/Member Commit/Attempt Felony ATTEMPTS 750.413 Motor Vehicle - Unlawful Drive Away ATTEMPTS 750.414 Motor Vehicle - Unlawful Use ATTEMPTS 750.414 Motor Vehicle - Unlawful Use MISD ATTEMPTS 750.414A Motor Vehicle - Possess Master Key MISD ATTEMPTS 750.4152 Motor Vehicle - Conceal/Misrep. 4 Identity to Mislead ATTEMPTS 750.4155 Motor Vehicle - Possess/Deliver - ID Plates or Labels ATTEMPTS 750.4156 Motor Vehicle - Buy/Receive Part W/ ID Removed/Altered ATTEMPTS 750.422-A Perjury - Court Proceeding, Capital Crime ATTEMPTS 750.422-B Perjury - Court Proceeding ATTEMPTS 750.423 Perjury - Other Than Court 15 Proceeding ATTEMPTS 750.424-A Perjury - Subornation, Other Than Court Proceeding ATTEMPTS 750.425-B Perjury - Incite/Procure, Court Proceeding ATTEMPTS 750.439 Polygamy 4 750.448 Prostitution - Accost and Solicit MISD ATTEMPTS 750.451-B Prostitution - 2nd Offense MISD ATTEMPTS 750.452 Prostitution - Scope ATTEMPTS 750.453 Prostitution - Accopt Earnings 20 ATTEMPTS 750.454 Medical Marihuana - Improper MISD ATTEMPTS 750.474 Medical Marihuana - Improper MISD Transportation in a Vehicle ATTEMPTS 750.478 Public Officer - Willfull Neglect of MISD ATTEMPTS 750.4792A2 Lying to Peace Officer - MISD	750.411M	Money Laundering - 3rd Degree	5
750.411U Gang Membership - Assoc/Member Commit/Attempt Felony 20 ATTEMPTS 750.413 Motor Vehicle - Unlawful Drive Away 5 ATTEMPTS 750.414 Motor Vehicle - Unlawful Use 2 ATTEMPTS 750.414-A Motor Vehicle - Unlawful Use MISD ATTEMPTS 750.414-A Motor Vehicle - Possess Master Key MISD ATTEMPTS 750.4152 Motor Vehicle - Conceal/Misrep. Identity to Mislead ATTEMPTS 750.4155 Motor Vehicle - Possess/Deliver - ID Plates or Labels ATTEMPTS 750.4156 Motor Vehicle - Buy/Receive Part W/ ID Removed/Altered ATTEMPTS 750.422-A Perjury - Court Proceeding, Capital Crime ATTEMPTS 750.422-B Perjury - Court Proceeding 15 ATTEMPTS 750.423 Perjury - Other Than Court Proceeding 15 ATTEMPTS 750.424-A Perjury - Subornation, Other Than Court Proceeding 15 ATTEMPTS 750.425-B Perjury - Incite/Procure, Court Proceeding ATTEMPTS 750.439 Polygamy 4 ATTEMPTS 750.448 Prostitution - 2nd Offense MISD ATTEMPTS 750.451-B Prostitution - 3rd + Offense MISD ATTEMPTS <td></td> <td></td> <td>ATTEMPTS</td>			ATTEMPTS
Commit/Attempt Felony	750 41111	Gang Membershin - Assoc/Member	
750.413 Motor Vehicle - Unlawful Drive Away 5 ATTEMPTS 750.414 Motor Vehicle - Unlawful Use 2 ATTEMPTS 750.414-A Motor Vehicle - Unlawful Use MISD ATTEMPTS 750.414-A Motor Vehicle - Possess Master Key MISD ATTEMPTS 750.4152 Motor Vehicle - Conceal/Misrep. Identity to Mislead ATTEMPTS 750.4155 Motor Vehicle - Possess/Deliver - ID Plates or Labels ATTEMPTS 750.4156 Motor Vehicle - Buy/Receive Part ID Plates or Labels ATTEMPTS 750.4156 Motor Vehicle - Buy/Receive Part ID Plates or Labels ATTEMPTS 750.4156 Motor Vehicle - Buy/Receive Part ID Plates or Labels ATTEMPTS 750.422-A Perjury - Court Proceeding LIFE ATTEMPTS 750.422-B Perjury - Court Proceeding ATTEMPTS 750.423 Perjury - Other Than Court ID STEMPTS ATTEMPTS 750.424-A Perjury - Subornation, Other Than ID ATTEMPTS ATTEMPTS 750.425-B Perjury - Incite/Procure, Court ID ATTEMPTS ATTEMPTS 750.439 Polygamy ATTEMPTS 750.448 Prostitution - Accost and Solicit ID ATTEMPTS MISD ATTE	730.4110		
Away ATTEMPTS 750.414 Motor Vehicle - Unlawful Use 2 750.414-A Motor Vehicle - Unlawful Use MISD 750.414A Motor Vehicle - Possess Master Key MISD 750.4152 Motor Vehicle - Conceal/Misrep. 4 Identity to Mislead ATTEMPTS 750.4155 Motor Vehicle - Possess/Deliver - ID Plates or Labels ATTEMPTS 750.4156 Motor Vehicle - Buy/Receive Part 10 W/ ID Removed/Altered ATTEMPTS 750.422-A Perjury - Court Proceeding LIFE Capital Crime ATTEMPTS 750.422-B Perjury - Court Proceeding 15 750.423 Perjury - Other Than Court 15 Proceeding ATTEMPTS 750.424-A Perjury - Subornation, Other Than 15 Court Proceeding ATTEMPTS 750.425-B Perjury - Incite/Procure, Court 5 Proceeding ATTEMPTS 750.439 Polygamy 4 4 ATTEMPTS 750.448 Prostitution - Accost and Solicit			
750.414 Motor Vehicle - Unlawful Use 2 ATTEMPTS 750.414-A Motor Vehicle - Unlawful Use MISD ATTEMPTS 750.414A Motor Vehicle - Possess Master Key MISD ATTEMPTS 750.4152 Motor Vehicle - Conceal/Misrep. 4 Identity to Mislead ATTEMPTS 750.4155 Motor Vehicle - Possess/Deliver - ID Plates or Labels ATTEMPTS 750.4156 Motor Vehicle - Buy/Receive Part w/ ID Removed/Altered ATTEMPTS 750.422-A Perjury - Court Proceeding, Capital Crime ATTEMPTS 750.422-B Perjury - Court Proceeding 15 ATTEMPTS 750.422-B Perjury - Other Than Court Proceeding 15 ATTEMPTS 750.423 Perjury - Other Than Court Proceeding 15 ATTEMPTS 750.424-A Perjury - Incite/Procure, Court Proceeding ATTEMPTS 750.425-B Perjury - Incite/Procure, Court Proceeding ATTEMPTS 750.439 Polygamy 4 ATTEMPTS 750.448 Prostitution - Accost and Solicit MISD ATTEMPTS 750.451-B Prostitution - 2nd Offense MISD ATTEMPTS 750.452 Prostitution - Keeping House of 5 ATTEMPTS	/50.413	Motor Vehicle - Unlawful Drive	5
750.414-A Motor Vehicle - Unlawful Use MISD ATTEMPTS 750.414A Motor Vehicle - Possess Master Key MISD ATTEMPTS 750.4152 Motor Vehicle - Conceal/Misrep. 4 Identity to Mislead ATTEMPTS 750.4155 Motor Vehicle - Possess/Deliver - 4 ID Plates or Labels ATTEMPTS 750.4156 Motor Vehicle - Buy/Receive Part 10 w/ ID Removed/Altered ATTEMPTS 750.422-A Perjury - Court Proceeding, LIFE Capital Crime ATTEMPTS 750.422-B Perjury - Court Proceeding 15 ATTEMPTS 750.423 Perjury - Other Than Court 15 Proceeding ATTEMPTS 750.424-A Perjury - Subornation, Other Than 15 Court Proceeding ATTEMPTS 750.425-B Perjury - Incite/Procure, Court 5 Proceeding ATTEMPTS 750.426-B Perjury - Incite/Procure, Court 5 Proceeding ATTEMPTS 750.427 Postitution - Accost and Solicit MISD ATTEMPTS 750.448 Prostitution - 2nd Offense MISD ATTEMPTS 750.451-B Prostitution - 3rd + Offense 2 ATTEMPTS 750.452 Prostitution - Keeping House of 5 ATTEMPTS 750.454 Medical Marihuana - Improper MISD Transportation in a Vehicle ATTEMPTS 750.474 Medical Marihuana - Improper MISD Duty ATTEMPTS 750.4792A2 Lying to Peace Officer - MISD ATTEMPTS		Away	ATTEMPTS
750.414-A Motor Vehicle - Unlawful Use ATTEMPTS 750.414A Motor Vehicle - Possess Master Key ATTEMPTS 750.4152 Motor Vehicle - Conceal/Misrep. 4 Identity to Mislead ATTEMPTS 750.4155 Motor Vehicle - Possess/Deliver - 4 ID Plates or Labels ATTEMPTS 750.4156 Motor Vehicle - Buy/Receive Part 10 w/ ID Removed/Altered ATTEMPTS 750.422-A Perjury - Court Proceeding, LIFE Capital Crime ATTEMPTS 750.422-B Perjury - Court Proceeding 15 ATTEMPTS 750.423 Perjury - Other Than Court 15 Proceeding ATTEMPTS 750.424-A Perjury - Subornation, Other Than 15 Court Proceeding ATTEMPTS 750.425-B Perjury - Incite/Procure, Court 5 Proceeding ATTEMPTS 750.439 Polygamy 4 ATTEMPTS 750.448 Prostitution - Accost and Solicit MISD ATTEMPTS 750.451-B Prostitution - 2nd Offense DATTEMPTS 750.451-D Prostitution - 3rd + Offense 2 ATTEMPTS 750.452 Prostitution - Accept Earnings 20 ATTEMPTS 750.474 Medical Marihuana - Improper MISD Transportation in a Vehicle ATTEMPTS 750.478 Public Officer - Willfull Neglect of MISD Duty ATTEMPTS	750.414	Motor Vehicle - Unlawful Use	2
750.414A Motor Vehicle - Possess Master Key MISD ATTEMPTS 750.4152 Motor Vehicle - Conceal/Misrep. 4 Identity to Mislead ATTEMPTS 750.4155 Motor Vehicle - Possess/Deliver - 4 ID Plates or Labels ATTEMPTS 750.4156 Motor Vehicle - Buy/Receive Part 10 W/ ID Removed/Altered ATTEMPTS 750.422-A Perjury - Court Proceeding, LIFE Capital Crime ATTEMPTS 750.422-B Perjury - Court Proceeding ATTEMPTS 750.423 Perjury - Other Than Court 15 Proceeding ATTEMPTS 750.424-A Perjury - Subornation, Other Than 15 Court Proceeding ATTEMPTS 750.425-B Perjury - Incite/Procure, Court 5 Proceeding ATTEMPTS 750.439 Polygamy 4 ATTEMPTS 750.448 Prostitution - Accost and Solicit MISD ATTEMPTS 750.451-B Prostitution - 2nd Offense MISD ATTEMPTS 750.451-D Prostitution - 3rd + Offense 2 ATTEMPTS 750.452 Prostitution - Accept Earnings 20 ATTEMPTS 750.457 Prostitution - Accept Earnings 20 ATTEMPTS 750.474 Medical Marihuana - Improper MISD Transportation in a Vehicle ATTEMPTS 750.478 Public Officer - Willfull Neglect of MISD Duty ATTEMPTS			ATTEMPTS
750.414A Motor Vehicle - Possess Master Key MISD ATTEMPTS 750.4152 Motor Vehicle - Conceal/Misrep. 4 Identity to Mislead ATTEMPTS 750.4155 Motor Vehicle - Possess/Deliver - 4 ID Plates or Labels ATTEMPTS 750.4156 Motor Vehicle - Buy/Receive Part 10 W/ ID Removed/Altered ATTEMPTS 750.422-A Perjury - Court Proceeding, LIFE Capital Crime ATTEMPTS 750.422-B Perjury - Court Proceeding ATTEMPTS 750.423 Perjury - Other Than Court 15 Proceeding ATTEMPTS 750.424-A Perjury - Subornation, Other Than 15 Court Proceeding ATTEMPTS 750.425-B Perjury - Incite/Procure, Court 5 Proceeding ATTEMPTS 750.439 Polygamy 4 ATTEMPTS 750.448 Prostitution - Accost and Solicit MISD ATTEMPTS 750.451-B Prostitution - 2nd Offense MISD ATTEMPTS 750.451-D Prostitution - 3rd + Offense 2 ATTEMPTS 750.452 Prostitution - Accept Earnings 20 ATTEMPTS 750.457 Prostitution - Accept Earnings 20 ATTEMPTS 750.474 Medical Marihuana - Improper MISD Transportation in a Vehicle ATTEMPTS 750.478 Public Officer - Willfull Neglect of MISD Duty ATTEMPTS	750.414-A	Motor Vehicle - Unlawful Use	
750.414A Motor Vehicle - Possess Master Key ATTEMPTS 750.4152 Motor Vehicle - Conceal/Misrep. Identity to Mislead ATTEMPTS 750.4155 Motor Vehicle - Possess/Deliver - ID Plates or Labels ATTEMPTS 750.4156 Motor Vehicle - Buy/Receive Part W/ ID Removed/Altered ATTEMPTS 750.422-A Perjury - Court Proceeding, Capital Crime ATTEMPTS 750.422-B Perjury - Other Than Court Proceeding ATTEMPTS 750.423 Perjury - Other Than Court Proceeding ATTEMPTS 750.424-A Perjury - Subornation, Other Than Court Proceeding ATTEMPTS 750.425-B Perjury - Incite/Procure, Court Proceeding ATTEMPTS 750.439 Polygamy ATTEMPTS 750.448 Prostitution - Accost and Solicit MISD ATTEMPTS 750.451-B Prostitution - 2nd Offense ATTEMPTS 750.451-D Prostitution - 3rd + Offense ATTEMPTS 750.452 Prostitution - Seeping House of ATTEMPTS 750.457 Prostitution - Accept Earnings ATTEMPTS 750.478 Medical Marihuana - Improper Transportation in a Vehicle ATTEMPTS 750.478 Public Officer - Willfull Neglect of Duty ATTEMPTS 750.4792A2 Lying to Peace Officer -			ΔTTFMPTS
750.4152 Motor Vehicle - Conceal/Misrep. 4 Identity to Mislead ATTEMPTS 750.4155 Motor Vehicle - Possess/Deliver - ID Plates or Labels ATTEMPTS 750.4156 Motor Vehicle - Buy/Receive Part w/ ID Removed/Altered ATTEMPTS 750.422-A Perjury - Court Proceeding, LIFE Capital Crime ATTEMPTS 750.422-B Perjury - Court Proceeding ATTEMPTS 750.423 Perjury - Other Than Court Proceeding ATTEMPTS 750.424-A Perjury - Subornation, Other Than Court Proceeding ATTEMPTS 750.425-B Perjury - Incite/Procure, Court Proceeding ATTEMPTS 750.439 Polygamy 4 ATTEMPTS 750.448 Prostitution - Accost and Solicit MISD ATTEMPTS 750.451-B Prostitution - 2nd Offense MISD ATTEMPTS 750.452 Prostitution - 3rd + Offense 2 ATTEMPTS 750.452 Prostitution - Accept Earnings 20 ATTEMPTS 750.474 Medical Marihuana - Improper MISD Transportation in a Vehicle ATTEMPTS 750.478 Public Officer - Willfull Neglect of MISD ATTEMPTS 750.4792A2 Lying to Peace Officer - MISD	750 414A	Motor Vehicle - Possess Master Kov	
Note	/30.414A	Motor verifice - 1 033633 Mastel Ney	
Identity to Mislead			
750.4155 Motor Vehicle - Possess/Deliver - ID Plates or Labels ATTEMPTS 750.4156 Motor Vehicle - Buy/Receive Part w/ ID Removed/Altered ATTEMPTS 750.422-A Perjury - Court Proceeding, LIFE Capital Crime ATTEMPTS 750.422-B Perjury - Court Proceeding 15 ATTEMPTS 750.423 Perjury - Other Than Court Proceeding ATTEMPTS 750.424-A Perjury - Subornation, Other Than Court Proceeding ATTEMPTS 750.425-B Perjury - Incite/Procure, Court Proceeding ATTEMPTS 750.439 Polygamy 4 ATTEMPTS 750.448 Prostitution - Accost and Solicit MISD ATTEMPTS 750.451-B Prostitution - 2nd Offense MISD ATTEMPTS 750.451-D Prostitution - 3rd + Offense 2 ATTEMPTS 750.452 Prostitution - Accept Earnings 20 ATTEMPTS 750.474 Medical Marihuana - Improper MISD Transportation in a Vehicle ATTEMPTS 750.478 Public Officer - Willfull Neglect of MISD Duty ATTEMPTS	750.4152	•	4
ID Plates or Labels ATTEMPTS 750.4156 Motor Vehicle - Buy/Receive Part w/ ID Removed/Altered ATTEMPTS 750.422-A Perjury - Court Proceeding, LIFE Capital Crime ATTEMPTS 750.422-B Perjury - Court Proceeding 15 ATTEMPTS 750.423 Perjury - Other Than Court 15 Proceeding ATTEMPTS 750.424-A Perjury - Subornation, Other Than 15 Court Proceeding ATTEMPTS 750.425-B Perjury - Incite/Procure, Court 5 Proceeding ATTEMPTS 750.439 Polygamy 4 ATTEMPTS 750.448 Prostitution - Accost and Solicit MISD ATTEMPTS 750.451-B Prostitution - 2nd Offense MISD ATTEMPTS 750.451-D Prostitution - 3rd + Offense 2 ATTEMPTS 750.452 Prostitution - Accept Earnings 20 ATTEMPTS 750.474 Medical Marihuana - Improper MISD Transportation in a Vehicle ATTEMPTS 750.478 Public Officer - Willfull Neglect of Duty ATTEMPTS		Identity to Mislead	ATTEMPTS
750.4156 Motor Vehicle - Buy/Receive Part w/ ID Removed/Altered ATTEMPTS 750.422-A Perjury - Court Proceeding, Capital Crime ATTEMPTS 750.422-B Perjury - Court Proceeding 750.423 Perjury - Other Than Court Proceeding ATTEMPTS 750.424-A Perjury - Subornation, Other Than Court Proceeding ATTEMPTS 750.425-B Perjury - Incite/Procure, Court Proceeding ATTEMPTS 750.439 Polygamy 4 ATTEMPTS 750.448 Prostitution - Accost and Solicit MISD ATTEMPTS 750.451-B Prostitution - 2nd Offense MISD ATTEMPTS 750.452 Prostitution - 3rd + Offense 2 ATTEMPTS 750.457 Prostitution - Accept Earnings 20 ATTEMPTS 750.474 Medical Marihuana - Improper MISD Transportation in a Vehicle ATTEMPTS 750.478 Public Officer - Willfull Neglect of Duty ATTEMPTS 750.4792A2 Lying to Peace Officer - MISD	750.4155	Motor Vehicle - Possess/Deliver -	4
750.4156 Motor Vehicle - Buy/Receive Part w/ ID Removed/Altered ATTEMPTS 750.422-A Perjury - Court Proceeding, Capital Crime ATTEMPTS 750.422-B Perjury - Court Proceeding T50.423 Perjury - Other Than Court Proceeding ATTEMPTS 750.424-A Perjury - Subornation, Other Than Court Proceeding ATTEMPTS 750.425-B Perjury - Incite/Procure, Court Proceeding ATTEMPTS 750.439 Polygamy ATTEMPTS 750.448 Prostitution - Accost and Solicit MISD ATTEMPTS 750.451-B Prostitution - 2nd Offense MISD ATTEMPTS 750.452 Prostitution - Srd + Offense ATTEMPTS 750.457 Prostitution - Accept Earnings ATTEMPTS 750.474 Medical Marihuana - Improper Transportation in a Vehicle Duty ATTEMPTS 750.4792A2 Lying to Peace Officer - MISD ATTEMPTS ATTEMPTS ATTEMPTS		ID Plates or Labels	ATTEMPTS
W/ ID Removed/Altered ATTEMPTS 750.422-A Perjury - Court Proceeding, LIFE Capital Crime ATTEMPTS 750.422-B Perjury - Court Proceeding 15 ATTEMPTS 750.422-B Perjury - Other Proceeding 15 ATTEMPTS 750.423 Perjury - Other Than Court 15 Proceeding ATTEMPTS 750.424-A Perjury - Subornation, Other Than 15 Court Proceeding ATTEMPTS 750.425-B Perjury - Incite/Procure, Court 15 Proceeding ATTEMPTS 750.439 Polygamy 4 ATTEMPTS 750.448 Prostitution - Accost and Solicit MISD ATTEMPTS 750.451-B Prostitution - 2nd Offense MISD ATTEMPTS 750.451-D Prostitution - 3rd + Offense 2 ATTEMPTS 750.452 Prostitution - Keeping House of 5 ATTEMPTS 750.457 Prostitution - Accept Earnings 20 ATTEMPTS 750.474 Medical Marihuana - Improper MISD Transportation in a Vehicle ATTEMPTS 750.478 Public Officer - Willfull Neglect of MISD Duty ATTEMPTS 750.4792A2 Lying to Peace Officer - MISD	750.4156	Motor Vehicle - Buy/Receive Part	
750.422-A Perjury - Court Proceeding, Capital Crime ATTEMPTS 750.422-B Perjury - Court Proceeding 15 ATTEMPTS 750.423 Perjury - Other Than Court 15 Proceeding ATTEMPTS 750.424-A Perjury - Subornation, Other Than 15 Court Proceeding ATTEMPTS 750.425-B Perjury - Incite/Procure, Court 5 Proceeding ATTEMPTS 750.439 Polygamy 4 ATTEMPTS 750.448 Prostitution - Accost and Solicit MISD ATTEMPTS 750.451-B Prostitution - 2nd Offense MISD ATTEMPTS 750.451-D Prostitution - 3rd + Offense 2 ATTEMPTS 750.452 Prostitution - Keeping House of 5 ATTEMPTS 750.457 Prostitution - Accept Earnings 20 ATTEMPTS 750.474 Medical Marihuana - Improper MISD Transportation in a Vehicle ATTEMPTS 750.478 Public Officer - Willfull Neglect of MISD Duty ATTEMPTS 750.4792A2 Lying to Peace Officer - MISD			ATTEMPTS
Capital Crime 750.422-B Perjury - Court Proceeding 750.423 Perjury - Other Than Court Proceeding 750.424-A Perjury - Subornation, Other Than Court Proceeding 750.425-B Perjury - Incite/Procure, Court Proceeding 750.425-B Perjury - Incite/Procure, Court Proceeding ATTEMPTS 750.439 Polygamy ATTEMPTS 750.448 Prostitution - Accost and Solicit MISD ATTEMPTS 750.451-B Prostitution - 2nd Offense MISD ATTEMPTS 750.451-D Prostitution - 3rd + Offense ATTEMPTS 750.452 Prostitution - Keeping House of 5 ATTEMPTS 750.457 Prostitution - Accept Earnings 20 ATTEMPTS 750.474 Medical Marihuana - Improper Transportation in a Vehicle ATTEMPTS 750.478 Public Officer - Willfull Neglect of Duty ATTEMPTS 750.4792A2 Lying to Peace Officer -	750 422 A		
750.422-B Perjury - Court Proceeding 15 ATTEMPTS 750.423 Perjury - Other Than Court 15 Proceeding ATTEMPTS 750.424-A Perjury - Subornation, Other Than 15 Court Proceeding ATTEMPTS 750.425-B Perjury - Incite/Procure, Court 5 Proceeding ATTEMPTS 750.439 Polygamy 4 ATTEMPTS 750.448 Prostitution - Accost and Solicit MISD ATTEMPTS 750.451-B Prostitution - 2nd Offense MISD ATTEMPTS 750.451-D Prostitution - 3rd + Offense 2 ATTEMPTS 750.452 Prostitution - Keeping House of 5 ATTEMPTS 750.457 Prostitution - Accept Earnings 20 ATTEMPTS 750.474 Medical Marihuana - Improper MISD Transportation in a Vehicle ATTEMPTS 750.478 Public Officer - Willfull Neglect of MISD Duty ATTEMPTS 750.4792A2 Lying to Peace Officer - MISD	730.422-A		
750.423 Perjury - Other Than Court Proceeding ATTEMPTS 750.424-A Perjury - Subornation, Other Than Court Proceeding ATTEMPTS 750.425-B Perjury - Incite/Procure, Court Proceeding ATTEMPTS 750.439 Polygamy 4 ATTEMPTS 750.448 Prostitution - Accost and Solicit MISD ATTEMPTS 750.451-B Prostitution - 2nd Offense MISD ATTEMPTS 750.451-D Prostitution - 3rd + Offense 2 ATTEMPTS 750.452 Prostitution - Keeping House of 5 ATTEMPTS 750.457 Prostitution - Accept Earnings 20 ATTEMPTS 750.474 Medical Marihuana - Improper MISD Transportation in a Vehicle ATTEMPTS 750.478 Public Officer - Willfull Neglect of MISD Duty ATTEMPTS	750 100 0		
750.423 Perjury - Other Than Court Proceeding ATTEMPTS 750.424-A Perjury - Subornation, Other Than Court Proceeding ATTEMPTS 750.425-B Perjury - Incite/Procure, Court Froceeding ATTEMPTS 750.439 Polygamy ATTEMPTS 750.448 Prostitution - Accost and Solicit MISD ATTEMPTS 750.451-B Prostitution - 2nd Offense MISD ATTEMPTS 750.451-D Prostitution - 3rd + Offense 2 ATTEMPTS 750.452 Prostitution - Keeping House of 5 ATTEMPTS 750.457 Prostitution - Accept Earnings 20 ATTEMPTS 750.474 Medical Marihuana - Improper MISD Transportation in a Vehicle ATTEMPTS 750.478 Public Officer - Willfull Neglect of Duty ATTEMPTS 750.4792A2 Lying to Peace Officer - MISD	750.422-B	Perjury - Court Proceeding	15
Proceeding ATTEMPTS 750.424-A Perjury - Subornation, Other Than Court Proceeding ATTEMPTS 750.425-B Perjury - Incite/Procure, Court Froceeding ATTEMPTS 750.439 Polygamy ATTEMPTS 750.448 Prostitution - Accost and Solicit MISD ATTEMPTS 750.451-B Prostitution - 2nd Offense MISD ATTEMPTS 750.451-D Prostitution - 3rd + Offense 2 ATTEMPTS 750.452 Prostitution - Keeping House of 5 ATTEMPTS 750.457 Prostitution - Accept Earnings 20 ATTEMPTS 750.474 Medical Marihuana - Improper MISD Transportation in a Vehicle ATTEMPTS 750.478 Public Officer - Willfull Neglect of Duty ATTEMPTS 750.4792A2 Lying to Peace Officer - MISD			ATTEMPTS
750.424-A Perjury - Subornation, Other Than Court Proceeding ATTEMPTS 750.425-B Perjury - Incite/Procure, Court 5 Proceeding ATTEMPTS 750.439 Polygamy 4 ATTEMPTS 750.448 Prostitution - Accost and Solicit MISD ATTEMPTS 750.451-B Prostitution - 2nd Offense MISD ATTEMPTS 750.451-D Prostitution - 3rd + Offense 2 ATTEMPTS 750.452 Prostitution - Keeping House of 5 ATTEMPTS 750.457 Prostitution - Accept Earnings 20 ATTEMPTS 750.474 Medical Marihuana - Improper MISD Transportation in a Vehicle ATTEMPTS 750.478 Public Officer - Willfull Neglect of Duty ATTEMPTS 750.4792A2 Lying to Peace Officer - MISD	750.423	Perjury - Other Than Court	15
Court Proceeding ATTEMPTS 750.425-B Perjury - Incite/Procure, Court Proceeding ATTEMPTS 750.439 Polygamy 4 ATTEMPTS 750.448 Prostitution - Accost and Solicit MISD ATTEMPTS 750.451-B Prostitution - 2nd Offense MISD ATTEMPTS 750.451-D Prostitution - 3rd + Offense 2 ATTEMPTS 750.452 Prostitution - Keeping House of 5 ATTEMPTS 750.457 Prostitution - Accept Earnings 20 ATTEMPTS 750.474 Medical Marihuana - Improper Transportation in a Vehicle ATTEMPTS 750.478 Public Officer - Willfull Neglect of Duty ATTEMPTS 750.4792A2 Lying to Peace Officer - MISD		Proceeding	ATTEMPTS
Court Proceeding ATTEMPTS 750.425-B Perjury - Incite/Procure, Court Proceeding ATTEMPTS 750.439 Polygamy 4 ATTEMPTS 750.448 Prostitution - Accost and Solicit MISD ATTEMPTS 750.451-B Prostitution - 2nd Offense MISD ATTEMPTS 750.451-D Prostitution - 3rd + Offense 2 ATTEMPTS 750.452 Prostitution - Keeping House of 5 ATTEMPTS 750.457 Prostitution - Accept Earnings 20 ATTEMPTS 750.474 Medical Marihuana - Improper Transportation in a Vehicle ATTEMPTS 750.478 Public Officer - Willfull Neglect of Duty ATTEMPTS 750.4792A2 Lying to Peace Officer - MISD	750.424-A	Perjury - Subornation, Other Than	15
750.425-B Perjury - Incite/Procure, Court Proceeding ATTEMPTS 750.439 Polygamy 4 ATTEMPTS 750.448 Prostitution - Accost and Solicit MISD ATTEMPTS 750.451-B Prostitution - 2nd Offense MISD ATTEMPTS 750.451-D Prostitution - 3rd + Offense 2 ATTEMPTS 750.452 Prostitution - Keeping House of 5 ATTEMPTS 750.457 Prostitution - Accept Earnings 20 ATTEMPTS 750.474 Medical Marihuana - Improper MISD Transportation in a Vehicle ATTEMPTS 750.478 Public Officer - Willfull Neglect of Duty ATTEMPTS 750.4792A2 Lying to Peace Officer - MISD			ΔTTFMPTS
Proceeding ATTEMPTS 750.439 Polygamy 4 ATTEMPTS 750.448 Prostitution - Accost and Solicit MISD ATTEMPTS 750.451-B Prostitution - 2nd Offense MISD ATTEMPTS 750.451-D Prostitution - 3rd + Offense 2 ATTEMPTS 750.452 Prostitution - Keeping House of 5 ATTEMPTS 750.457 Prostitution - Accept Earnings 20 ATTEMPTS 750.474 Medical Marihuana - Improper MISD Transportation in a Vehicle ATTEMPTS 750.478 Public Officer - Willfull Neglect of Duty ATTEMPTS 750.4792A2 Lying to Peace Officer - MISD	750 425-B		
750.439 Polygamy ATTEMPTS 750.448 Prostitution - Accost and Solicit MISD ATTEMPTS 750.451-B Prostitution - 2nd Offense MISD ATTEMPTS 750.451-D Prostitution - 3rd + Offense 2 ATTEMPTS 750.452 Prostitution - Keeping House of 5 ATTEMPTS 750.457 Prostitution - Accept Earnings 20 ATTEMPTS 750.474 Medical Marihuana - Improper MISD Transportation in a Vehicle ATTEMPTS 750.478 Public Officer - Willfull Neglect of MISD Duty ATTEMPTS 750.4792A2 Lying to Peace Officer - MISD	730.423-6		_
750.448 Prostitution - Accost and Solicit MISD ATTEMPTS 750.451-B Prostitution - 2nd Offense MISD ATTEMPTS 750.451-D Prostitution - 3rd+ Offense 2 ATTEMPTS 750.452 Prostitution - Keeping House of 5 ATTEMPTS 750.457 Prostitution - Accept Earnings 20 ATTEMPTS 750.474 Medical Marihuana - Improper MISD Transportation in a Vehicle ATTEMPTS 750.478 Public Officer - Willfull Neglect of MISD Duty ATTEMPTS 750.4792A2 Lying to Peace Officer - MISD		9	
750.448 Prostitution - Accost and Solicit MISD ATTEMPTS 750.451-B Prostitution - 2nd Offense MISD ATTEMPTS 750.451-D Prostitution - 3rd+ Offense 2 ATTEMPTS 750.452 Prostitution - Keeping House of 5 ATTEMPTS 750.457 Prostitution - Accept Earnings 20 ATTEMPTS 750.474 Medical Marihuana - Improper MISD Transportation in a Vehicle ATTEMPTS 750.478 Public Officer - Willfull Neglect of MISD Duty ATTEMPTS 750.4792A2 Lying to Peace Officer - MISD	/50.439	Polygamy	
ATTEMPTS 750.451-B Prostitution - 2nd Offense MISD ATTEMPTS 750.451-D Prostitution - 3rd+ Offense 2 ATTEMPTS 750.452 Prostitution - Keeping House of 5 ATTEMPTS 750.457 Prostitution - Accept Earnings 20 ATTEMPTS 750.474 Medical Marihuana - Improper MISD Transportation in a Vehicle ATTEMPTS 750.478 Public Officer - Willfull Neglect of MISD Duty ATTEMPTS 750.4792A2 Lying to Peace Officer - MISD			ATTEMPTS
750.451-B Prostitution - 2nd Offense MISD ATTEMPTS 750.451-D Prostitution - 3rd+ Offense 2 ATTEMPTS 750.452 Prostitution - Keeping House of 5 ATTEMPTS 750.457 Prostitution - Accept Earnings 20 ATTEMPTS 750.474 Medical Marihuana - Improper MISD Transportation in a Vehicle ATTEMPTS 750.478 Public Officer - Willfull Neglect of Duty ATTEMPTS 750.4792A2 Lying to Peace Officer - MISD	750.448	Prostitution - Accost and Solicit	MISD
ATTEMPTS 750.451-D Prostitution - 3rd + Offense 2 ATTEMPTS 750.452 Prostitution - Keeping House of 5 ATTEMPTS 750.457 Prostitution - Accept Earnings 20 ATTEMPTS 750.474 Medical Marihuana - Improper MISD Transportation in a Vehicle ATTEMPTS 750.478 Public Officer - Willfull Neglect of Duty ATTEMPTS 750.4792A2 Lying to Peace Officer - MISD			ATTEMPTS
ATTEMPTS 750.451-D Prostitution - 3rd + Offense 2 ATTEMPTS 750.452 Prostitution - Keeping House of 5 ATTEMPTS 750.457 Prostitution - Accept Earnings 20 ATTEMPTS 750.474 Medical Marihuana - Improper MISD Transportation in a Vehicle ATTEMPTS 750.478 Public Officer - Willfull Neglect of Duty ATTEMPTS 750.4792A2 Lying to Peace Officer - MISD	750.451-B	Prostitution - 2nd Offense	MISD
750.451-D Prostitution - 3rd + Offense 2 ATTEMPTS 750.452 Prostitution - Keeping House of 5 ATTEMPTS 750.457 Prostitution - Accept Earnings 20 ATTEMPTS 750.474 Medical Marihuana - Improper MISD Transportation in a Vehicle ATTEMPTS 750.478 Public Officer - Willfull Neglect of Duty ATTEMPTS 750.4792A2 Lying to Peace Officer - MISD			
750.452 Prostitution - Keeping House of 5 ATTEMPTS 750.457 Prostitution - Accept Earnings 20 ATTEMPTS 750.474 Medical Marihuana - Improper MISD Transportation in a Vehicle ATTEMPTS 750.478 Public Officer - Willfull Neglect of Duty ATTEMPTS 750.4792A2 Lying to Peace Officer - MISD	750 451 D	Prostitution - 3rd + Offense	
750.452 Prostitution - Keeping House of ATTEMPTS 750.457 Prostitution - Accept Earnings 20 ATTEMPTS 750.474 Medical Marihuana - Improper Transportation in a Vehicle ATTEMPTS 750.478 Public Officer - Willfull Neglect of Duty ATTEMPTS 750.4792A2 Lying to Peace Officer - MISD	730.431-0	1105titution - Stat Olicitse	
750.457 Prostitution - Accept Earnings 20 ATTEMPTS 750.474 Medical Marihuana - Improper MISD Transportation in a Vehicle ATTEMPTS 750.478 Public Officer - Willfull Neglect of Duty ATTEMPTS 750.4792A2 Lying to Peace Officer - MISD	750.450	B 19 19 17 17 17 17 17 17 17 17 17 17 17 17 17	
750.457 Prostitution - Accept Earnings 20 ATTEMPTS 750.474 Medical Marihuana - Improper MISD Transportation in a Vehicle ATTEMPTS 750.478 Public Officer - Willfull Neglect of Duty ATTEMPTS 750.4792A2 Lying to Peace Officer - MISD	/50.452	Prostitution - Keeping House of	5
750.474 Medical Marihuana - Improper MISD Transportation in a Vehicle ATTEMPTS 750.478 Public Officer - Willfull Neglect of MISD Duty ATTEMPTS 750.4792A2 Lying to Peace Officer - MISD			ATTEMPTS
750.474 Medical Marihuana - Improper MISD Transportation in a Vehicle ATTEMPTS 750.478 Public Officer - Willfull Neglect of Duty ATTEMPTS 750.4792A2 Lying to Peace Officer - MISD	750.457	Prostitution - Accept Earnings	20
Transportation in a Vehicle ATTEMPTS 750.478 Public Officer - Willfull Neglect of Duty ATTEMPTS 750.4792A2 Lying to Peace Officer - MISD			ATTEMPTS
Transportation in a Vehicle ATTEMPTS 750.478 Public Officer - Willfull Neglect of Duty ATTEMPTS 750.4792A2 Lying to Peace Officer - MISD	750.474	Medical Marihuana - Improper	MISD
750.478 Public Officer - Willfull Neglect of MISD Duty ATTEMPTS 750.4792A2 Lying to Peace Officer - MISD			
Duty ATTEMPTS 750.4792A2 Lying to Peace Officer - MISD	750 478		
750.4792A2 Lying to Peace Officer - MISD	, 50.470	=	
	750 470010	•	
Serious Misd Investigation ATTEMPTS	/50.4/92A2		
		Serious Misd Investigation	ATTEMPTS

			DISPOS	ITIONS		
Ī				Jail/		
	Total	Prison 1	Jail	Probation ²	Probation ²	Other ³
	38,744	9,419	8,765	12,476	7,623	461
		24%	23%	32%	20%	1%
	34,987	9,076	7,793	11,371	6,331	416
	3,757	343	972	1,105	1,292	45
	1				1	
	1				1	
-	3	3			· ·	
	3	5				
-	660	219	147	207	84	3
	116	16	47	30	23	3
ŀ						2
	308	30	102	112	62	2
	22		7	8	7	
	1		1			
-	1		_	_	1	
	8		3	2	2	1
-						
	15	2	3	2	7	1
	2				1	1
	3		1	1	1	
	2		2			
	4	4				
	1			1		
	9	6	1	1	1	
	3	2		1		
	1			1		
	1				1	
	2	1	1			
	_	'	'			
	3		2	1		
	J			'		
-	1 4		A	7		
	16		4	'	5	
	-		4			
	1		1			
	46	6	29	8	2	1
	3		2		1	
	3		3			
	14		4	4	4	2
	1			1		
	7		2	4	1	
	1			1		

2013 Criminal Court Dispositions by Offense and Type of Disposition — Non-Assaultive Offenses

Page 17 of 20

		(GRAND TOTAL
			%
			VIOLATIONS
			ATTEMPTS
	Compiled Laws		Max. Penalty
	750.4792B2	Lying to Peace Officer -	MISD
_		1-4 Year Crime Investigation	ATTEMPTS
	750.4792C2	Lying to Peace Officer -	2
		4 Year or More Crime Investigation	ATTEMPTS
	750.4792D2	Lying to Peace Officer -	4
-		Violent Crime Investigation	ATTEMPTS
	750.483A2A	Interfering w/ Crime Report	MISD
			ATTEMPTS
	750.483A6A	Tamper w/ Evidence	4
-			ATTEMPTS
	750.483A6B	Tamper w/ Evidence - Criminal Case	
-		Max >10 yr Term	ATTEMPTS
	750.49	Animals, Fighting, Baiting or	4
-		Shooting	ATTEMPTS
	750.49-A	Animals - Fighting	4
-			ATTEMPTS
	750.49-B	Animals - Attend Fight	4
-			ATTEMPTS
	750.49-C	Animals - Fighting, Possess	4
-		Equipment	ATTEMPTS
	750.490	Public Money - Safe Keeping	2
-	750 400444	M !! 15 1 5 1 1 6	ATTEMPTS
	750.492A1A	Medical Records - False Info on	4
-	750.492A1C	Chart by Health Care Provider Medical Records - Int. False Info. on	ATTEMPTS MISD
	750.492ATC		
-	750.50-A	Chart by Non-Health Care Provider	ATTEMPTS
	750.50-A	Animals - Abandon/Cruelty,	2
-	750.504A	2nd Offense	ATTEMPTS
	750.504A	Animals - Abandon/Cruelty to	MISD
-	750 504B	1 Animal	ATTEMPTS 1
	750.504B	Animals - Abandon/Cruelty to 2 or 3 Animals	'
	750.504B-A	Animals - Abandon/Cruelty Death to	ATTEMPTS 1
	730.304D-A	1 Animal	
	750.504C	Animals - Abandon/Cruelty to	ATTEMPTS 2
	, 50.5040	4 - 9 Animals	
	750.504D	Animals - Abandon/Cruelty to	ATTEMPTS 4
	750.504D	10 or More Animals	· .
	750.505	Common Law Offenses	ATTEMPTS 5
	, 50.505	COMMINGE LAW OHOLISCS	
	750.505-A	Obstruction of Justice	ATTEMPTS 5
	, 50.505-A	SESTI MOTION OF SUSTICE	ATTEMPTS
	750.505-B	Accessory After the Fact to	5 ATTEMPTS
	/ 30.303-B	Felony	
	750.505-C	Common Law Offenses	ATTEMPTS 5
	, 50.505-0	COMMINON LAW ONE (1363	
	750.5082A	Police Radio Receivers/Scanners,	ATTEMPTS MISD
	730.306ZA		
		Possess By Felon	ATTEMPTS

			DISPOS	ITIONS		
				Jail/		
Total		Prison ¹	Jail		Probation ²	Other ³
38,74	14	9,419	8,765	12,476	7,623	461
		24%	23%	32%	20%	1%
34,98	37	9,076	7,793	11,371	6,331	416
3,75	57	343	972	1,105	1,292	45
	7		2	4	1	
4	44 5	8	9	17 1	10	3
	10	6		2	2	
				_		
	19		12	4	2	1
	8			7	1	
<u> </u>	4		1	1	2	
	6	3		3		
_	1				1	
	1				1	
	3		1	2		
	1	1				
	3	1		2		
	1				1	
	3				3	
\vdash	1			1		
	1		1			
	8		5	2	1	
	1				1	
	6				2	4
	7			5	2	
	16			7	9	
	2			1	1	
	1			1		
	27 11	11 1	10 3	5 6	1	
	35	19	11	34	19	2
· `	8	'	2	4	2	_
	12	2		7	3	
	1		1			

2013 Criminal Court Dispositions by Offense and Type of Disposition — Non-Assaultive Offenses

Page 18 of 20

Compiled Laws	_		
Compiled Laws Offense Max. Penalty 750.50B Animals - Kill/Torture 4 750.518 Raliroads - Boarding Train in Motion (Obsolete) MISD ATTEMPTS 750.535 Stolen Prop Receive & Conceal (Obsolete) ATTEMPTS 750.535-A Stolen Prop Receive & Conceal, Scotlen Prop Receive & Conceal, MISD ATTEMPTS 750.5354B Stolen Prop Receive & Conceal, MISD ATTEMPTS 750.5355B Stolen Prop Receive & Conceal, MISD ATTEMPTS 750.5355C Stolen Prop Receive & Conceal, MISD ATTEMPTS 750.5358 Stolen Prop Receive & Conceal, MISD ATTEMPTS 750.5359 Stolen Prop Receive & Conceal, MISD ATTEMPTS 750.5351 Motor Vehicles - Operate Miscoles - Operate M			
Compiled Laws Offense Max. Penalty 750.50B Animals - Kill/Torture 4 750.518 Raliroads - Boarding Train in Motion (Obsolete) MISD ATTEMPTS 750.535 Stolen Prop Receive & Conceal (Obsolete) ATTEMPTS 750.535-A Stolen Prop Receive & Conceal, Scotlen Prop Receive & Conceal, MISD ATTEMPTS 750.5354B Stolen Prop Receive & Conceal, MISD ATTEMPTS 750.5355B Stolen Prop Receive & Conceal, MISD ATTEMPTS 750.5355C Stolen Prop Receive & Conceal, MISD ATTEMPTS 750.5358 Stolen Prop Receive & Conceal, MISD ATTEMPTS 750.5359 Stolen Prop Receive & Conceal, MISD ATTEMPTS 750.5351 Motor Vehicles - Operate Miscoles - Operate M			
Compiled Laws Offense Max. Penalty 750.50B Animals - Kill/Torture 4 750.518 Raliroads - Boarding Train in Motion (Obsolete) MISD ATTEMPTS 750.535 Stolen Prop Receive & Conceal (Obsolete) ATTEMPTS 750.535-A Stolen Prop Receive & Conceal, Scotlen Prop Receive & Conceal, MISD ATTEMPTS 750.5354B Stolen Prop Receive & Conceal, MISD ATTEMPTS 750.5355B Stolen Prop Receive & Conceal, MISD ATTEMPTS 750.5355C Stolen Prop Receive & Conceal, MISD ATTEMPTS 750.5358 Stolen Prop Receive & Conceal, MISD ATTEMPTS 750.5359 Stolen Prop Receive & Conceal, MISD ATTEMPTS 750.5351 Motor Vehicles - Operate Miscoles - Operate M			
Compiled Laws Offense VIOLATIONS ATTEMPTS 750.50B Animals - Kill/Torture 4 750.518 Railroads - Boarding Train in Motion (Obsolete) MISD ATTEMPTS 750.535 Stolen Prop Receive & Conceal (Obsolete) ATTEMPTS 750.535-A Stolen Prop Receive & Conceal, \$100 (Obsolete) ATTEMPTS 750.5352A Stolen Prop Receive & Conceal, \$20K or More ATTEMPTS 750.5352B Stolen Prop Receive & Conceal, \$100 (\$1K - <\$20K - 3rd + Offense)			GRAND TOTAL
Compiled Laws Offense ATTEMPTS Max. Penalty 750.50B Animals - Kill/Torture 4 750.518 Railroads - Boarding Train in Motion (Obsolete) MISD ATTEMPTS 750.535 Stolen Prop Receive & Conceal (Obsolete) ATTEMPTS 750.535-A Stolen Prop Receive & Conceal (Sonceal (Soncea			%
Compiled Laws Offense ATTEMPTS Max. Penalty 750.50B Animals - Kill/Torture 4 750.518 Railroads - Boarding Train in Motion (Obsolete) MISD ATTEMPTS 750.535 Stolen Prop Receive & Conceal (Obsolete) ATTEMPTS 750.535-A Stolen Prop Receive & Conceal (Sonceal (Soncea			VIOLATIONS
Compiled Laws Offense Max. Penalty 750.50B Animals - Kill/Torture 4 750.51B Railroads - Boarding Train in Motion MISD 750.535 Stolen Prop Receive & Conceal (Obsolete) ATTEMPTS 750.535-A Stolen Prop Receive & Conceal, ≥\$100 (Obsolete) ATTEMPTS 750.5352A Stolen Prop Receive & Conceal, ≥20K or More ATTEMPTS 750.5352B Stolen Prop Receive & Conceal, ≥10 (Stolen Prop Receive & Conceal, ≥11 (Stolen Prop Receive & Conceal, ≥12 (Stolen Prop.			
750.50B Animals - Kill/Torture 4 ATTEMPTS 750.518 Railroads - Boarding Train in Motion MISD ATTEMPTS 750.535 Stolen Prop Receive & Conceal (Obsolete) 10 ATTEMPTS 750.535-A Stolen Prop Receive & Conceal, 5 >\$100 (Obsolete) ATTEMPTS 750.5352A Stolen Prop Receive & Conceal, 10 \$20K or More ATTEMPTS 750.5352B Stolen Prop Receive & Conceal, 10 \$1K - <\$20K - 3rd + Offense	Compiled Laws	o Offense	
ATTEMPTS T50.518 Railroads - Boarding Train in Motion MISD ATTEMPTS			
750.518 Railroads - Boarding Train in Motion ATTEMPTS 750.535 Stolen Prop Receive & Conceal (Obsolete) 10 ATTEMPTS 750.535 Stolen Prop Receive & Conceal, show and support of the prop Receive & Conceal, show and support of the prop Receive & Conceal, show and support of the prop Receive & Conceal, shik - <\$20K or More	730.300	Allinais - Kiii/ Torture	
ATTEMPTS T50.535 Stolen Prop Receive & Conceal 10	750.510	Dellaceds Decading Tools in Matica	
T50.535	750.518	Railroads - Boarding Train in Motion	
(Obsolete) ATTEMPTS 750.535-A Stolen Prop Receive & Conceal, >\$100 (Obsolete) 5 750.5352A Stolen Prop Receive & Conceal, \$20K or More 10 750.5352B Stolen Prop Receive & Conceal, \$10 750.5352B Stolen Prop Receive & Conceal, \$15 750.5353A Stolen Prop Receive & Conceal, \$1K - <\$20K			
750.535-A Stolen Prop Receive & Conceal, >\$100 (Obsolete) 5 750.5352A Stolen Prop Receive & Conceal, \$20K or More ATTEMPTS 750.5352B Stolen Prop Receive & Conceal, \$10 \$20K or More ATTEMPTS 750.5352B Stolen Prop Receive & Conceal, \$1K - <\$20K - 3rd + Offense	750.535	Stolen Prop Receive & Conceal	10
>\$100 (Obsolete) ATTEMPTS 750.5352A Stolen Prop Receive & Conceal, \$20K or More 10 \$20K or More 750.5352B Stolen Prop Receive & Conceal, \$10 \$1K - <\$20K - 3rd + Offense		(Obsolete)	ATTEMPTS
750.5352A Stolen Prop Receive & Conceal, \$20K or More 10 \$20K or More 750.5352B Stolen Prop Receive & Conceal, \$1K - <\$20K - 3rd + Offense	750.535-A	Stolen Prop Receive & Conceal,	5
\$20K or More ATTEMPTS 750.5352B Stolen Prop Receive & Conceal, \$10 \$1K - <\$20K - 3rd + Offense		>\$100 (Obsolete)	ATTEMPTS
750.5352B Stolen Prop Receive & Conceal, \$1K - <\$20K - 3rd + Offense	750.5352A	Stolen Prop Receive & Conceal,	10
\$1K - <\$20K - 3rd + Offense ATTEMPTS 750.5353A Stolen Prop Receive & Conceal, \$1K - <\$20K		\$20K or More	ATTEMPTS
\$1K - <\$20K - 3rd + Offense ATTEMPTS 750.5353A Stolen Prop Receive & Conceal, \$1K - <\$20K	750.5352B	Stolen Prop Receive & Conceal,	
750.5353A Stolen Prop Receive & Conceal, \$1K - <\$20K			ATTEMPTS
\$1K - <\$20K ATTEMPTS 750.5353B Stolen Prop Receive & Conceal, \$200 - <\$1K - 2nd + Offense	750.5353A		
750.5353B Stolen Prop Receive & Conceal, \$200 - <\$1K - 2nd + Offense	, , , , , , , , , , , , , , , , , , , ,		-
\$200 - <\$1K - 2nd + Offense ATTEMPTS 750.5354A Stolen Prop Receive & Conceal, \$200 - <\$1K	750 5252P		
750.5354A Stolen Prop Receive & Conceal, \$200 - <\$1K	750.55556		
\$200 - <\$1K ATTEMPTS 750.5354B Stolen Prop Receive & Conceal MISD 750.5355 Stolen Prop Receive & Conceal, MISD 750.5357 Stolen Prop Receive & Conceal, 5 Motor Vehicle ATTEMPTS 750.535A2 Motor Vehicles - Operate 10 Chop Shop ATTEMPTS 750.535B Weapons - Firearms, Receive & 10 Conceal ATTEMPTS 750.539B Eavesdropping - Trespassing for MISD ATTEMPTS ATTEMPTS 750.539C Eavesdropping - Install/Use 2 ATTEMPTS 2 750.539D Eavesdropping - Install/Use 2 ATTEMPTS 2 750.540 Telephone - Tap/Cut Lines 2 ATTEMPTS 2 750.5405A Interfere w/ Electronic 2 Communications ATTEMPTS 750.540C4 Telecommunications - Access 4 Device Violations ATTEMPTS 750.540E Telecommunications - Malicious Use MISD </td <td>750 50544</td> <td></td> <td></td>	750 50544		
750.5354BStolen Prop Receive & Conceal ATTEMPTSMISD ATTEMPTS750.5355Stolen Prop Receive & Conceal, Under \$200MISD ATTEMPTS750.5357Stolen Prop Receive & Conceal, Motor Vehicle5 Motor Vehicle750.535A2Motor Vehicles - Operate Chop Shop10 ATTEMPTS750.535BWeapons - Firearms, Receive & Conceal10 ATTEMPTS750.539BEavesdropping - Trespassing for ATTEMPTSMISD ATTEMPTS750.539CEavesdropping - Install/Use2 ATTEMPTS750.539DEavesdropping - Install/Use2 ATTEMPTS750.540Telephone - Tap/Cut Lines2 ATTEMPTS750.5405AInterfere w/ Electronic Communications2 ATTEMPTS750.54064Telecommunications - Access Device ViolationsATTEMPTS750.540ETelecommunications - Malicious Use ThreatMISD ATTEMPTS750.543MTerrorism - False Report or Threat20 ATTEMPTS750.552TrespassMISD ATTEMPTS750.552BTrespass - State Correctional4	/50.5354A		
Telephone - Tap/Cut Lines Telephone - Tap/Cut Lines Telephone - Tap/Cut Lines Telephone - Tap/Cut Lines Telecommunications - Access Device Violations Telecommunications - Access Device Violations Telecommunications - Malicious Use Device Violations Terrorism - False Report or Telephore - Tap/Sus Pass - State Correctional Telephore - Receive & Conceal, 5 MISD ATTEMPTS			
750.5355 Stolen Prop Receive & Conceal, Under \$200 MISD ATTEMPTS 750.5357 Stolen Prop Receive & Conceal, Motor Vehicle 5 750.5357 Motor Vehicles - Operate Ochop Shop 10 750.535A2 Motor Vehicles - Operate Ochop Shop 10 750.535B Weapons - Firearms, Receive & 10 ATTEMPTS 750.539B Eavesdropping - Trespassing for ATTEMPTS MISD ATTEMPTS 750.539C Eavesdropping - Install/Use 2 2 ATTEMPTS 2 ATTEMPTS 750.539D Eavesdropping - Install/Use 2 2 ATTEMPTS 2 ATTEMPTS 750.540 Telephone - Tap/Cut Lines 2 2 ATTEMPTS 2 ATTEMPTS 750.5405A Interfere w/ Electronic 2 2 Communications ACCESS ACCESS 4 4 Device Violations ATTEMPTS ATTEMPTS 750.540E Telecommunications - Malicious Use ATTEMPTS 750.543M Terrorism - False Report or 20 ATTEMPTS 750.552 Trespass Attachard Correctional ATTEMPTS 750.552B Trespass - State Correctiona	750.5354B	Stolen Prop Receive & Conceal	MISD
Under \$200 Stolen Prop Receive & Conceal, Motor Vehicle 750.5357 Motor Vehicle ATTEMPTS 750.535A2 Motor Vehicles - Operate 10 Chop Shop ATTEMPTS 750.535B Weapons - Firearms, Receive & 10 Conceal ATTEMPTS 750.539B Eavesdropping - Trespassing for MISD ATTEMPTS 750.539C Eavesdropping - Install/Use 2 ATTEMPTS 750.539D Eavesdropping - Install/Use 2 ATTEMPTS 750.540 Telephone - Tap/Cut Lines 2 ATTEMPTS 750.5405A Interfere w/ Electronic 2 Communications ATTEMPTS 750.540C4 Telecommunications ATTEMPTS 750.540E Telecommunications - Malicious Use MISD ATTEMPTS 750.543M Terrorism - False Report or 20 Threat ATTEMPTS 750.552 Trespass MISD ATTEMPTS 750.552B Trespass - State Correctional 4			ATTEMPTS
750.5357 Stolen Prop Receive & Conceal, Motor Vehicle ATTEMPTS 750.535A2 Motor Vehicles - Operate 10 Chop Shop ATTEMPTS 750.535B Weapons - Firearms, Receive & 10 Conceal ATTEMPTS 750.539B Eavesdropping - Trespassing for MISD ATTEMPTS 750.539C Eavesdropping 2 ATTEMPTS 750.539D Eavesdropping - Install/Use 2 ATTEMPTS 750.540 Telephone - Tap/Cut Lines 2 ATTEMPTS 750.5405A Interfere w/ Electronic 2 Communications ATTEMPTS 750.540C4 Telecommunications - Access 4 Device Violations ATTEMPTS 750.540E Telecommunications - Malicious Use MISD ATTEMPTS 750.543M Terrorism - False Report or 20 Threat ATTEMPTS 750.552 Trespass MISD ATTEMPTS 750.552B Trespass - State Correctional 4	750.5355	Stolen Prop Receive & Conceal,	MISD
Motor Vehicle ATTEMPTS 750.535A2 Motor Vehicles - Operate 10 Chop Shop ATTEMPTS 750.535B Weapons - Firearms, Receive & 10 Conceal ATTEMPTS 750.539B Eavesdropping - Trespassing for MISD ATTEMPTS 750.539C Eavesdropping - Install/Use 2 ATTEMPTS 750.539D Eavesdropping - Install/Use 2 ATTEMPTS 750.540 Telephone - Tap/Cut Lines 2 ATTEMPTS 750.5405A Interfere w/ Electronic 2 Communications ATTEMPTS 750.540C4 Telecommunications - Access 4 Device Violations ATTEMPTS 750.540E Telecommunications - Malicious Use MISD ATTEMPTS 750.543M Terrorism - False Report or 20 Threat ATTEMPTS 750.552 Trespass MISD ATTEMPTS 750.552B Trespass - State Correctional 4		Under \$200	ATTEMPTS
750.535A2 Motor Vehicles - Operate Chop Shop ATTEMPTS 750.535B Weapons - Firearms, Receive & 10 Conceal ATTEMPTS 750.539B Eavesdropping - Trespassing for MISD ATTEMPTS 750.539C Eavesdropping - Install/Use 2 ATTEMPTS 750.539D Eavesdropping - Install/Use 2 ATTEMPTS 750.540 Telephone - Tap/Cut Lines 2 ATTEMPTS 750.5405A Interfere w/ Electronic 2 Communications ATTEMPTS 750.540C4 Telecommunications - Access 4 Device Violations ATTEMPTS 750.540E Telecommunications - Malicious Use MISD ATTEMPTS 750.543M Terrorism - False Report or 20 Threat ATTEMPTS 750.552 Trespass MISD ATTEMPTS 750.552B Trespass - State Correctional 4	750.5357	Stolen Prop Receive & Conceal,	5
Chop Shop ATTEMPTS 750.535B Weapons - Firearms, Receive & 10 Conceal ATTEMPTS 750.539B Eavesdropping - Trespassing for ATTEMPTS 750.539C Eavesdropping - Install/Use 2 ATTEMPTS 750.539D Eavesdropping - Install/Use 2 ATTEMPTS 750.540 Telephone - Tap/Cut Lines 2 ATTEMPTS 750.5405A Interfere w/ Electronic 2 Communications ATTEMPTS 750.540C4 Telecommunications - Access 4 Device Violations ATTEMPTS 750.540E Telecommunications - Malicious Use MISD ATTEMPTS 750.543M Terrorism - False Report or 20 Threat ATTEMPTS 750.552 Trespass MISD ATTEMPTS 750.552B Trespass - State Correctional 4		Motor Vehicle	ATTEMPTS
750.535B Weapons - Firearms, Receive & 10 Conceal ATTEMPTS 750.539B Eavesdropping - Trespassing for MISD ATTEMPTS 750.539C Eavesdropping 2 ATTEMPTS 750.539D Eavesdropping - Install/Use 2 ATTEMPTS 750.540 Telephone - Tap/Cut Lines 2 ATTEMPTS 750.5405A Interfere w/ Electronic 2 Communications ATTEMPTS 750.540C4 Telecommunications - Access 4 Device Violations ATTEMPTS 750.540E Telecommunications - Malicious Use MISD ATTEMPTS 750.543M Terrorism - False Report or 20 Threat ATTEMPTS 750.552 Trespass MISD ATTEMPTS 750.552B Trespass - State Correctional 4	750.535A2	Motor Vehicles - Operate	10
Conceal ATTEMPTS 750.539B Eavesdropping - Trespassing for ATTEMPTS 750.539C Eavesdropping - Install/Use 2 ATTEMPTS 750.539D Eavesdropping - Install/Use 2 ATTEMPTS 750.540 Telephone - Tap/Cut Lines 2 ATTEMPTS 750.5405A Interfere w/ Electronic 2 Communications ATTEMPTS 750.540C4 Telecommunications - Access 4 Device Violations ATTEMPTS 750.540E Telecommunications - Malicious Use ATTEMPTS 750.543M Terrorism - False Report or 20 Threat ATTEMPTS 750.552 Trespass MISD ATTEMPTS 750.552B Trespass - State Correctional 4		Chop Shop	ATTEMPTS
Conceal ATTEMPTS 750.539B Eavesdropping - Trespassing for ATTEMPTS 750.539C Eavesdropping - Install/Use 2 ATTEMPTS 750.539D Eavesdropping - Install/Use 2 ATTEMPTS 750.540 Telephone - Tap/Cut Lines 2 ATTEMPTS 750.5405A Interfere w/ Electronic 2 Communications ATTEMPTS 750.540C4 Telecommunications - Access 4 Device Violations ATTEMPTS 750.540E Telecommunications - Malicious Use ATTEMPTS 750.543M Terrorism - False Report or 20 Threat ATTEMPTS 750.552 Trespass MISD ATTEMPTS 750.552B Trespass - State Correctional 4	750.535B	Weapons - Firearms, Receive &	10
750.539B Eavesdropping - Trespassing for MISD ATTEMPTS 750.539C Eavesdropping 2 ATTEMPTS 750.539D Eavesdropping - Install/Use 2 ATTEMPTS 750.540 Telephone - Tap/Cut Lines 2 ATTEMPTS 750.5405A Interfere w/ Electronic 2 Communications ATTEMPTS 750.540C4 Telecommunications - Access 4 Device Violations ATTEMPTS 750.540E Telecommunications - Malicious Use MISD ATTEMPTS 750.543M Terrorism - False Report or 20 Threat ATTEMPTS 750.552 Trespass MISD ATTEMPTS 750.552B Trespass - State Correctional 4			ATTEMPTS
ATTEMPTS 750.539C Eavesdropping 2 ATTEMPTS 2 750.539D Eavesdropping - Install/Use 2 ATTEMPTS 2 750.540 Telephone - Tap/Cut Lines 2 ATTEMPTS 2 750.5405A Interfere w/ Electronic 2 Communications ATTEMPTS 750.540C4 Telecommunications - Access 4 Device Violations ATTEMPTS 750.540E Telecommunications - Malicious Use MISD ATTEMPTS ATTEMPTS 750.543M Terrorism - False Report or 20 Threat ATTEMPTS 750.552 Trespass MISD ATTEMPTS ATTEMPTS 750.552B Trespass - State Correctional 4	750 539B	Favesdronning - Trespassing for	
750.539C Eavesdropping 2 ATTEMPTS 750.539D Eavesdropping - Install/Use 2 ATTEMPTS 750.540 Telephone - Tap/Cut Lines 2 ATTEMPTS 2 ATTEMPTS 750.5405A Interfere w/ Electronic 2 Communications ATTEMPTS 750.540C4 Telecommunications - Access 4 Device Violations ATTEMPTS 750.540E Telecommunications - Malicious Use MISD ATTEMPTS ATTEMPTS 750.543M Terrorism - False Report or 20 Threat ATTEMPTS 750.552 Trespass MISD ATTEMPTS ATTEMPTS 750.552B Trespass - State Correctional 4	700.0075	Euvesuropping mespassing for	
ATTEMPTS 750.539D Eavesdropping - Install/Use 2 ATTEMPTS 2 750.540 Telephone - Tap/Cut Lines 2 ATTEMPTS 2 750.5405A Interfere w/ Electronic 2 Communications ATTEMPTS 750.540C4 Telecommunications - Access 4 Device Violations ATTEMPTS 750.540E Telecommunications - Malicious Use MISD ATTEMPTS ATTEMPTS 750.543M Terrorism - False Report or 20 Threat ATTEMPTS 750.552 Trespass MISD ATTEMPTS ATTEMPTS 750.552B Trespass - State Correctional 4	750 520C	Favordropping	
750.539D Eavesdropping - Install/Use 2 ATTEMPTS 750.540 Telephone - Tap/Cut Lines 2 750.5405A Interfere w/ Electronic 2 Communications ATTEMPTS 750.540C4 Telecommunications - Access Device Violations 4 750.540E Telecommunications - Malicious Use ATTEMPTS 750.543M Terrorism - False Report or 20 Threat ATTEMPTS 750.552 Trespass MISD ATTEMPTS 750.552B Trespass - State Correctional 4	730.3370	Lavesdropping	_
ATTEMPTS 750.540 Telephone - Tap/Cut Lines 2 ATTEMPTS 2 750.5405A Interfere w/ Electronic 2 Communications ATTEMPTS 750.540C4 Telecommunications - Access Device Violations 4 750.540E Telecommunications - Malicious Use ATTEMPTS 750.543M Terrorism - False Report or 20 Threat ATTEMPTS 750.552 Trespass MISD ATTEMPTS 750.552B Trespass - State Correctional	750 5200	Face advanced in the Landau Man	
750.540 Telephone - Tap/Cut Lines 2 ATTEMPTS ATTEMPTS 750.5405A Interfere w/ Electronic 2 Communications ATTEMPTS 750.540C4 Telecommunications - Access 4 Device Violations ATTEMPTS 750.540E Telecommunications - Malicious Use MISD ATTEMPTS ATTEMPTS 750.543M Terrorism - False Report or 20 Threat ATTEMPTS 750.552 Trespass MISD ATTEMPTS ATTEMPTS 750.552B Trespass - State Correctional 4	/50.539D	Lavesgropping - Install/Use	_
ATTEMPTS 750.5405A Interfere w/ Electronic Communications 2 Communications 750.540C4 Telecommunications - Access Device Violations 4 ATTEMPTS 750.540E Telecommunications - Malicious Use ATTEMPTS 750.543M Terrorism - False Report or 20 Threat ATTEMPTS 750.552 Trespass MISD ATTEMPTS 750.552B Trespass - State Correctional 4			
750.5405A Interfere w/ Electronic 2 Communications ATTEMPTS 750.540C4 Telecommunications - Access 4 Device Violations ATTEMPTS 750.540E Telecommunications - Malicious Use MISD ATTEMPTS 750.543M Terrorism - False Report or 20 Threat ATTEMPTS 750.552 Trespass MISD ATTEMPTS 750.552B Trespass - State Correctional 4	750.540	rerephone - Tap/Cut Lines	2
CommunicationsATTEMPTS750.540C4Telecommunications - Access4Device ViolationsATTEMPTS750.540ETelecommunications - Malicious UseMISDATTEMPTS750.543MTerrorism - False Report or20ThreatATTEMPTS750.552TrespassMISDATTEMPTS750.552BTrespass - State Correctional4			ATTEMPTS
750.540C4 Telecommunications - Access Device Violations 4 750.540E Telecommunications - Malicious Use ATTEMPTS 750.543M Terrorism - False Report or Threat ATTEMPTS 750.552 Trespass MISD ATTEMPTS 750.552B Trespass - State Correctional 4	750.5405A	Interfere w/ Electronic	2
Device Violations ATTEMPTS 750.540E Telecommunications - Malicious Use MISD ATTEMPTS ATTEMPTS 750.543M Terrorism - False Report or Threat 20 ATTEMPTS ATTEMPTS 750.552 Trespass MISD ATTEMPTS Trespass - State Correctional 4		Communications	ATTEMPTS
750.540E Telecommunications - Malicious Use MISD ATTEMPTS 750.543M Terrorism - False Report or 20 Threat ATTEMPTS 750.552 Trespass MISD ATTEMPTS 750.552B Trespass - State Correctional 4	750.540C4	Telecommunications - Access	4
ATTEMPTS 750.543M Terrorism - False Report or Threat 20 ATTEMPTS 750.552 Trespass MISD ATTEMPTS 750.552B Trespass - State Correctional 4		Device Violations	ATTEMPTS
750.543M Terrorism - False Report or Threat 20 ATTEMPTS 750.552 Trespass MISD ATTEMPTS 750.552B Trespass - State Correctional 4	750.540E	Telecommunications - Malicious Use	e MISD
750.543M Terrorism - False Report or Threat 20 ATTEMPTS 750.552 Trespass MISD ATTEMPTS 750.552B Trespass - State Correctional 4			ATTEMPTS
Threat ATTEMPTS 750.552 Trespass MISD ATTEMPTS ATTEMPTS 750.552B Trespass - State Correctional 4	750.543M	Terrorism - False Report or	
750.552 Trespass MISD ATTEMPTS 750.552B Trespass - State Correctional 4	700.010101	·	
750.552B Trespass - State Correctional 4	750 552		
750.552B Trespass - State Correctional 4	750.552	псэраээ	
	750 5500	Transpace State Commentional	
Facility ATTEMPTS	/5U.552B	•	
		racility	ATTEMPTS

24% 23% 32% 20% 34,987 9,076 7,793 11,371 6,331 3,757 343 972 1,105 1,292 34 8 7 15 4 4 1 1 2 1 1 2 1 1 2 1 1 2 1 1 1 35 9 7 5 14 3 2 1 1 563 171 91 177 121 64 3 13 29 18 8 4 1 2 1 1 1 58 34 49 4 2 1 1 54 31 8 11 1 1 1 1	er ³ .661 19% 116 445 116 116 116 116 116 116 116 116 116 11
38,744 9,419 8,765 12,476 7,623 4 34,987 9,076 7,793 11,371 6,331 4 3,757 343 972 1,105 1,292 34 8 7 15 4 4 1 1 2 1 1 2 1 1 2 1 1 2 1 1 1 35 9 7 5 14 3 2 1 1 563 171 91 177 121 64 3 13 29 18 8 4 1 2 1 144 1 58 34 49 4 2 1 1 54 31 8 11 1 1 1 1	3 1 2
24% 23% 32% 20% 34,987 9,076 7,793 11,371 6,331 4 3,757 343 972 1,105 1,292 4 34 8 7 15 4 4 1 1 2 1 1 2 1 1 2 1 1 2 1 1 1 35 9 7 5 14 3 2 1 1 563 171 91 177 121 64 3 13 29 18 8 4 1 2 1 1 1 58 34 49 4 2 1 1 54 31 8 11 1 1 1 1	1% 116 45 3 1
34,987 9,076 7,793 11,371 6,331 4 3,757 343 972 1,105 1,292 4 34 8 7 15 4 4 1 1 2 1 1 2 1 1 2 1 1 2 1 1 1 35 9 7 5 14 3 2 1 1 563 171 91 177 121 64 3 13 29 18 8 4 1 2 1 1 1 58 34 49 4 2 1 1 54 31 8 11 1 1 1 1	3 1
3,757 343 972 1,105 1,292 34 8 7 15 4 4 1 1 2 1 1 2 1 1 2 1 1 2 35 9 7 5 14 3 2 1 1 563 171 91 177 121 64 3 13 29 18 8 4 1 2 1 1 1 1 58 34 49 4 2 1 1 54 31 8 11 1 1 1 1	3 1 2
34 8 7 15 4 4 1 1 2 1 1 2 1 1 2 1 1 2 1 1 2 1 1 1 35 9 7 5 14 3 2 1 1 1 1 1 1 1 563 171 91 177 121 1 64 3 13 29 18 8 4 1 2 1 1 1 1 1 1 144 1 58 34 49 4 2 2 1 1 54 31 8 11 1 54 31 8 11 1	3 1
4 1 1 2 1 1 2 1 1 2 1 1 2 1 1 2 1 1 1 35 9 7 5 14 3 2 1 1 1 1 1 1 1 563 171 91 177 121 12 64 3 13 29 18 18 8 4 1 2 1 1 144 1 58 34 49 4 2 1 1 1 1 54 31 8 11 1 54 31 8 11 1	2
4 1 1 2 1 1 2 1 1 2 1 1 2 1 1 2 1 1 1 35 9 7 5 14 3 2 1 1 1 1 1 1 1 563 171 91 177 121 12 64 3 13 29 18 18 8 4 1 2 1 1 144 1 58 34 49 4 2 1 1 1 1 54 31 8 11 1 54 31 8 11 1	2
1 1 3 1 1 1 2 1 35 9 7 3 2 1 1 563 171 91 64 3 13 29 18 8 4 1 1 1 144 1 58 34 49 4 2 2 1 54 31 8 11 1	2
3 1 2 1 1 2 1 1 1 35 9 7 5 14 3 2 1 1 1 1 1 1 1 563 171 91 177 121 1 64 3 13 29 18 18 8 4 1 2 1 1 1 1 1 1 1 1 1 144 1 58 34 49 2 2 2 1<	2
1 1 35 9 7 5 14 3 2 1 1 1 1 1 1 1 563 171 91 177 121 1 64 3 13 29 18 18 8 4 1 2 1 1 1 1 1 1 1 1 1 144 1 58 34 49 4 2 2 1	2
1 1 35 9 7 5 14 3 2 1 1 1 1 1 1 1 563 171 91 177 121 1 64 3 13 29 18 18 8 4 1 2 1 1 1 1 1 1 1 1 1 144 1 58 34 49 4 2 2 1	2
35 9 7 5 14 3 2 1 1 1 1 1 563 171 91 177 121 64 3 13 29 18 8 4 1 2 1 1 1 144 1 58 34 49 4 2 2 1 1 1 54 31 8 11 1 1	2
35 9 7 5 14 3 2 1 1 1 1 1 563 171 91 177 121 64 3 13 29 18 8 4 1 2 1 1 1 144 1 58 34 49 4 2 2 1 1 1 54 31 8 11 1 1	2
3 2 1 1 563 171 91 177 121 64 3 13 29 18 8 4 1 2 1 1 1 1 1 144 1 58 34 49 4 2 2 1 1 54 31 8 11 1 1 1	2
3 2 1 1 563 171 91 177 121 64 3 13 29 18 8 4 1 2 1 1 1 1 1 144 1 58 34 49 4 2 2 1 1 54 31 8 11 1 1 1	2
1 1 563 171 91 177 121 64 3 13 29 18 8 4 1 2 1 1 1 1 1 144 1 58 34 49 4 2 2 1 1 54 31 8 11 1 1 1	2
563 171 91 177 121 64 3 13 29 18 8 4 1 2 1 1 1 1 1 144 1 58 34 49 4 2 2 1 1 54 31 8 11 1 1 1	2
64 3 13 29 18 8 4 1 2 1 1 1 1 1 144 1 58 34 49 4 2 2 1 1 54 31 8 11 1 1 1	2
64 3 13 29 18 8 4 1 2 1 1 1 1 1 144 1 58 34 49 4 2 2 1 1 54 31 8 11 1 1 1	2
8 4 1 2 1 1 1 1 2 1 144 1 58 34 49 4 2 2 1 1 54 31 8 11 1 1 1	2
1 1 1 1 1 1 1 1 1 1 1 1 1 1 1 1 1 1 1	
144 1 58 34 49 4 2 2 1 1 54 31 8 11 1 1 1	
4 2 2 1 54 31 1 1	ว
54 31 8 11 1 1	_
1 1	
1 1	
	4
582 153 108 140 181	
73 6 23 14 30	
38 8 6 12 12	
16 2 3 11	
162 59 20 57 26	
24 1 9 10 3	1
1 1 1	
1 1 1	
12	
13 1 4 8	
1 1 1	
• ' '	
164 34 35 66 26	3
22 5 13 3	ა 1
2 1 1	
<u> </u>	
18 10 2 3	3
10 3 4 2	1
1 1 1	
17 12 3	2
2 2	

2013 Criminal Court Dispositions by Offense and Type of Disposition — Non-Assaultive Offenses

Page 19 of 20

	(GRAND TOTAL
		%
		VIOLATIONS
		ATTEMPTS
Compiled Laws	Offense	Max. Penalty
750.552c	Trespass Upon Key Facility	4
		ATTEMPTS
752.10031	Health Care Fraud - False Claim	4
		ATTEMPTS
752.10032	Health Care Fraud - Medically	4
	Unnecessary	ATTEMPTS
752.1005	Health Care Fraud - Conspiracy	10
		ATTEMPTS
752.10541	Copying Audio/Video Recordings for	MISD
	Gain - Misdemeanor	ATTEMPTS
752.10542	Copy Audio/Video for Gain -	5
	Felony	ATTEMPTS
752.1084	Organized Retail Crime	5
		ATTEMPTS
752.11	Public Officials - Willful Failure to	MISD
	Uphold Law	ATTEMPTS
752.21	Cruelty to Animals	MISD
	· ·	ATTEMPTS
752.272	Chemical Agents - Prohibited Uses	MISD
	G	ATTEMPTS
752.7971C1	Computers - Fraudulent Access,	5
	\$1K - <\$20K	ATTEMPTS
752.7972A	Computers - Unauthorized	5
	Access	ATTEMPTS
752.7973A	Computers - Use to Commit Crime	1
	Max 1 Yr or Less	ATTEMPTS
752.7973C	Computers - Use to Commit Crime	4
	Max 2 yrs - <4 yrs	ATTEMPTS
752.7973D	Computers - Use to Commit Crime	7
	Max 4 yrs - <10 yrs	ATTEMPTS
752.7973E	Computers - Use to Commit Crime	10
-	Max 10 yrs - <20 yrs	ATTEMPTS
752.7973F	Computers - Use to Commit Crime	20
	Max 20 yrs or More	ATTEMPTS
752.811A	Breaking & Entering - Coin	3
	Operated Device	ATTEMPTS
752.811B	Breaking & Entering - Possess Tool	3
	to Open Coin-Operated Device	ATTEMPTS
767A.91A	Prosecutor's Investigative	15
	Perjury	ATTEMPTS
767A.91B	Prosecutor's Investigative	LIFE
	Subpoena Perjury	ATTEMPTS
769.10	Habitual Offender - 2nd Offense	LIFE
707.10	Trabitadi Offeriaci Zila Offeriaci	
769.12	Habitual Offender - 4th Offense	ATTEMPTS LIFE
, 0 /. 12	Habitaar Offender - 4th Offense	
771.3F	Tampering with Electronic Monitorin	ATTEMPTS q 2
7 7 1.31	Device	_
	DCAICE	ATTEMPTS

	DISPOSITIONS							
				Jail/				
	Total	Prison ¹	Jail		Probation ²	Other ³		
	38,744	9,419	8,765	12,476	7,623	461		
		24%	23%	32%	20%	1%		
	34,987	9,076	7,793	11,371	6,331	416		
	3,757	343	972	1,105	1,292	45		
	2			2				
	1		1					
	3	1	1	1				
	1				1			
	1				1			
	1			1				
	2		1	1				
	-							
	22		7	4	10	1		
	7		3		4	'		
	39	12	6	12	9			
	39	12	2	12	7			
	3 2			ı	2			
	2				2			
	4							
	1				1			
			_					
	1		1					
	3				2	1		
	2			2				
	1			1				
	9		3	3	3			
	10	1	4	3	2			
	2		1	1				
	155	62	8	70	15			
	2			2				
	9	2	1	2	4			
	1		1					
	18	16	1	1				
	1			1				
	32	8	7	13	4			
			,					
	1			1				
	'			'				
	4		2	2				
	4		_					
	7	4		1	2			
	/	4		'				
			4	1				
	2		1	1				
	1	1						
	1					1		
·	particular type of crime. They may or may not be in							

2013 Criminal Court Dispositions by Offense and Type of Disposition — Non-Assaultive Offenses

Page 20 of 20

			GRAND TOTAL
			%
			VIOLATIONS
	Commiled Louis	Offense	ATTEMPTS
-	Compiled Laws		Max. Penalty
	800.263A2	Prisons - Possession/Use of a	5
-		Cellphone	ATTEMPTS
	800.2811	Prisons - Furnish Contraband	5
-	000 0010	to Prisoner in Prison	ATTEMPTS
	800.2813	Prisons - Bring Contraband	5
ŀ	000 001 1	Into Prison	ATTEMPTS
	800.2814	Prisons - Prisoner Possessing	5
-	000 2022	Contraband	ATTEMPTS
	800.2833	Prisons - Bring Weapon into	5
-	000 2024	Drivens Drivens Decessing	ATTEMPTS
	800.2834	Prisons - Prisoner Possessing	5
-	800.283A	Weapon Prisons - Furnish Cellphone	ATTEMPTS 5
	600.263A	to Prisoner	-
ŀ	801.2621A	Jails - Bring Weapon Into	ATTEMPTS 5
	001.2021A	Jans - Bring Weapon Into	ATTEMPTS
-	801.2622	Jails - Prisoner Possess	5 ATTEMPTS
	001.2022	Weapon	ATTEMPTS
-	801.262A1	Jails - Furnishing Cell Phone to	5
		Prisoner	ATTEMPTS
	801.262A2	Jails - Prisoner Possessing	5
		a Cell Phone	ATTEMPTS
	801.2631	Jails - Furnish Contraband	5
		to Prisoner	ATTEMPTS
	801.2632	Jails - Prisoner Possessing	5
		Contraband	ATTEMPTS

DISPOSITIONS						
			Jail/			
Total	Prison ¹	Jail		Probation ²	Other ³	
38,744	9,419	8,765	12,476	7,623	461	
	24%	23%	32%	20%	1%	
34,987	9,076	7,793	11,371	6,331	416	
3,757	343	972	1,105	1,292	45	
1	1					
2	2					
13	5	2	5	1		
4	2	1			1	
24	4	10	8	2		
6	2	3	1			
28	22	4	1	1		
10	10					
2	1		1			
1 1 1 1 1 1 1 1 1 1 1 1 1 1 1 1 1 1 1 1	100	4	1			
110	109	1	1			
36 6	33 1	2	1			
0	'	4	'			
3		1	1	1		
	2	1				
3	2	'				
1	1					
1			1			
8	2	3	3			
31	5	12	10	4		
1			1			
51	17	15	17	2		
8	1	4	1	2		

NOTE: Be sure to check for related offense codes when examining a particular type of crime. They may or may not be in sequential order or even on the same page. Offenders may have multiple dispositions.

Source: OMNI Court Disposition Extracts

¹ Includes HYTA Prison.

² Includes Delayed and Suspended Sentences, HYTA Probation, and SAI Probation.

³ Includes Restitution, Fines, Costs, Community Service and DHS sentences.

2013 Criminal Court Dispositions by Offense and Type of Disposition — Drug Offenses

Page 1 of 4

		GRA	AND TOTAL
			%
		V	IOLATIONS
		v	ATTEMPTS
	Compiled Laws	Offense M	ax. Penalty
	333.17764	Contr. Sub Sale of Drug/Device with	
	000 477//	Misleading Label	ATTEMPTS
	333.17766	Contr. Sub Drugs, Obtain by False Rx	MISD
			ATTEMPTS
	333.17766B	Contr. Sub Drugs, Obtain by False	MISD
		Representation	ATTEMPTS
	333.17766C	Contr. Sub Drugs, Falsely Make/Utter/	2
		Publish/Pass/Alter/Forge Rx	ATTEMPTS
	333.17766C1	Contr. Sub Ephedrine/Pseudoephedrin	ie 2
		Posses >12 grams	ATTEMPTS
	333.17766D	Contr. Sub Drugs, Knowingly Posses	MISD
		False/Forged/Altered Rx	ATTEMPTS
	333.17766E	Contr. Sub Drugs, Knowingly Attempts	s MISD
		to Possess False/Forged/Altered Rx	ATTEMPTS
	333.17766F	Contr. Sub Drugs, Possess/Control Rx	
		for Purpose of Resale/Dispensary	ATTEMPTS
	333.26424	Contr. Sub Illegal Sale of	2
		Medical Marihuana	ATTEMPTS
	333.73022	Controlled Substances - Drugs,	MISD
		Label Alteration/Defacement	ATTEMPTS
	333.73413	Contr. Sub Imitation Mfg/	2
		Distribution	ATTEMPTS
	333.74012A	Contr. Sub Del/Mfg	LIFE
	00017 10 1271	(Narcotic or Cocaine)	ATTEMPTS
	333.74012A1	Contr. Sub Del/Mfg 1,000+	LIFE
	000.710127(1	Grams (Narc. or Cocaine)	ATTEMPTS
	333.74012A2	Contr. Sub Del/Mfg 450 - 999	30
	333.74012712	Grams (Narc. or Cocaine)	ATTEMPTS
	333.74012A3	Contr. Sub Del/Mfg 50 - 449	20
	333.74012A3	9	
	222 7401244	Grams (Narc. or Cocaine)	ATTEMPTS
	333.74012A4	Contr. Sub Del/Mfg Under 50	20
	222 740420 4	Grams (Narc. or Cocaine)	ATTEMPTS
	333.74012B-A	Contr. Sub Del/Mfg (Sched. 1-3),	7
		Except Marijuana	ATTEMPTS
	333.74012B-B	Contr. Sub Del/Mfg (Subs added	7
		Sched. 1-3 by Rule)	ATTEMPTS
	333.74012B1	Contr. Sub Del/Mfg Meth/Ecstasy	20
			ATTEMPTS
	333.74012C	Contr. Sub Del/Mfg (Sched. 4,	4
		or Added by Rule)	ATTEMPTS
	333.74012C-A	Contr. Sub Del/Mfg (Sched. 4)	4
			ATTEMPTS
	333.74012C-B	Contr. Sub Del/Mfg (Added to	4
		Sched. 4 by Board Rule)	ATTEMPTS
	333.74012D	Contr. Sub Del/Mfg (Sched. 5)	2
			ATTEMPTS
	333.74012D1	Contr. Sub Del/Mfg 45 or More	15
		Kilograms Marijuana	ATTEMPTS
_		-	

	DISPOSITIONS						
			Jail/				
Total	Prison ¹	Jail	Probation ²		Other ³		
18,659	2,394	4,741	6,811	4,541	172		
	13%	25%	37%	24%	1%		
17,562	2,314	4,517	6,573	3,995	163		
1,097	80	224	238	546	9		
1		1					
1		1					
1				1			
4		2	2				
7	4	2	1				
3		1		2			
5		2		3			
1					1		
15		5	4		•		
			4	6			
2		1		1			
61	9	28 1	18 1	5 1	1		
2		2					
7	6		1				
4	4						
56	47	1	1	2	1		
9			4	3	'		
	6	1	745	1			
2,174	599	447	745	379	4		
295	34	59	42	160	4		
527	113	87	244	82	1		
13	1	2	5 4	1			
172	106	7	54	5			
8	3		5				
1				1			
108	26	22	48	11	1		
6		1	1	1 4			
18	4	1	9	4			
5	1	1	1	1	1		
particular	tuna of aris						

A₂b

2013 Criminal Court Dispositions by Offense and Type of Disposition — Drug Offenses

Page 2 of 4

		(GRAND TOTAL
			%
			VIOLATIONS
			ATTEMPTS
ļ.	Compiled Laws		Max. Penalty
	333.74012D2	3	7
		Kilograms Marijuana	ATTEMPTS
	333.74012D3	Contr. Sub Del/Mfg Marijuana	4
			ATTEMPTS
	333.74012F	Prescription Forms - Del/Mfg/	7
		Intent	ATTEMPTS
	333.7401C2A	Contr. Sub Operate/Maintain Lab	10
			ATTEMPTS
	333.7401C2B	Contr. Sub Operate/Maintain Lab	20
		Near Minor	ATTEMPTS
	333.7401C2C	Contr. Sub Operate/Maintain Lab	20
		Involving Hazardous Waste	ATTEMPTS
	333.7401C2D	Contr. Sub Operate/Maintain Lab	20
		Near Specified Places	ATTEMPTS
	333.7401C2E	Contr. Sub Operate/Maintain Lab	25
		Involving Firearm	ATTEMPTS
	333.7401C2F	Contr. Sub Operate/Maintain Lab	20
		Involving Meth	ATTEMPTS
	333.74022A	Contr. Sub Create/Del./Intent	10
		Counterfeit (Narcotic)	ATTEMPTS
	333.74022B	Contr. Sub Create/Del./Intent	5
		Counterfeit (Sched. 1-3)	ATTEMPTS
	333.74022C	Contr. Sub Create/Del./Counterfe	it 4
		Sub. (Sched. 4)	ATTEMPTS
	333.74022D	Contr. Sub Create/Del./Counterfe	it 2
		Sub. (Sched. 5)	ATTEMPTS
	333.74022E	Contr. Sub Create/Deliver	15
		Analogue	ATTEMPTS
	333.74032A1	Contr. Sub Possess 1,000+	LIFE
		Grams (Narcotic)	ATTEMPTS
	333.74032A2	Contr. Sub Possess 450 - 999	30
		Grams (Narcotic)	ATTEMPTS
	333.74032A3	Contr. Sub Possess 50 - 449	20
		Grams (Narcotic)	ATTEMPTS
	333.74032A4	Contr. Sub Possess 25 - 49	4
		Grams (Narcotic)	ATTEMPTS
	333.74032A5	Contr. Sub Possess <25 Grams	4
		(Narcotic)	ATTEMPTS
	333.74032B	Contr. Sub Possess	2
		Analogues/Sched. 1-4	ATTEMPTS
	333.74032B-A	Contr. Sub Possess	2
		Analogues/Sched. 1-4	ATTEMPTS
	333.74032B-B	Contr. Sub Possess	2
		Analogues/Sched. 1-4	ATTEMPTS
	333.74032B1	Contr. Sub Possess	10
		Methamphetamine	ATTEMPTS
	333.74032C-A	Contr. Sub Possess Sched. 5	1
			ATTEMPTS

	DISPOSITIONS						
			Jail/				
Total	Prison 1	Jail	Probation 2	Probation 2	Other ³		
18,659	2,394	4,741	6,811	4,541	172		
	13%	25%	37%	24%	1%		
17,562	2,314	4,517	6,573	3,995	163		
1,097	80	224	238	546	9		
131	12	18	75	23	3		
11	2.42	F 40	2	9	17		
2,414	242	542	930	683	17		
276 17	8	50	58 5	156 6	4		
2	2	4	1	1			
95	22	12	59	2			
2	1	12	1	_			
17	10		7				
			,				
34	14		20				
24	21		3				
4	2		2				
389	255	14	101	19			
19	7	2	10				
11	1	2	6	2			
3	1	1	1				
1	1						
1			1				
'			'				
6	5		1				
3	5		'	3			
2	2						
	-						
1	1						
10	10						
21	1	5	11	4			
4,621	358	1,321	1,712	1,198	32		
231	10	49	29	143			
1 770			1				
1,772	98	462	771	428	13		
81		17	22	38	4		
36		8	16	12			
1.062	197	247	1	110	2		
1,062 44	197 5	267	477 28	119			
20	<u>ა</u>	6	9	5 5			
20		0	7				

A₂b

2013 Criminal Court Dispositions by Offense and Type of Disposition — Drug Offenses

Page 3 of 4

		G	RAND TOTAL
			%
			VIOLATIONS
			ATTEMPTS
	Compiled Laws	Offense	Max. Penalty
	333.74032CB		MISD
			ATTEMPTS
	333.74032D	Contr. Sub Possess Marijuana	1
			ATTEMPTS
	333.74032F	Prescription Forms - Possession	MISD
	00017 10021	. resemption remise resesses.	ATTEMPTS
	333.7403A	Controlled Substance - Fraudulently	4
	333.74037	Obtaining	ATTEMPTS
-	333.74042	Controlled Substance - Possession	MISD
	333.74042	Controlled Substance 1 033e33ion	
	333.74042A	Contr. Sub Use (Narcotic/Cocaine/	ATTEMPTS 1
	333.7404271	Meth/Ecstasy)	ATTEMPTS
	333.74042B	Contr. Sub Use	1
	333.74042B	Conti. Sub Use	•
	333.74042C	Contr. Sub Use, Sched. 5 or	ATTEMPTS MISD
	333.740420	LSD, Etc.	
	333.74042D	· · · · · · · · · · · · · · · · · · ·	ATTEMPTS MISD
	333.74042D	Contr. Sub Use of Marijuana	
-	222 740ED	Contr. Sub Manufacture/	ATTEMPTS
	333.7405B		2
-	222 74050	Distribute Outside of License	ATTEMPTS
	333.7405D	Contr. Sub Maintain Drug	2
	333.74071C	House Contr. Sub. Obtain by Froud	ATTEMPTS
	333.74071C	Contr. Sub Obtain by Fraud	4
-	333.74071G	Contr. Sub Counterfeit	ATTEMPTS
	333.74071G		4
-	222 740741 4	Prescription Form	ATTEMPTS
	333.74U/AT-A	Contr. Sub Attempt Felony	LIFE
-	000 740744		ATTEMPTS
	333.7407AA	Contr. Sub Inducing Person to	VAR
-	000 74404 4	Violate - Life Felony	ATTEMPTS
	333.74101-A	Contr. Sub Deliver to Minor	40
	222 74424 5	<50 Grams (Narcotic/Cocaine)	ATTEMPTS
	333.74101-B	Contr. Sub Deliver to Minor	14
	000 74101 5	(Sched. 1-3, Except Marij./Coc.)	ATTEMPTS
	333.74101-D	Contr. Sub Delivery to Minor,	8
		Sched. 4 and Marijuana	ATTEMPTS
	333.74102	Contr. Sub Distribution w/o	60
		Remuneration (Marijuana)	ATTEMPTS
	333.74102-A	Contr. Sub Deliver <50 Grams,	60
		School Prop. (Narc/Cocaine)	ATTEMPTS
	333.74103	Contr. Sub Intent Deliver	40
		<50 Grams, School Prop (Narc.)	ATTEMPTS
	333.74104-A	Contr. Sub Possess on School/	8
		Library Prop. (Narc./Coc.) <25 Gram	s ATTEMPTS
	333.74104-B	Contr. Sub Possess on School/	4
		Library Property (Sched.1-4)	ATTEMPTS
	333.74104-D	Contr. Sub Possess Marijuana,	2
		on School/Library Property	ATTEMPTS

DISPOSITIONS						
			Jail/			
Total	Prison ¹	Jail		Probation 2	Other ³	
18,659	2,394	4,741	6,811	4,541	172	
	13%	25%	37%	24%	1%	
17,562	2,314	4,517	6,573	3,995	163	
1,097	80	224	238	546	9	
1				1		
2,115	42	771	643	604	55	
6		4		2		
3		1	2			
20		3	11	6		
1				1		
3			1	2		
194		75	63	53	3	
176	2	45	30	98	1	
1				1		
2		2				
29		13	7	6	3	
		4				
1		1				
707	/ /	220	227	122	22	
787	64	230 9	337	133 3	23	
16 212	21	59	3 86	46	1	
52	5	20	17	10		
9	1	3	1	4		
Í			·	·		
37		16	18	3		
9			8	1		
1				1		
1				1		
2	1			1		
2				2		
1			1			
5	1	4				
23		5	12	6		
1	1					
4	3				1	
6		1	4	1		
1		1				
6	3			3		
1			1			
29		7	11	11		

A2b

2013 Criminal Court Dispositions by Offense and Type of Disposition — Drug Offenses

Page 4 of 4

		GRAND TOTAL %
		VIOLATIONS ATTEMPTS
Compiled Lav	vs Offense	Max. Penalty
333.7410A	Contr. Sub Deliver/Possess	2
	in Park	ATTEMPTS
333.74132	Contr. Sub 2nd+ Offense -	VAR
	Double Penalty	ATTEMPTS
335.07	Marihuana, Possession	MISD
		ATTEMPTS

DISPOSITIONS						
			Jail/			
Total	Prison ¹	Jail	Probation 2	Probation 2	Other ³	
18,659	2,394	4,741	6,811	4,541	172	
	13%	25%	37%	24%	1%	
17,562	2,314	4,517	6,573	3,995	163	
1,097	80	224	238	546	9	
1			1			
9		5	3	1		
2		1		1		
3				3		

NOTE: Be sure to check for related offense codes when examining a particular type of crime. They may or may not be in sequential order or even on the same page. Offenders may have multiple dispositions.

Source: OMNI Court Disposition Extracts

¹ Includes HYTA Prison.

 $^{^{\}rm 2}$ Includes Delayed and Suspended Sentences, HYTA Probation, and SAI Probation.

³ Includes Restitution, Fines, Costs, Community Service and DHS sentences.

A₂c

2013 Criminal Court Dispositions by Offense and Type of Disposition — Assaultive Offenses

Page 1 of 10

		GF	RAND TOTAL
			%
		,	/IOLATIONS
		· ·	ATTEMPTS
	Compiled Laws	o Offense M	Max. Penalty
ŀ			
	75.50C4	Police Animal/Search & Rescue	MISD
-		Dog, Harassing	ATTEMPTS
	257.601C2	Moving Violation - Injury to Operator o	f 1
		Implement of Husbandry	ATTEMPTS
	257.601D1	Moving Violation - Causing Death	MISD
			ATTEMPTS
	257.602A2	Police Officer - Flee - 4th Degree	2
		(Vehicle Code)	ATTEMPTS
	257.602A3-A	Police Officer - Flee - 3rd Degree	5
		(Vehicle Code)	ATTEMPTS
	257.602A4-A	Police Officer - Flee - 2nd Degree	10
		(Vehicle Code)	ATTEMPTS
	257.602A5	Police Officer - Flee - 1st Degree	15
	237.00ZA3	(Vehicle Code)	
-	257 / 47	· /	ATTEMPTS
	257.617	Fail to Stop at Accident - Serious	5
ŀ		Impairment/Death	ATTEMPTS
	257.6173	Fail to Stop at Accident - At Fault	15
_		Death Result	ATTEMPTS
	257.6254	Operating Vehicle Intoxicated,	15
		Causing Death	ATTEMPTS
	257.6254A	Operating Vehicle Intoxicated,	15
		Causing Death	ATTEMPTS
	257.6255-A	Operating Vehicle Intoxicated,	5
		Causing Serious Injury	ATTEMPTS
	257.6259C	Allow Intoxicated Person to	2
		Operate, Cause Serious Injury	ATTEMPTS
	257.626	Driving - Reckless	MISD
		g	ATTEMPTS
	257.6263	Driving - Reckless - Causing Serious	5
	207.0203	Impairment of Body Function	-
	257 6244		ATTEMPTS 15
	257.6264	Driving - Reckless - Causing Death	15
-	257 / 5242	Emparagna Valida Complete D	ATTEMPTS
	257.653A3	Emergency Vehicle - Careless Passing	
	057.00::	Injury Result	ATTEMPTS
	257.9044	Operate - License Susp./Rev./Denied,	
		Causing Death	ATTEMPTS
	257.9045	Operate - License Susp./Rev./Denied,	5
		Causing Serious Injury	ATTEMPTS
	287.3232	Dangerous Animal,	4
		Causing Serious Injury	ATTEMPTS
	287.3233	Dangerous Animal,	MISD
		Causing Injury	ATTEMPTS
	324.1608	Resist/Obstruct Conservation	2
		Officers	ATTEMPTS
	324.801765	Marine Safety, Operating Under	5
	521.001700	Influence, Serious Injury	
1	324.811348	ORV - OUIL Cause Serious Injury	ATTEMPTS 5
	324.011340	ONV - OUTE Cause Serious Hijury	
			ATTEMPTS

	DISPOSITIONS					
			Jail/			
Total	Prison 1	Jail		Probation ²	Other ³	
19,043	7,918	3,451	4,899	2,632	143	
	41%	18%	26%	14%	1%	
17,422	7,677	3,044	4,343	2,248	110	
1,621	241	407	556	384	33	
1		1				
8		1	4	1	2	
7			2	5		
374	55	100	159	57	3	
44		12	16	15	1	
689	216	133	204	135	1	
20	2	3	7	8		
79	56	12	8	3		
1		1				
1	1					
50	23	3	18	6		
4	2		2			
9	8			1		
43	36	1	6			
3	1		1	1		
4	3			1		
139	41	9	66	23		
2	1		1			
4			4			
5				2	3	
26	14		9	3		
2	1		1			
16 1	15		1 1			
1			1			
22	19	1	1	1		
30	13	3	13	1		
3	1		2			
4			2	2		
1		1				
5		3	1	1		
1				1		
1			1			

A2c 2013 Criminal Court Dispositions by Offense and Type of Disposition — Assaultive Offenses

Page 2 of 10

		G	RAND TOTAL
		_	%
			VIOLATIONS
			ATTEMPTS
	Compiled Laws	o Offense	Max. Penalty
1	Compiled Laws		
	324.82126C2		2
_		Causing Serious Impairment	ATTEMPTS
	333.5210	AIDS - Sexual Penetration w/	4
		Uninformed Partner	ATTEMPTS
	333.7401A	Contr. Sub Delivery to Commit	20
		Criminal Sexual Conduct	ATTEMPTS
	387.3234	Dangerous Animal,	MISD
		Allowing to Run At Large	ATTEMPTS
	462.2571	Trains - Endanger Travel	LIFE
			ATTEMPTS
	722.675	Distribute Obscene Matter to	2
	. 22.070	Children	
-	750.110A2		ATTEMPTS
	700.11UAZ	Home Invasion - 1st Degree	20
-			ATTEMPTS
	750.1227B	Witness - Bribe/Intimidate/	10
		Interfere	ATTEMPTS
	750.1227C	Witness - Intimidate/Threaten	15
		to Kill or Injure	ATTEMPTS
	750.1228	Witness - Retaliate Against	10
			ATTEMPTS
	750.13	Entice Female Under 16 for	10
		Immoral Purposes	ATTEMPTS
	750.136B2	Child Abuse - 1st Degree	15
		· ·	ATTEMPTS
	750.136B3	Child Abuse - 2nd Degree	4
			ATTEMPTS
	750.136B4	Child Abuse - 3rd Degree	2
	730.13004	offile Abase Sta Degree	
ŀ	750.136B5	Child Abuse 4th Dogras	ATTEMPTS 1
	750.13005	Child Abuse - 4th Degree	•
	750 40/545	Obild Above 2nd D	ATTEMPTS
	750.136D1D	Child Abuse - 3rd Degree, Committee	
		in the Presence of Another Child	ATTEMPTS
	750.142	Children - Furnish Obscenity to	MISD
		Minors	ATTEMPTS
	750.145	Children - Contribute to Delinquency	MISD
			ATTEMPTS
	750.145A-A	Children - Accost for Immoral	4
		Purposes	ATTEMPTS
	750.145BA	Children - Accost for Immoral	10
		Purposes - 2nd+ Offense	ATTEMPTS
	750.145C2	Child Sexually Abusive Activity	20
			ATTEMPTS
	750.145C3	Child Sexually Abusive Activity,	7
	750.14503		
	750 14504 4	Promote or Distribute Child Soxually Abusiya Material	ATTEMPTS 4
	750.145C4-A	Child Sexually Abusive Material,	4
	750 4 455	Possess	ATTEMPTS
	750.145D2B	Computer/Internet - Plan Crime	2
		w/ Other, Max 1 - <2 yrs	ATTEMPTS

DISPOSITIONS						
			Jail/			
Total	Prison ¹	Jail	Probation 2	Probation 2	Other ³	
19,043	7,918	3,451	4,899	2,632	143	
	41%	18%	26%	14%	1%	
17,422	7,677	3,044	4,343	2,248	110	
1,621	241	407	556	384	33	
1		1				
7	3	1	3			
1			1			
1			1			
1				1		
1				1		
'				'		
31	11	3	10	7		
2	''	J	2			
645	454	29	93	66	3	
100	33	13	28	26	J	
15	8	1	6	20		
4	1	1	2			
2	2	Į.				
1			1			
7	2		2	3		
2	2			3		
1	1					
'	'					
43	41		2			
1	1		_			
69	27	10	28	4		
7	1	3	2	1		
126	20	21	60	25		
2		1	1			
43		11	13	19		
1			1			
1		1				
34	1	18	6	8	1	
117	46	10	50	10	1	
15	2	1	10	2		
1	1					
54	54					
4	3		1			
27	10		15	2		
217	88	14	106	9		
4	1	14	3	9		
4	1	3	3			
**	'	J				
	type of crit					

A2c

2013 Criminal Court Dispositions by Offense and Type of Disposition — Assaultive Offenses

Page 3 of 10

		GRAND TOTAL
		%
		VIOLATIONS
		ATTEMPTS
Compiled Laws	Offense	Max. Penalty
750.145D2C	Computer/Internet - Plan Crime	4
730.143020	w/ Other, Max 2 - <4 yrs	•
750.145D2D	Computer/Internet - Plan Crime	ATTEMPTS 10
750.145020	w/ Other, Max 4 - <10 yrs	
750 145005		ATTEMPTS
750.145D2F	Computer/Internet - Plan Crime	20
	w/ Other, Max 15+ yrs	ATTEMPTS
750.145N1	Vulnerable Adult Abuse -	15
	1st Degree	ATTEMPTS
750.145N2	Vulnerable Adult Abuse -	4
	2nd Degree	ATTEMPTS
750.145N3	Vulnerable Adult Abuse -	2
	3rd Degree	ATTEMPTS
750.145N4	Vulnerable Adult Abuse -	1
	4th Degree	ATTEMPTS
750.157B2	Homicide - Solicitation of	LIFE
	Murder	ATTEMPTS
750.157C	Minors - Induce to Commit Felony	VAR
	,	ATTEMPTS
750.158	Sodomy	15
	,	ATTEMPTS
750.1671F	Disorderly Person - Obscene Conduc	
	,	ATTEMPTS
750.197C-A	Assault of Prison Employee	4
	,	ATTEMPTS
750.197C-B	Escape - From Jail Through	4
	Violence	ATTEMPTS
750.200J1A-A	Harmful Devices - Imitation -	5
700.2000	Unlawful Possession or Use	ATTEMPTS
750.200J1B	Harmful Devices - Imitation/	5
730.20031B	Irritants, Prop. Damage	_
750.204A	Explosives - Send w/ Intent to	ATTEMPTS 5
730.204A		· ·
7EO 2072B	Frighten Fynlosiyos Place Near Preparty	ATTEMPTS
750.2072B	Explosives - Place Near Property	20
750 200 B	Cause Property Damage	ATTEMPTS
750.209-B	Explosives - Place w/ Intent to Alarn	
750 00-:-		ATTEMPTS
750.2091B	Explosives - Place w/ Intent to	20
	Injure, Cause Prop. Damage	ATTEMPTS
750.211A2A	Explosives - Mfg/Possess Explosive/	15
	Other w/ Malicious Intent	ATTEMPTS
750.211A2A-A	Explosives - Mfg/Possess Molotov	4
	Cocktail	ATTEMPTS
750.211A2B	Explosives - Mfg/Possess Molotov	20
	Cocktail/Other w/ Prop. Damage	ATTEMPTS
750.211A2C	Explosives - Mfg/Possess Molotov	25
	Cocktail/Other w/ Physical Injury	ATTEMPTS
750.213	Extortion	20
		ATTEMPTS

DISPOSITIONS					
			Jail/		
Total	Prison ¹	Jail		Probation 2	Other ³
19,043	7,918	3,451	4,899	2,632	143
	41%	18%	26%	14%	1%
17,422	7,677	3,044	4,343	2,248	110
1,621	241	407	556	384	33
2			1	1	
6	4		1	1	
4	4				
1				1	
8	1		4	3	
2			1	1	
1			1		
2	2				
2	1		1		
2	1			1	
2	2				
8		4	1	3	
112	85	8	10	7	2
22	18	1	1	2	
1	1				
2		1	1		
1				1	
1	1				
1	1				
1				1	
3	3				
4		1	1	2	
1	1	·	'	[
11	1	1		9	
3			3		
2	2		ا ا		
1	[1			
1	1	'			
12	8	1	2	1	
7	3	'	3	1	

A2c 2013 Criminal Court Dispositions by Offense and Type of Disposition — Assaultive Offenses

Page 4 of 10

		G	RAND TOTAL
			%
			VIOLATIONS
			ATTEMPTS
	Compiled Laws	Offense	Max. Penalty
-	Compiled Laws		
	750.224A6	Weapons - Taser, Improper Use Agains	st 2
		Another Person	ATTEMPTS
	750.224D2	Weapons - Dangerous Weapon,	2
		Self-Defense Spray	ATTEMPTS
	750.234	Weapons - Firearms, Discharge/Aim	1
		w/o Malice and Injury	ATTEMPTS
	750.234A	Weapons - Firearms, Discharge	4
		from Vehicle	ATTEMPTS
	750.234B	Weapons - Firearms, Discharge	4
	. 30.2070	in/at Bldg.	
	750.234C	Weapons - Firearms, Discharge at	ATTEMPTS 4
	750.2340	-	•
	750 005	Emergency/Police Vehicle	ATTEMPTS
	750.235	Weapons - Firearms, Discharge/Aim	1
		w/o Malice but w/ Injury	ATTEMPTS
	750.237	Weapons - Firearms - Under the	5
		Influence Causing Serious Impairment	ATTEMPTS
	750.2374	Weapons - Firearms, Discharge	15
		OUIL Cause Death	ATTEMPTS
	750.316	Homicide	LIFE
			ATTEMPTS
	750.316-A	Homicide - Murder 1st Degree,	LIFE
	, 00.0.0.	Premeditated	ATTEMPTS
	750.316-B	Homicide - Felony Murder	LIFE
	750.510-6	Florricide - Feloriy Marder	
-	750 247 0	Hamaiaida Orana Marradan	ATTEMPTS
	750.316-C	Homicide - Open Murder,	LIFE
-		Statutory Short Form	ATTEMPTS
	750.317	Homicide - Murder 2nd Degree	LIFE
			ATTEMPTS
	750.317A	Deliver Controlled Substance	LIFE
		Cause Death	ATTEMPTS
	750.321	Homicide - Manslaughter	15
			ATTEMPTS
	750.321-A	Homicide - Manslaughter,	15
		Statutory Short Form	ATTEMPTS
	750.321-C	Homicide - Manslaughter,	15
	. 55.521 0	Involuntary	ATTEMPTS
	7EO 221 F	•	
	750.321-E	Homicide - Manslaughter w/	15
	750.004	Motor Vehicle	ATTEMPTS
	750.324	Homicide - Negligent Homicide	2
			ATTEMPTS
	750.329	Homicide - Manslaughter, Death	15
		w/ Weapon, Aim w/o Malice	ATTEMPTS
	750.335A	Indecent Exposure (Sexually	1
		Delinquent Person)	ATTEMPTS
	750.335A2B	Aggravated Indecent Exposure	2
	-		ATTEMPTS
	750.335A2C	Indecent Exposure by Sexually	LIFE
	. 50.000/120	Delinquent Person	ATTEMPTS
		Demiquent i craoni	ALIENIPIS

	DISPOSITIONS				
			Jail/		
Total	Prison 1	Jail		Probation 2	Other ³
19,043	7,918	3,451	4,899	2,632	143
	41%	18%	26%	14%	1%
17,422	7,677	3,044	4,343	2,248	110
1,621	241	407	556	384	33
2		1	1		
2				2	
5		2	2	1	
2		1	1		
2		1	1		
15	4	4	5	1	1
1			1		
75	33	4	21	16	1
7		3	3	1	
1	1				
2				2	
38		21	9	6	2
1	1				
11	11				
60	60				
42	41	1			
10	10				
213	212				1
5	5				
10	9				1
1				1	
34	27		5	2	
1			1		
24	19	1	3	1	
1	1				
5	2		1	2	
1		1			
3	1	2			
	'	_			
4	4				
28		13	10	4	1
			'	'	
76	8	19	29	19	1
, 5		'/	['	
20	16		3	1	
				'	

A2c 2013 Criminal Court Dispositions by Offense and Type of Disposition — Assaultive Offenses

Page 5 of 10

		(GRAND TOTAL
			%
			VIOLATIONS
			ATTEMPTS
	Compiled Laws	Offense	Max. Penalty
ľ	750.338	Gross Indecency Between	5
	750.556	· ·	
-	750 0004	Males, Commit/Procure	ATTEMPTS
	750.338A	Gross Indecency Between	5
-		Females, Commit/Procure	ATTEMPTS
	750.338B	Gross Indecency Between	5
		Male & Female, Commit/Procure	ATTEMPTS
	750.349	Kidnapping	LIFE
			ATTEMPTS
	750.349B	Unlawful Imprisonment	15
			ATTEMPTS
	750.350	Kidnapping - Child Enticement	LIFE
	, 55.555	Thanapping of the Entreement	ATTEMPTS
-	750.350A1	Kidnapping - Custodial Interference	
	750.350A1	Ridilapping - Custodiai Interrerence	
ŀ	750.050		ATTEMPTS
	750.352	Molest/Disturb Workers	MISD
			ATTEMPTS
	750.377B	Malicious Destruction Fire/	4
		Police Property	ATTEMPTS
	750.3942B	Throwing Objects on Track,	MISD
		Causing Prop. Damage	ATTEMPTS
	750.3942C	Throw Objects at Trains/Cars,	4
		Causing Injury	ATTEMPTS
	750.397A	Food - Place Harmful Objects In	10
	, 55.5777	. sea	ATTEMPTS
	750.411H	Stalking	1
	750.41111	Starking	
-	7FO 411110D	Ctalking a Minar	ATTEMPTS
	750.411H2B	Stalking a Minor	5
ŀ			ATTEMPTS
	750.4111	Stalking - Aggravated	5
			ATTEMPTS
	750.411I2B	Stalking a Minor - Aggravated	10
			ATTEMPTS
	750.411S2A	Unlawful Posting Message	2
		-	ATTEMPTS
Ī	750.411S2B	Unlawful Posting Message w/	5
	-	Aggravating Circumstances	ATTEMPTS
	750.4362A	Poisoning - Food/Drink/Medicine/	15
	, 50.450ZA	Water	
	750 42/20		ATTEMPTS
	750.4362C	Poisoning - Food/Drink/Medicine/Wat	
١	750 45-	Causing Physical Injury	ATTEMPTS
	750.455	Prostitution - Pandering	20
			ATTEMPTS
	750.462B1	Human Trafficking - Financially	10
		Benefitting Causing	ATTEMPTS
	750.462G	Human Trafficking - Recruit Minor,	20
		Sexually Abusive Activity	ATTEMPTS
	750.462J1A	Human Trafficking - Forced Labor	10
		2g . 3.000 20201	ATTEMPTS
			ALLIVIFIS

Total			DISPOS	ITIONS		
19,043 7,918 3,451 4,899 2,632 143 19% 17,422 7,677 3,044 4,343 2,248 110 1,621 241 407 556 384 33 3 2 1 1 1 1 1 1 1 1 22 5 12 5 2 2 1 1 1 3 32 32 1 1 1 32 32 1 1 1 91 81 1 5 3 1 18 8 1 8 1 1 18 8 1 8 1 1 18 50 44 59 27 1 1 1 1 1 1 1 1 1 1 1 1 1 1 1 1 1 1 1 1 1 1 1 1				Jail/		
17,422 7,677 3,044 4,343 2,248 110 1,621 241 407 556 384 33 3 2 1 1 1 1 1 1 1 1 1 1 1 1 1 1 22 5 12 5 2 1 1 1 91 81 1 5 3 1 18 8 1 8 1 4 4 2 2 2 7 7 2 1 1 1 1 181 50 44 59 27 1 1 1 1 1 1 1 1 1 1 1 1 1 1 1 1 1 1 1 1 1 1 1 1 1 1 1 1 1 1 1 1 1 1 1 1 1 1 1 1 1 1 1 1 1 1 1<						Other ³
17,422 7,677 3,044 4,343 2,248 110 1,621 241 407 556 384 33 3 1 1 1 1 1 1 1 1 1 1 1 1 1 1 1 1 1 1 1 2 1 1 1 1 32 32 2 1 1 1 91 81 1 5 3 1 18 8 1 8 1 1 18 8 1 8 1 1 181 50 44 59 27 1 1 1 1 1 1 1 1 1 1 1 1 1 1 1 1 1 1 1 1 1 1 1 1 1 1 1 1 1 1 1 1 1 1 1 1 1 1 1 1 1 1 1 1 1 1	19,043					
1,621 241 407 556 384 33 3 2 1 1 1 1 1 1 22 5 12 5 2 1 1 1 91 81 1 5 3 1 18 8 1 8 1 4 4 2 2 2 6 7 7 2 1 1 1 1 181 50 44 59 27 1 48 7 13 18 10 1 1 1 1 1 1 1 1 1 1 1 1 180 66 24 72 18 19 4 3 11 1 1 1 1 1 1 1 1 1 1 1 1 1 1 1 1 1 1 1 1 1 1 1 1 1 1 1 1 1 1 1 1 1 <t< td=""><td></td><td></td><td></td><td></td><td></td><td></td></t<>						
3 1 1 1 1 1 1 1 22 5 12 5 2 1 1 1 32 32 1 1 91 81 1 5 3 1 18 8 1 8 1 1 4 4 4 2 2 2 2 7 7 2 1 </td <td></td> <td></td> <td></td> <td></td> <td></td> <td></td>						
1 1 1 1 22 5 2 1 32 32 2 1 91 81 1 18 8 1 4 4 2 2 22 2 22 2 2 1 1	1,621	241	407	556	384	33
1 1 1 1 22 5 2 1 32 32 2 1 91 81 1 18 8 1 4 4 2 2 22 2 22 2 2 1 1						
1 1 22 5 2 1 32 32 2 1 91 81 18 8 4 4 2 2 2 1 1 1 <t< td=""><td></td><td></td><td>2</td><td>1</td><td></td><td></td></t<>			2	1		
22 5 12 5 2 1 1 1 32 32 1 1 91 81 1 5 3 1 18 8 1 8 1 4 4 4 2 2 2 22 2 6 7 7 7 2 1 1 1 1 181 50 44 59 27 1 48 7 13 18 10 1 1 1 1 1 1 1 1 1 1 1 1 1 1 1 1 1 1 1 1 1 1 1 1 1 1 1 1 1 1 1 1 1 1 1 1 1 1 1 1 1 1 1 1 1 1 1 1 1 1 1 1 1 1 1 1 1 1 1 1	1				1	
22 5 12 5 2 1 1 1 32 32 1 1 91 81 1 5 3 1 18 8 1 8 1 4 4 4 2 2 2 22 2 6 7 7 7 2 1 1 1 1 181 50 44 59 27 1 48 7 13 18 10 1 1 1 1 1 1 1 1 1 1 1 1 1 1 1 1 1 1 1 1 1 1 1 1 1 1 1 1 1 1 1 1 1 1 1 1 1 1 1 1 1 1 1 1 1 1 1 1 1 1 1 1 1 1 1 1 1 1 1 1	4					
2 1 1 1 32 32 1 1 91 81 1 5 3 1 18 8 1 8 1 4 4 2 2 2 2 22 2 6 7 7 7 2 1 1 1 1 1 181 50 44 59 27 1 1 48 7 13 18 10 1						
32 32 2 1 91 81 1 18 8 4 4 2 2 22 2 2 1 1 1 <td></td> <td>5</td> <td></td> <td></td> <td></td> <td></td>		5				
2 1 1 91 81 1 5 3 1 18 8 1 8 1 4 4 4 2 2 22 2 6 7 7 2 1 1 1 181 50 44 59 27 1 48 7 13 18 10 1 1 1 1 1 1 1 1 1 1 56 24 14 18 3 4 1 3 1 3 180 66 24 72 18 1 19 4 3 11 1 1 1 1 1 1 1 1 1 1 1 1 1 1 1 1 1 1 1 1 1 1 1 1 1 1 1 1 1 1 1 1 1 1 1 1 1 1 1 1 1 1 1		22		· ·	ı	
91 81 1 5 3 1 18 8 1 8 1 1 4 4 4 2 2 2 2 2 2 2 7 7 1				1		
18 8 1 8 1 4 4 4 2 2 22 2 6 7 7 2 1 1 1 181 50 44 59 27 1 48 7 13 18 10 1 1 1 1 1 1 1 1 1 1 1 56 24 14 18 3 1 180 66 24 72 18 1 1 19 4 3 11 1 1 1 1 <			1		3	1
4 4 2 2 2 1 181 50 48 7 13 18 10 1 1 1						'
2 2 2 6 7 7 2 1 1 1 181 50 44 59 27 1 48 7 13 18 10 1 1 1 1 1 1 1 1 1 1 1 1 56 24 14 18 3 3 1 180 66 24 72 18 1					'	
22 2 6 7 7 2 1 1 1 181 50 44 59 27 1 48 7 13 18 10 1 1						
2 1 1 181 50 44 59 27 1 48 7 13 18 10 1 1 1 1 1 1 1 1 56 24 14 18 4 1 3 1 180 66 24 72 18 19 4 3 11 1 1 1 1 1 9 8 1 1 1 1 1 1 1 3 1 2 1 1 1 1 1 1 1 1 1 1 1 1 1 1 1 1 1 1 1 1 1 1 1 1			6	7	7	
181 50 44 59 27 1 1 1 1 1 1 1 1 1 1 1 1 1 56 24 14 18 4 1 3 1 180 66 24 72 18 19 4 3 11 1 1 1 1 1 9 8 1 1 1 1 1 1 1 3 1 2 1 1 1 1 1 1 1 1 1 1 1 1 1 1 1 1 1 1 1 1 1		_				
181 50 44 59 27 1 1 1 1 1 1 1 1 1 1 1 1 1 56 24 14 18 4 1 3 1 180 66 24 72 18 19 4 3 11 1 1 1 1 1 9 8 1 1 1 1 1 1 1 3 1 2 1 1 1 1 1 1 1 1 1 1 1 1 1 1 1 1 1 1 1 1 1	2		1		1	
48 7 13 18 10 1 1 1 1 1 1 1 1 56 24 14 18 4 1 3 1 180 66 24 72 18 19 4 3 11 1 1 1 1 1 9 1 8 1 1 1 1 1 1 1 1 1 1 1 1 1 1 1 1 1 1 1 1 1 1 1 1 1 1 1 1 1						
48 7 13 18 10 1 1 1 1 1 1 1 1 56 24 14 18 4 1 3 1 180 66 24 72 18 19 4 3 11 1 1 1 1 1 9 1 8 1 1 1 1 1 1 1 1 1 1 1 1 1 1 1 1 1 1 1 1 1 1 1 1 1 1 1 1 1	181	50	44	59	27	1
1 1 1 1 1 1 56 24 14 18 4 1 3 8 4 3 1 180 66 24 72 18 19 4 3 11 1 9 1 8 1 1 1 1 1 1 1 1 1 1 1 1 1 3 1 2 1 1 1 1 1 1 1 1 1 1 1 1 1		7	13			
1 1 56 24 14 18 4 1 3 8 4 3 1 180 66 24 72 18 19 4 3 11 1 1 1 1 1 1 1 1 1 1 1 1 1 3 1 2 1 1 1 1 1 1 1 1 1 1 1 1	1		1			
1 1 56 24 14 18 4 1 3 8 4 3 1 180 66 24 72 18 19 4 3 11 1 1 1 1 1 1 1 1 1 1 1 1 1 3 1 2 1 1 1 1 1 1 1 1 1 1 1 1						
56 24 14 18 4 1 3 8 4 3 1 180 66 24 72 18 19 4 3 11 1 1 1 1 1 1 1 1 1 1 1 1 1 1 1 1 1 1 1 1 1 1 1 1 1 1 1 1 1 1 1 1 1 1 1 1 1	1			1		
56 24 14 18 4 1 3 8 4 3 1 180 66 24 72 18 19 4 3 11 1 1 1 1 1 1 1 1 1 1 1 1 1 1 1 1 1 1 1 1 1 1 1 1 1 1 1 1 1 1 1 1 1 1 1 1 1						
4 1 3 8 4 3 1 180 66 24 72 18 19 4 3 11 1 1 1 1 1 1 1 1 1 1 1 1 1 1 1 1 1 1 1 1 1 1 1 1 1 1 1 1 1 1 1 1 1	1	1				
4 1 3 8 4 3 1 180 66 24 72 18 19 4 3 11 1 1 1 1 1 1 1 1 1 1 1 1 1 1 1 1 1 1 1 1 1 1 1 1 1 1 1 1 1 1 1 1 1						
8 4 3 1 180 66 24 72 18 19 4 3 11 1 1 1 1 1 9 1 8 1 1 1 1 1 1 1 3 1 2 1 1 1 1 1 1 1 1 1	56		24	14	18	
180 66 24 72 18 19 4 3 11 1 1 1 1 1 9 8 1 1 1 1 1 1 1 3 1 2 1 1 1 1 1 1 1 1 1 1 1 1	4		1		3	
19 4 3 11 1 1 1 1 1 1 1 1 1 1 1 1 1 3 1 2 1 1 1 1 1 1 1 1 1 1 1 1	8	4		3	1	
19 4 3 11 1 1 1 1 1 1 1 1 1 1 1 1 1 3 1 2 1 1 1 1 1 1 1 1 1 1 1 1						
1 1 9 8 1 1 1 1 1 1 1 1 3 1 1 1 1 1 1 1 1 1						
9		4	3	11		
1 1 1 1 1 1 3 1 1 1 1 1 1 1 1 1	1				1	
1 1 1 1 1 1 3 1 1 1 1 1 1 1 1 1	0					
1 1 1 1 1 1 3 1 1 1 1 1 1 1			4	8	1	
1 1 1 1 1 3 1 1 1 1 1 1 1 1 1 1 1 1 1 1		1	ı			
1 1 2 1 1 1 1 1 1 1 1 1 1 1 1 1 1 1 1 1	'	'				
1 1 2 1 1 1 1 1 1 1 1 1 1 1 1 1 1 1 1 1						
1 1 2 1 1 1 1 1 1 1 1 1 1 1 1 1 1 1 1 1	1			1		
3 1 2 1 1 1 1 1 1 1 1 1 1 1 1 1 1 1 1 1				<u>'</u>		
3 1 2 1 1 1 1 1 1 1 1 1 1 1 1 1 1 1 1 1	1			1		
1 1		1				
1 1						
1 1	1			1		
	1	1				
1 1						
	1	1				

A₂c

2013 Criminal Court Dispositions by Offense and Type of Disposition — Assaultive Offenses

Page 6 of 10

		GRAND TOTAL
		%
		VIOLATIONS ATTEMPTS
Camanilad Lave	Officials	
Compiled Laws	Offense	Max. Penalty
750.479	Public Officer - Assault/Obstruct	20
		ATTEMPTS
750.4792	Public Officer - Assault/Obstruct	2
		ATTEMPTS
750.4793	Public Officer - Assault/Obstruct	4
	Cause Injury	ATTEMPTS
750.479A2	Police Officer - Flee (Penal Code)	2
700.1777.2	4th Degree	
750.479A3	Police Officer - Flee (Penal Code)	ATTEMPTS 5
750.479A3		
750 470111	3rd Degree	ATTEMPTS
750.479A4-A	Police Officer - Flee (Penal Code)	10
	2nd Degree	ATTEMPTS
750.479B	Peace Officer - Disarm	10
		ATTEMPTS
750.479B1	Peace Officer - Disarm Non-Firearm	n 4
		ATTEMPTS
750.479B2	Peace Officer - Disarm Firearm	10
700.17752	Todos omoci Bisarmi modimi	ATTEMPTS
750.483A2B	Interfere w/ Crime Report Threat	10
750.463AZD		
	to Kill/Injure	ATTEMPTS
750.483A4B	Interfere w/ Police Investigation	10
	Threat to Kill/Injure	ATTEMPTS
750.520B	CSC - 1st Degree - Multiple	LIFE
	Variables	ATTEMPTS
750.520B1A	CSC - 1st Degree - Person	LIFE
	Under 13	ATTEMPTS
750.520B1B	CSC - 1st Degree - Relationship	LIFE
		ATTEMPTS
750.520B1C	CSC - 1st Degree - During Felony	LIFE
750.520010	CSC - 1st Degree - During reiony	
750 500040	000 115	ATTEMPTS
750.520B1D	CSC - 1st Degree - Accomplices	LIFE
		ATTEMPTS
750.520B1E	CSC - 1st Degree - Weapon Used	LIFE
		ATTEMPTS
750.520B1F	CSC - 1st Degree - Personal Injury	LIFE
	-	ATTEMPTS
750.520B1G	CSC - 1st Degree - Injury to	LIFE
	Incapacitated Victim	ATTEMPTS
750.520B2B	CSC - 1st Degree - Person <13,	LIFE
750.520020	•	
750 500000	Defendant 17+ yrs.	ATTEMPTS
750.520B2C	CSC - 1st Degree - Person <13,	LIFE
	Defendant 17+ yrs - 2nd Offense	ATTEMPTS
750.520C	CSC - 2nd Degree - Multiple	15
	Variables	ATTEMPTS
750.520C1A	CSC - 2nd Degree - Person	15
	Under 13	ATTEMPTS
750.520C1B	CSC - 2nd Degree - Relationship	15
. 55.525515	2 20g. 00 (Kolation 3) iip	
		ATTEMPTS

	DISPOSITIONS					
				Jail/		
	Total	Prison ¹	Jail	Probation ²	Probation ²	Other ³
	19,043	7,918	3,451	4,899	2,632	143
		41%	18%	26%	14%	1%
	17,422	7,677	3,044	4,343	2,248	110
	1,621	241	407	556	384	33
	5		2	2	1	
	3		1		2	
	20	6	4	6	4	
-	4	_		4	_	
	3	1			2	
-			- 10		0.5	
	83	5	18	34	25	1
-	15		4	5	6	
	196	57	37	63	39	
	20 9	1	7	8	4	
	9	7		2		
	3		3			
	ა		3			
ŀ	3	2		1		
	3		2	1		
-	2	1		'	1	
	9	2	1	2	4	
-	6	3	1	2	4	
	1	3	,	1		
-	'			'		
	1			1		
	102	102				
	5	4		1		
	109	108				1
	4			4		
	137	137				
	5	3	1	1		
	36	36				
	1	1				
	3	3				
	9	9				
	37	37				
	1	1				
	85	85				
	4	2		2		
	1	1				
	69	46	4	15	4	
	6	1 1 7 7 7 7 7 7 7 7 7 7 7 7 7 7 7 7 7 7	2	2	1	
	187	150	6	25	5	1
	16	4	1	9	2	
	94	75	2	16	1	
	8	5	1	2		

A₂c

2013 Criminal Court Dispositions by Offense and Type of Disposition — Assaultive Offenses

Page 7 of 10

GRAND TOTAL % VIOLATIONS ATTEMPTS Max. Penalty
Max. Penalty
With tempton
Max. Penalty
Max. Penalty
VIOLATIONS ATTEMPTS
ATTEMPTS Compiled Laws Offense Max. Penalty 750.520C1C CSC - 2nd Degree - During Felony 15 750.520C1D CSC - 2nd Degree - Accomplices 15 ATTEMPTS 750.520C1E CSC - 2nd Degree - Weapon Used 15 ATTEMPTS 750.520C1F CSC - 2nd Degree - Personal Injury 15 ATTEMPTS 750.520C1G CSC - 2nd Degree - Injury to 15 Incapacitated Victim ATTEMPTS 750.520C1H CSC - 2nd Degree - Mentally 15 Disabled Relationship ATTEMPTS 750.520C2B CSC - 2nd Degree - Person <13, Defendant 17+ yrs.
Compiled Laws Offense Max. Penalty 750.520C1C CSC - 2nd Degree - During Felony 15 750.520C1D CSC - 2nd Degree - Accomplices 15 750.520C1E CSC - 2nd Degree - Weapon Used 15 750.520C1F CSC - 2nd Degree - Personal Injury 15 750.520C1F CSC - 2nd Degree - Personal Injury 15 750.520C1G CSC - 2nd Degree - Injury to 15 100.520C1H CSC - 2nd Degree - Injury to 15 100.520C1H CSC - 2nd Degree - Mentally 15 100.520C2B CSC - 2nd Degree - Person < 13,
750.520C1C CSC - 2nd Degree - During Felony 15 750.520C1D CSC - 2nd Degree - Accomplices 15 750.520C1E CSC - 2nd Degree - Weapon Used 15 750.520C1E CSC - 2nd Degree - Personal Injury 15 750.520C1F CSC - 2nd Degree - Personal Injury 15 750.520C1G CSC - 2nd Degree - Injury to 15 Incapacitated Victim ATTEMPTS 750.520C1H CSC - 2nd Degree - Mentally 15 Disabled Relationship ATTEMPTS 750.520C2B CSC - 2nd Degree - Person <13,
ATTEMPTS T50.520C1D CSC - 2nd Degree - Accomplices 15
750.520C1D CSC - 2nd Degree - Accomplices 15 750.520C1E CSC - 2nd Degree - Weapon Used 15 750.520C1F CSC - 2nd Degree - Personal Injury 15 750.520C1F CSC - 2nd Degree - Injury to 15 750.520C1G CSC - 2nd Degree - Injury to 15 Incapacitated Victim ATTEMPTS 750.520C1H CSC - 2nd Degree - Mentally 15 Disabled Relationship ATTEMPTS 750.520C2B CSC - 2nd Degree - Person <13,
750.520C1D CSC - 2nd Degree - Accomplices 15 750.520C1E CSC - 2nd Degree - Weapon Used 15 750.520C1F CSC - 2nd Degree - Personal Injury 15 750.520C1F CSC - 2nd Degree - Injury to 15 750.520C1G CSC - 2nd Degree - Injury to 15 Incapacitated Victim ATTEMPTS 750.520C1H CSC - 2nd Degree - Mentally 15 Disabled Relationship ATTEMPTS 750.520C2B CSC - 2nd Degree - Person <13,
ATTEMPTS
750.520C1E CSC - 2nd Degree - Weapon Used 15 750.520C1F CSC - 2nd Degree - Personal Injury 15 750.520C1G CSC - 2nd Degree - Injury to 15 750.520C1H CSC - 2nd Degree - Injury to 15 10capacitated Victim ATTEMPTS 750.520C1H CSC - 2nd Degree - Mentally 15 15 Disabled Relationship ATTEMPTS 750.520C2B CSC - 2nd Degree - Person <13,
ATTEMPTS 750.520C1F CSC - 2nd Degree - Personal Injury 15 750.520C1G CSC - 2nd Degree - Injury to 15 15 750.520C1H CSC - 2nd Degree - Mentally 15 15 750.520C1H CSC - 2nd Degree - Mentally 15 ATTEMPTS 750.520C2B CSC - 2nd Degree - Person < 13, 15
750.520C1F CSC - 2nd Degree - Personal Injury 15 750.520C1G CSC - 2nd Degree - Injury to 15 15 Incapacitated Victim ATTEMPTS 750.520C1H CSC - 2nd Degree - Mentally 15 15 Disabled Relationship ATTEMPTS 750.520C2B CSC - 2nd Degree - Person <13,
ATTEMPTS 750.520C1G CSC - 2nd Degree - Injury to Incapacitated Victim 15 750.520C1H CSC - 2nd Degree - Mentally Insabled Relationship 15 750.520C2B CSC - 2nd Degree - Person < 13, Insabled Relationship
750.520C1G CSC - 2nd Degree - Injury to Incapacitated Victim 15 750.520C1H CSC - 2nd Degree - Mentally Disabled Relationship 15 750.520C2B CSC - 2nd Degree - Person < 13, Defendant 17+ yrs.
Incapacitated Victim
750.520C1H CSC - 2nd Degree - Mentally Disabled Relationship 15 ATTEMPTS 750.520C2B CSC - 2nd Degree - Person <13, Defendant 17+ yrs.
Disabled Relationship
Disabled Relationship
750.520C2B CSC - 2nd Degree - Person <13, Defendant 17+ yrs. 15 750.520D CSC - 3rd Degree - Multiple Strick 15 750.520D1A CSC - 3rd Degree - Person 13-15 15 750.520D1A CSC - 3rd Degree - Person 13-15 15 750.520D1B CSC - 3rd Degree - Force/ Coercion 15 750.520D1C CSC - 3rd Degree - Incapacitated Victim 15
Defendant 17+ yrs.
750.520D CSC - 3rd Degree - Multiple 15 Variables ATTEMPTS 750.520D1A CSC - 3rd Degree - Person 13-15 15 ATTEMPTS 750.520D1B CSC - 3rd Degree - Force/ 15 Coercion ATTEMPTS 750.520D1C CSC - 3rd Degree - Incapacitated 15 Victim ATTEMPTS
Variables ATTEMPTS 750.520D1A CSC - 3rd Degree - Person 13-15 15 ATTEMPTS ATTEMPTS 750.520D1B CSC - 3rd Degree - Force/ Coercion ATTEMPTS 750.520D1C CSC - 3rd Degree - Incapacitated Victim 15
750.520D1A CSC - 3rd Degree - Person 13-15 15 ATTEMPTS 5 ATTEMPTS 750.520D1B CSC - 3rd Degree - Force/ Coercion 15 750.520D1C CSC - 3rd Degree - Incapacitated Victim 15
ATTEMPTS 750.520D1B CSC - 3rd Degree - Force/ Coercion 15 750.520D1C CSC - 3rd Degree - Incapacitated Victim 15
750.520D1B CSC - 3rd Degree - Force/ 15 Coercion ATTEMPTS 750.520D1C CSC - 3rd Degree - Incapacitated 15 Victim ATTEMPTS
Coercion ATTEMPTS 750.520D1C CSC - 3rd Degree - Incapacitated 15 Victim ATTEMPTS
750.520D1C CSC - 3rd Degree - Incapacitated 15 Victim ATTEMPTS
Victim ATTEMPTS
Victim ATTEMPTS
ATTEMPTS
750.520D1E CSC - 3rd Degree - Student 15
· ·
ATTEMPTS
750.520D1F CSC - 3rd Degree - Special Ed Student 15
ATTEMPTS
750.520E CSC - 4th Degree - Multiple 2
Variables ATTEMPTS
750.520E1A CSC - 4th Degree - Force/ 2
Coercion ATTEMPTS
750.520E1A-A CSC - 4th Degree - Victim 13-16 2
ATTEMPTS
750.520E1B CSC - 4th Degree - Incapacitated 2
750.520E1E-A CSC - 4th Degree - Mental Health 2
Professional ATTEMPTS
750.520E1F-A CSC - 4th Degree - Student 2
ATTEMPTS
750.520E1G CSC - 4th Degree - Incest 2
ATTEMPTS
750.520E1G-A CSC - 4th Degree - Special Ed Student 2
ATTEMPTS
750.520G1 CSC - Assault w/ Intent to Commit 10
interior to committee to
Sexual Penetration ATTEMPTS
Sexual Penetration ATTEMPTS 750 520G2 CSC 2nd Pegroo Assault 5
Sexual Penetration ATTEMPTS 750.520G2 CSC - 2nd Degree Assault 5 ATTEMPTS

	DISPOSITIONS					
				Jail/		
Tota	ıl	Prison ¹	Jail	Probation ²	Probation ²	Other ³
19,04	43	7,918	3,451	4,899	2,632	143
		41%	18%	26%	14%	1%
17,42		7,677	3,044	4,343	2,248	110
1,62	21	241	407	556	384	33
	7	7				
	1				1	
	3	1		2		
	1	1				
_		10				
	28	18	1	6	3	
	4	1	1	2		
	3			3		
	F	2		2		
	5	3		2		
2	02	171		20	11	
	02 14	7	1		''	
	63	60	I	6	2	
	9	00	1	6	2	
2	90	201	5	41	42	1
	80	18	12	42	8	'
	67	62	1	42	1	3
	6	5	'	1	'	3
	17	17		'		
	3	1		2		
	34	34				
	3	1		2		
	19	18		_	1	
	3	3				
	62	16	9	22	15	
	6		1	3	2	
1	72	41	38	65	28	
	18		6	8	2	2
1	37	32	26	64	14	1
	12		8	2	1	1
	27	4	5	12	6	
	1			1		
	4			3	1	
	6	4		2		
Ī						
	23	6	2	10	5	
	1	1				
1	66	103	10	52	1	
Ī	5	1		1	3	
	64	19	6	34	5	
	1				1	

A2c 2013 Criminal Court Dispositions by Offense and Type of Disposition — Assaultive Offenses

Page 8 of 10

		GRAND TOTAL
		%
		VIOLATIONS
		ATTEMPTS
Compiled Laws	s Offense	Max. Penalty
750.520N	CSC - Tamper w/ Electronic	2
	Monitoring Device	ATTEMPTS
750.529	Robbery - Armed	LIFE
		ATTEMPTS
750.529A	Carjacking	LIFE
		ATTEMPTS
750.530	Robbery - Unarmed	15
	,	ATTEMPTS
750.531	Bank Robbery/Safe Breaking	LIFE
, 55.55.	Zariik Nezzer yr eare Zreaking	
750.531-A	Rank Robbery	ATTEMPTS LIFE
730.331-A	Bank Robbery	
750 524 8	Coto Ducalina	ATTEMPTS
750.531-B	Safe Breaking	LIFE
		ATTEMPTS
750.532	Seduction	5
		ATTEMPTS
750.539J2A1	Surveil Unclothed Person	2
		ATTEMPTS
750.539J2A2	Surveil Unclothed Person -	5
	2nd Offense	ATTEMPTS
750.539J2B	Capture/Distribute Image of	5
	Unclothed Person	ATTEMPTS
750.5405B	Interfere w/ Electronic	4
700.01000	Communications, Injury/Death	ATTEMPTS
750.72	Arson - Dwelling House/	20
750.72		
750.70.4	Curtilage	ATTEMPTS
750.72-A	Arson - Dwelling House	20
		ATTEMPTS
750.72-B	Arson - Dwelling House/	20
	Curtilage	ATTEMPTS
750.73	Arson - Real Property	10
		ATTEMPTS
750.731	Arson - Second Degree	20
	-	ATTEMPTS
750.74	Arson - Personal Property,	4
	Over \$50	ATTEMPTS
750.741A	Arson - Personal Property,	5
730.741A	<\$200	
750 74101		ATTEMPTS
750.741B1	Arson - Personal Property,	1
750 7447	\$200 - <\$1K	ATTEMPTS
750.741C1	Arson - Personal Property,	5
	\$1K - <\$20K	ATTEMPTS
750.741D1	Arson - Personal Property,	10
	\$20K or More	ATTEMPTS
750.74B	Arson - Personal Property,	4
	Over \$50	ATTEMPTS
750.75	Arson - Insured Property	10
		ATTEMPTS
		ATTLIVIE 13

	DISPOSITIONS					
			Jail/			
Total	Prison 1	Jail	Probation 2	Probation 2	Other ³	
19,043	7,918	3,451	4,899	2,632	143	
	41%	18%	26%	14%	1%	
17,422	7,677	3,044	4,343	2,248	110	
1,621	241	407	556	384	33	
3	1	1	1			
1,031	1,019	1	4	1	6	
12	9	2	1			
143 3	142	3	1			
704	422	43	147	91	1	
46	14	10	12	10		
1	1					
34	22	3	8	1		
1	~~	1		'		
42	32	2	3	5		
9	4	1	4			
7		2	3	2		
		_		_		
13		1	10	2		
2	2		1	1		
2	2					
23	7	1	12	3		
2			2			
6	3	2		1		
1		1				
3	3					
1	1	-	4.4			
47	29	2	11	5		
12	1	4	5	2		
4	2 1		2			
49	18	6	23	2		
6	1	3	5			
10	5		3	2		
1	1					
9	3		4	2		
		_				
1		1				
9		5	3	1		
35	6	10	10	9		
2			1	1		
'			<u> </u>			
2			1	1		
6	1		2	3		

A2c 2013 Criminal Court Dispositions by Offense and Type of Disposition — Assaultive Offenses

Page 9 of 10

		GR	RAND TOTAL
			%
		\	/IOLATIONS
			ATTEMPTS
-	Compiled Laws		Max. Penalty
	750.751	Fourth Degree Arson	5
-			ATTEMPTS
	750.771B1	Arson - Preparation to Burn Property,	1
-	750 77101	\$200 - <\$1K	ATTEMPTS
	750.771C1	Arson - Preparation to Burn Property,	5
-	750 77101	\$1K - <\$20K	ATTEMPTS
	750.771D1	Arson - Preparation to Burn Property,	10
ŀ	750.78	\$20K or More Arson - Woods/Prairies	ATTEMPTS
	750.76	Alson - Woods/Plaines	4 ATTEMPTS
	750.791C1	Arson - Preparation to Burn Property,	ATTEMPTS 5
	730.77101	\$1K - <\$20K	ATTEMPTS
-	750.791D1	Arson - Preparation to Burn Property,	10
	750.77151	\$20K or More	ATTEMPTS
	750.791D6	Arson - Preparation to Burn a Building	
	730.77120	7.13011 Treparation to Barn a Bananie	ATTEMPTS
-	750.81	Assault/Assault and Battery	MISD
	700.01	Assault Assault and Battery	ATTEMPTS
	750.812	Domestic Violence	MISD
			ATTEMPTS
	750.813	Domestic Violence - 2nd Offense	1
			ATTEMPTS
	750.814	Domestic Violence - 3rd Offense	2
			ATTEMPTS
	750.81A	Assault - Aggravated	1
			ATTEMPTS
	750.81A2	Domestic Violence, Aggravated	1
			ATTEMPTS
	750.81A3	Domestic Violence, Aggravated -	2
		2nd Offense	ATTEMPTS
	750.81C1	Threatening DHS Employee w/	MISD
		Physical Harm	ATTEMPTS
	750.81C2	Assault/Battery of DHS Employee	2
			ATTEMPTS
	750.81D1	Police Officer - Assault/Resist/Obstruc	t 2
			ATTEMPTS
	750.81D2	Police Officer - Assault/Resist/Obstruct,	4
		Causing Injury	ATTEMPTS
	750.81D3	Police Officer - Assault/Resist/Obstruct,	
		Serious Impairment	ATTEMPTS
	750.81E2	Assaulting a Utility Company Employee	
	750.00	or Contrator Causing Bodily Injury	ATTEMPTS
	750.82	Felonious Assault	4
	750.000	Weener Free C. L	ATTEMPTS
	750.822	Weapon-Free Schools - Assault w/	4
	750.02	Dangerous Weapon	ATTEMPTS
	750.83	Assault w/ Intent to Murder	LIFE
			ATTEMPTS

	DISPOSITIONS					
			Jail/			
Total	Prison 1	Jail	Probation ²	Probation ²	Other ³	
19,043	7,918	3,451	4,899	2,632	143	
	41%	18%	26%	14%	1%	
17,422	7,677	3,044	4,343	2,248	110	
1,621	241	407	556	384	33	
5	2		2	1		
4				4		
11 2		2	6	3 2		
8	3	1	1	3		
1			1			
5		3	1	1		
2		1	1			
				2		
2				2		
1				1		
393	3	194	75	103	18	
3	3	174	2	1 1	10	
622	4	328	137	144	9	
10		2	5	3		
150	1	98	36	12	3	
1		1				
665	185	191	255	31	3	
17	3	5	6	3		
242		96	58	84	4	
5		2	2	40	1	
106	1	30	31	43	1	
55	12	14	26	3		
2		1		1		
3	1			2		
2,872	580	876	997	401	18	
465	4	172	115	151	23	
186	60	38	57	31		
16		4	6	6		
11	8	1	2			
1				1		
1,708	535	263	560	344	6	
288	12	77	112	82	5	
2	1			1		
232	232					

A2c

2013 Criminal Court Dispositions by Offense and Type of Disposition — Assaultive Offenses

Page 10 of 10

		GRAND TOTAL
		GRAND TOTAL %
		VIOLATIONS
		ATTEMPTS
Compiled Laws	Offense	Max. Penalty
750.84	Assault w/ Intent to do Great	10
	Bodily Harm Less Than Murder	ATTEMPTS
750.841B	Assault by Strangulation	10
		ATTEMPTS
750.85	Torture	LIFE
		ATTEMPTS
750.86	Assault w/ Intent to Maim	10
		ATTEMPTS
750.87	Assault w/ Intent to Commit	10
	Felony	ATTEMPTS
750.88		15
	While Unarmed	ATTEMPTS
750.89		LIFE
		ATTEMPTS
750.90BA	_	15
	Ÿ	ATTEMPTS
750.91	Homicide - Attempted Murder	LIFE
752.074	Wassass Singaras Canalas	ATTEMPTS
752.861	· ·	2
752.042.D		ATTEMPTS 1
/ 52.802-B		
752 9631	·	ATTEMPTS MISD
732.003A	weapons - i il carris, neckless use	ATTEMPTS
767.61A	Offense by Sexually	LIFE
. 57.5171		ATTEMPTS
	750.84 750.841B 750.85 750.86	750.84 Assault w/ Intent to do Great Bodily Harm Less Than Murder 750.841B Assault by Strangulation 750.85 Torture 750.86 Assault w/ Intent to Maim 750.87 Assault w/ Intent to Commit Felony 750.88 Assault w/ Intent to Rob While Unarmed 750.89 Assault w/ Intent to Rob While Armed 750.90BA Assault - Pregnant Individual, Miscarriage/Stillbirth 750.91 Homicide - Attempted Murder 752.861 Weapons - Firearms, Careless Use Cause Injury/Death 752.862-B Weapons - Firearms, Careless Use Prop. Damage Over \$50 752.863A Weapons - Firearms, Reckless Use

		DISPOS	ZIONS		
		D131 03			
Takal	D.: 1	1-11	Jail/	DI 2	OH 3
Total 19,043	Prison ¹	Jail 2.451		Probation ²	Other ³
19,043	7,918	3,451	4,899	2,632	143
47 400	41%	18%	26%	14%	1%
17,422	7,677 241	3,044 407	4,343 556	2,248 384	110 33
1,621	241	407	330	304	33
635	400	36	100	94	5
41	19	7	100	5	3
41	22		15	4	
18	12	2	4		
25	25				
1	1				
5	3		1	1	
5	1	1	1	2	
5	'	'	'	2	
36	18	10	4	3	1
3	2		1		
77	63		10	3	1
2		1	1		
1	1				
2	2				
13	2	2	4	5	
1		1			
42		19	17	6	
1	1				

NOTE: Be sure to check for related offense codes when examining a particular type of crime. They may or may not be in sequential order or even on the same page. Offenders may have multiple dispositions.

Source: OMNI Court Disposition Extracts

¹ Includes HYTA Prison.

² Includes Delayed and Suspended Sentences, HYTA Probation, and SAI Probation.

³ Includes Restitution, Fines, Costs, Community Service and DHS sentences.

Prison Commitments



This section provides data on prison commitments and intake — the number and characteristics of prisoners receiving court commitments to the Department of Corrections (DOC).

The difference between commitments and intake is the exclusion of one category of commitments, called additional sentence imposed. Additional sentence imposed commitments are excluded from intake because rather than new offenders committed to the DOC, these are active prisoners who, while incarcerated receive an additional sentence, either because of a crime committed while incarcerated or because of later sentencing on a previously existing pending charge. Additional sentence imposed commitments do not represent additional prisoners but instead represent additional sentence time for known prisoners.

Tables B1a and **B1b** show prison intake, excluding additional sentence imposed commitments, which show the volume of new prisoners committed to the DOC. All of the other tables and charts in this section include the additional sentence imposed commitments and show characteristics of all court commitments to the DOC.

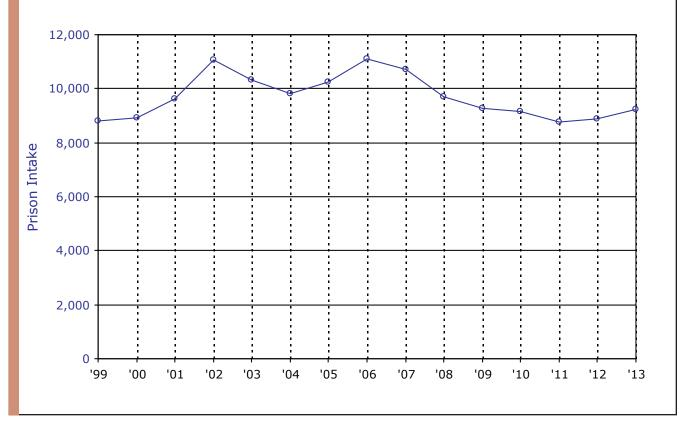
Table B2 shows the prison commitments broken down by offense and minimum sentence. **Tables B2a** through **B2c** show the information in **Table B2** broken down by major crime categories (i.e., non-assaultive, drug and assaultive). **Table B3** shows female intake broken down by offense and minimum sentence.

The offenses in **Tables B2** through **B2c** and in **Table B3** are sorted by Michigan Compiled Law (MCL) numbers and Prosecuting Attorney's Coordinating Council (PACC) codes (the sort order used since 1999). Since this sort order keeps sequential codes together, similar crimes are not consolidated. This level of detail provides much richer information, but the reader must be careful to watch for related codes when attempting to examine the prison intake frequency and minimum term distribution for a particular type of crime. For example, several separate offense codes now appear for the crime of first degree criminal sexual conduct (750.520B--) because each code represents a specific characteristic of the offense.

Tables B4a through **B7** summarize commitments to prison broken down by various other characteristics — including age, race, gender, commitment type, and major crime type.

B1a Annual Prison Intake
Excluding Additional Sentence Imposed
Calendar Years 1999 - 2013

Year	Prison Intake	Numerical Change	Percent Change
1999	8,809	(615)	(6.5)
2000	8,922	113	1.3
2001	9,610	688	7.7
2002	11,050	1,440	15.0
2003	10,311	(739)	(6.7)
2004	9,811	(500)	(4.8)
2005	10,239	428	4.4
2006	11,094	855	8.4
2007	10,714	(380)	(3.4)
2008	9,715	(999)	(9.3)
2009	9,292	(423)	(4.4)
2010	9,159	(132)	(1.4)
2011	8,754	(405)	(4.4)
2012	8,880	126	1.4
2013	9,230	350	3.9

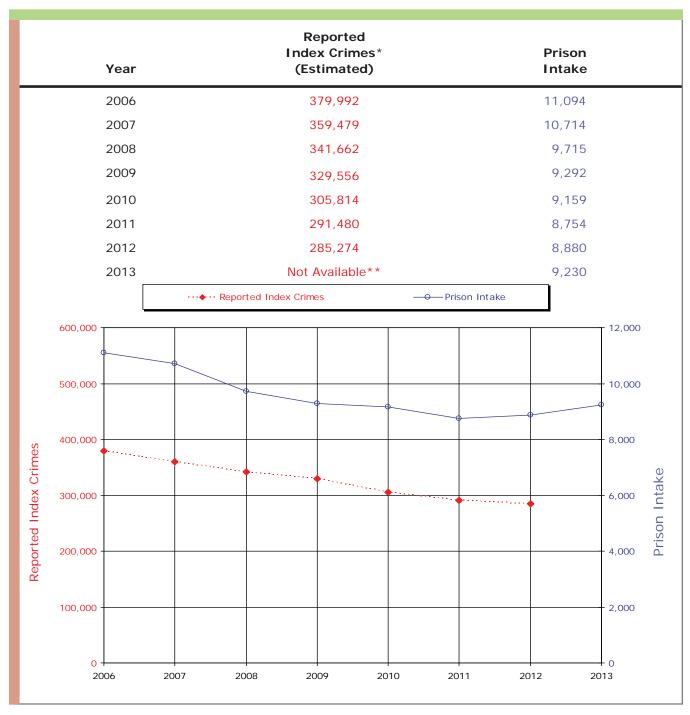


Source: Corrections Management Information System (CMIS)

B1b Reported Index Crimes and Prison Intake

Excluding Additional Sentence Imposed Calendar Years 2006 - 2013

State index crime totals are calculated by combining actual figures with estimates of missing data, using an estimation process adapted from that used by the FBI. The MSP's estimation process is designed to help ensure an accurate portrayal of crime trends, and minimize fluctuations due to reporting discrepancies.



^{*}Index crimes include murder, rape, robbery, aggravated assault, burglary, larceny, motor vehicle theft and arson.

^{**}This page will be updated with 2013 reported index crimes when the data becomes available.

Includes Additional Sentence Imposed Page 1 of 18

_		
	GRA	AND TOTALS
	\	/IOLATIONS
		ATTEMPTS
Compiled Laws	s Offense M	lax. Penalty
28,2931	State ID Card - False Applica	ation 5
20.2331		ATTEMPTS
28.2951B-A	State ID Card - Alter/Forge/Commit Felony or Misdemeand	
28.729	Sex Offender - Fail to Registe	
20.729	Sex Offerider - Fail to Registr	ATTEMPTS
28.7291A	Sex Offender - Fail to Registe	er 4
		ATTEMPTS
28.7291B	Sex Offender - Fail to Registe	er, 7
	2nd Offense	ATTEMPTS
28.7291C	Sex Offender - Fail to Registe	er, 10
	3rd Offense	ATTEMPTS
28.7292	Sex Offenders - Failure to	MISD
	Comply w/Duties	ATTEMPTS
205.4282	Tobacco Products Tax Act	5
	Violation Felony	ATTEMPTS
257.233A6	Motor Vehicles - Odometer	5
	Tampering	ATTEMPTS
257.254	Motor Vehicle Code - Intent	to 10
	Pass False Title	ATTEMPTS
257.257	License Documents/Plates -	5
	Forgery	ATTEMPTS
257.602A2	Police Officer - Flee - 4th	2
	Degree (Vehicle Code)	ATTEMPTS
257.602A3-A	Police Officer - Flee - 3rd	5
	Degree (Vehicle Code)	ATTEMPTS
257.602A4-A	Police Officer - Flee - 2nd	10
	Degree (Vehicle Code)	ATTEMPTS
257.602A5	Police Officer - Flee - 1st	15
	Degree (Vehicle Code)	ATTEMPTS
257.617	Fail to Stop at Accident -	5
	Serious Impairment/Death	ATTEMPTS
257.6173	Fail to Stop at Accident - At	15
	Fault Death Result	ATTEMPTS
257.6254	Operating Vehicle Intoxicated	,
	Causing Death	ATTEMPTS

TOTAL*	.5	1	1.5	2	2.5	3	3.5	4	4.5	5	10	15	20	25	>25	LIFE	AVG
10,246	223		2,100		557	766	215	328	167	366	901	332	38	238	117	113	3.7
9,884				2,220	545	758	212	328	167	366	901	332	38	238	117	113	3.8
343	38	107	102	73	12	8	3										1.3
1		1															1.0
1		1															1.0
91	3	32	41	14	1												1.2
2			1	1													1.7
1		1															.6
14	1	3	3	5		1		1									1.6
3		1		1	1												1.7
26		13	11	2													1.1
20		13	11														
1				1													1.9
1			1														1.2
3		1	1							1							2.4
3			2		1												1.6
25		6	15	4													1.3
142	7	36	44	32	10	7	2	2		2							1.5
2	1	1		4.0													.7
43	1	4	4	12	5	7	2	2		1	5						2.6
1									1								4.2
6			3	2		1											1.7
2			1	1	1												1.2
31 1		1	1	3	1	5		4		6	11						4.9 1.5
		L															1.5

Includes Additional Sentence Imposed Page 2 of 18

	GRAI	ND TOTALS
	V	IOLATIONS
		ATTEMPTS
Compiled Laws	Offense M	ax. Penalty
257.6255-A	Operating Vehicle Intoxicated	. 5
	Causing Serious Injury	ATTEMPTS
257.6256D	Operating Vehicle Intoxicated	, 5
	Contr. Sub 3rd Offense	ATTEMPTS
257.6257A2	Operating Vehicle Intoxicated	
	Occupant <16 - 2nd+Offense	
257.6263	Driving - Reckless - Causing S	
	Impairment of Body Function	ATTEMPTS
257.6264	Driving - Reckless -	15
	Causing Death	ATTEMPTS
257.903	Motor Vehicle Code, False	5
257.0044	Certification	ATTEMPTS
257.9044	Operate - License Susp./Rev.,	/ 15 ATTEMPTS
257.9045	Denied, Causing Death	
237.9043	Operate - License Susp./Rev., Denied, Causing Serious Injury	
333.17766C1	Contr. Sub Ephedrine/Pseudo	
333.1770001	Posses >12 grams	ATTEMPTS
333.73413	Contr. Sub Imitation Mfg/	2
	Distribution	ATTEMPTS
333.74012A1	Contr. Sub Del/Mfg 1,000+	LIFE
	Grams (Narc. or Cocaine)	ATTEMPTS
333.74012A2	Contr. Sub Del/Mfg 450 - 9	99 30
	Grams (Narc. or Cocaine)	ATTEMPTS
333.74012A3	Contr. Sub Del/Mfg 50 - 44	
	Grams (Narc. or Cocaine)	ATTEMPTS
333.74012A4	Contr. Sub Del/Mfg Under 5	
	Grams (Narc. or Cocaine)	ATTEMPTS
333./4012B-A	Contr. Sub Del/Mfg	7
333.74012B1	(Sched. 1-3), Except Marijuana	
333.7401281	Contr. Sub Del/Mfg Meth/	20 ATTEMPTS
333 7/0120 ^	Ecstasy Contr. Sub Del/Mfg	4
333./4012C-A	(Sched. 4)	ATTEMPTS
333.74012D2	Contr. Sub Del/Mfg 5 to	727
333.7701202	<45 Kilograms Marijuana	ATTEMPTS

TOTAL*	.5	1	1.5	2	2.5	3	3.5	4	4.5	5	10	15	20	25	>25	LIFE	AVG
10,246	223	1,473	2,100	2,293	557	766	215	328	167	366	901	332	38	238	117	113	3.7
9,884	185	1,366	1,998	2,220	545	758	212	328	167	366	901	332	38	238	117	113	3.8
343	38	107	102	73	12	8	3										1.3
28	1	2	7	10	2	6											1.9
1	20	426	1	400	25	2.4		4.0									1.3
542	20	126	183	133	25	34	8	12			1						1.6
7		1	3	2						1							2.0
4			3					1									2.0
			3														2.0
8				1		1		2		1	3						4.4
2		1	1														1.2
11			1	1		3		1	1	1	1	2					5.1
3			2	1													1.4
1			1														1.3
5	1	1	1		2												1.5
5										1	2		1	1			11.6
2										1	1						7.5
1		1															1.0
45 5		3	5 1	3 1	1	4	2	8	2	3	14						4.2 1.2
362	12	78	93	91	33	30	6	10		3	6						1.8
27	3	20	2	2													1.0
47	1	14	14	11	4	3											1.5
72		1	5	9	3	17	2	6	8	4	16	1					4.0
7		1	2	4													1.6
6	1	1	2	1	1												1.4

Includes Additional Sentence Imposed Page 3 of 18

		GRA	ND TOTALS
		V	IOLATIONS
			ATTEMPTS
	Compiled Laws	Offense M	ax. Penalty
	333.74012D3	Contr. Sub Del/Mfg	4
	33317 101233	Marijuana	ATTEMPTS
	333.74012F	Prescription Forms - Del/Mfg/	7
		Intent	ATTEMPTS
	333.7401C2A	Contr. Sub Operate/	10
		Maintain Lab	ATTEMPTS
	333.7401C2B	Contr. Sub Operate/	20
		Maintain Lab Near Minor	ATTEMPTS
	333.7401C2C	Contr. Sub Operate/Maintain	
		Involving Hazardous Waste	ATTEMPTS
	333.7401C2D		
		Lab Near Specified Places	ATTEMPTS
	333.7401C2E	Contr. Sub Operate/Mainta	in 25
		Lab Involving Firearm	ATTEMPTS
	333.7401C2F	Contr. Sub Operate/	20
		Maintain Lab Involving Meth	ATTEMPTS
	333.74022B	Contr. Sub Create/Del./Inte	
		Counterfeit (Sched. 1-3)	ATTEMPTS
	333.74022C	Contr. Sub Create/Del./	4
		Counterfeit Sub. (Sched. 4)	ATTEMPTS
	333.74022E	Contr. Sub Create/Deliver	15
-		Analogue	ATTEMPTS
	333.74032A1	Contr. Sub Possess 1,000+	LIFE
	222 7402242	Grams (Narcotic)	ATTEMPTS
	333.74032A2	Contr. Sub Possess 450 -	30 ATTEMPTS
	333.74032A3	999 Grams (Narcotic) Contr. Sub Possess 50 -	
	333.74U3ZA3	449 Grams (Narcotic)	20 ATTEMPTS
	333.74032A5	Contr. Sub Possess <25	4
		Grams (Narcotic)	ATTEMPTS
	333.74032B-A	Contr. Sub Possess	2
		Analogues/Sched. 1-4	ATTEMPTS
	333.74032B1	Contr. Sub Possess	10
		Methamphetamine	ATTEMPTS
	333.74032D	Contr. Sub Possess	1
		Marijuana	ATTEMPTS

TOTAL*	.5	1	1.5	2	2.5	3	3.5	4	4.5	5	10	15	20	25	>25	LIFE	AVG
10,246	223	1,473	2,100	2,293	557	766	215	328	167	366	901	332	38	238	117	113	3.7
9,884	185			2,220	545	758	212	328	167	366	901	332	38	238	117	113	3.8
343	38	107	102	73	12	8	3										1.3
104	8	35	35	21	1	3	1										1.3
4	2		1	1													.9
1				1													1.7
10			2	3	1	1	2	1									2.3
7						2			1		3	1					6.6
12				1		5		1	3	1	1						3.6
5		1				1				2	1						4.1
2			1	1													1.6
212		2	10	34	9	62	5	10	18	11	47	4					3.9
2			1	1													1.5
1						1											3.0
1			1														1.2
4					2	1				1							3.1
1												1					15.0
1															1		40.0
6				1	1	2					2						5.0
203	20	65	70	33	8	7											1.3
5	3	2															.6
30		10	15	4		1											1.3
142		20	45	46	8	15	3	3	1	1							1.8
3				3													1.8
8	1	3	4														1.0

Includes Additional Sentence Imposed Page 4 of 18

	GRA	ND TOTALS
	V	IOLATIONS
		ATTEMPTS
Compiled Laws	o Offense M	ax. Penalty
333,7405D	Contr. Sub Maintain Drug	2
333.74030	House	ATTEMPTS
333.74071C	Contr. Sub Obtain by Frauc	1 4
		ATTEMPTS
333.74071G	Contr. Sub Counterfeit	4
	Prescription Form	ATTEMPTS
333.74101-D	Contr. Sub Delivery to Mind	or, 8
	Sched. 4 and Marijuana	ATTEMPTS
333.74102-A	Contr. Sub Deliver <50 Gran	ns, 60
	School Prop. (Narc/Cocaine)	ATTEMPTS
333.74103	Contr. Sub Intent Deliver <	50 40
	Grams, School Prop (Narc.)	ATTEMPTS
400.601-B	Fraud - Welfare, Over \$500	4
		ATTEMPTS
400.602-B	Fraud - Welfare, Failure to	4
	Inform, Over \$500	ATTEMPTS
445.4332	Buy/Sell Stolen Non Ferrous	5
	Metals - 1st Offense	ATTEMPTS
445.65	Identity Theft	5
		ATTEMPTS
445.65A	Identity Theft - Second	10
	Offense	ATTEMPTS
445.65B	Identity Theft - Third	15
	Offense	ATTEMPTS
445.67	Identity Theft - Obtain/Posses	s/ 5
	Transfer ID w/ Intent	ATTEMPTS
500.45112	Insurance Fraud - Conspiracion	es 10
		ATTEMPTS
722.675	Distribute Obscene Matter to	2
	Children	ATTEMPTS
750.110	Breaking & Entering - Bldg.	15
	w/ Intent	ATTEMPTS
750.110A2	Home Invasion - 1st Degree	20
		ATTEMPTS
750.110A3	Home Invasion - 2nd Degree	15
		ATTEMPTS

TOTAL*	.5	1	1.5	2	2.5	3	3.5	4	4.5	5	10	15	20	25	>25	LIFE	AVG
10,246	223	1,473	2,100	2,293	557	766	215	328	167	366	901	332	38	238	117	113	3.7
9,884			1,998		545	758	212	328	167	366	901	332	38	238	117	113	3.8
343	38	107	102		12	8	3										1.3
5		1	2	2													1.3
10	1	1	1	6		1											1.7
1	1																.5
1		1															1.0
1					1												2.3
1			1														1.3
3				3													2.0
1				1													1.9
2	1		1														.8
5		1	1	3													1.7
51	3	13	14	15	3	3											1.4
2		1		1													1.3
1				1													2.0
3			2	1													1.6
1			1														1.5
			1														
2		1		1													1.5
338	4	44	74	106	38	39	10	10	1	6	6						2.0
25	1	8	11	4	1												1.2
291		6	23	27	12	29	2	29	18	24	98	15		5	3		5.6
13	4	22	2 70	172	F2	3	1	49	0	34	F.0	8					2.0
581 23	4	32 4	/0 8	172 9	52 1	78 1	24	49	8	34	50	8					3.0 1.5
23		4	<u> </u>	ן פ	Т	Т											1.5

Includes Additional Sentence Imposed Page 5 of 18

	GRA	ND TOTALS
	V	IOLATIONS
		ATTEMPTS
Compiled Laws	Offense M	ax. Penalty
750.110A4		5
750.110A4	Home Invasion - 3rd Degree	ATTEMPTS
750.111	Breaking & Entering - Entry	5
	w/o Breaking, w/ Intent	ATTEMPTS
750.116	Burglar's Tools - Possess	10
		ATTEMPTS
750.1227A	Witness - Bribe/Intimidate/	4
	Interfere	ATTEMPTS
750.1227B	Witness - Bribe/Intimidate/	10
	Interfere	ATTEMPTS
750.1227C	Witness - Intimidate/Threate	n 15
	to Kill or Injure	ATTEMPTS
750.1228	Witness - Retaliate Against	10
	_	ATTEMPTS
750.13	Entice Female Under 16 for	10
	Immoral Purposes	ATTEMPTS
750.1313C	Check - Non-Sufficient Funds	, 2
	\$500 or more	ATTEMPTS
750.131A1	Check - No Account	2
		ATTEMPTS
750.131A2	Check - Non-Sufficient Funds	, 2
	Three w/in 10 days	ATTEMPTS
750.136B2	Child Abuse - 1st Degree	15
		ATTEMPTS
750.136B3	Child Abuse - 2nd Degree	4
		ATTEMPTS
750.136B4	Child Abuse - 3rd Degree	2
		ATTEMPTS
750.145A-A	Children - Accost for Immora	l 4
	Purposes	ATTEMPTS
750.145C2	Child Sexually Abusive	20
	Activity	ATTEMPTS
750.145C3	Child Sexually Abusive	7
	Activity, Promote or Distribute	ATTEMPTS
750.145C4-A	Child Sexually Abusive	4
	Material, Possess	ATTEMPTS
	-	

TOTAL*	.5	1	1.5	2	2.5	3	3.5	4	4.5	5	10	15	20	25	>25	LIFE	AVG
10,246	223	1,473	2,100	2,293	557	766	215	328	167	366	901	332	38	238	117	113	3.7
9,884			1,998		545	758	212	328	167	366	901	332	38	238	117	113	3.8
343	38	107	102	73	12	8	3										1.3
79		11	33	25	4	3	1	2									1.6
1 32	6	8	6	1 7	2	1		2									1.7
1		0		1													1.7
26	1	9	10	5							1						1.4
9		4	2	1	1						1						2.2
1				1													1.9
1				1				1									1.7 3.6
								1									
3			1			2											2.4
1				1													1.9
2	1			1													1.2
9			7	1	1												1.4
1		1															1.0
24			2	1		4			1	1	7	3		4	1		10.4
16		1	4	5	1	1				1	3						3.0
1		_	1							1	,						1.5
8		1	4	1	2												1.5
13		1	2	7	1	1	1										1.9
1			1														1.3
30 2			2	1	2	2			1	4	11	8		1			8.3 1.4
5			2	1	1					1							2.3
13		1	3	5	1	3											1.9
1			1 1														1.1

Includes Additional Sentence Imposed Page 6 of 18

	GRA	ND TOTALS
	V	IOLATIONS
	-	ATTEMPTS
Compiled Laws	Offense M	ax. Penalty
•		
750.145D2B	Computer/Internet - Plan Crim w/Other, Max 1 - <2 yrs	ne 2 ATTEMPTS
750.145D2D	Computer/Internet - Plan Crim	ne 10
	w/ Other, Max 4 - <10 yrs	ATTEMPTS
750.145D2F	Computer/Internet - Plan Crim	ne 20
	w/ Other, Max 15+ yrs	ATTEMPTS
750.147B	Ethnic Intimidation	2
		ATTEMPTS
750.157B2	Homicide - Solicitation of	LIFE
	Murder	ATTEMPTS
750.157N1	Financial Transaction Device	- 4
	Steal/Retain w/o Consent	ATTEMPTS
750.157N2	Financial Transaction Device -	- 4
	Possess Fraudulent One	ATTEMPTS
750.157P	Financial Transaction Device	
	Possess w/ Intent to Use/Sell	ATTEMPTS
750.157Q	Financial Transaction Device	- 4
	Illegal Sale/Use	ATTEMPTS
750.157V	Financial Transaction Device	- 4
	False ID	ATTEMPTS
750.157W1C1	Financial Trans. Device - Frau	-
	Withdraw/Transfer, \$1K-<\$20K	ATTEMPTS
750.158	Sodomy	15
		ATTEMPTS
750.159I1	Criminal Enterprise - Conduct	20
		ATTEMPTS
750.159I2	Criminal Enterprise -	20
	Acquire/Maintain	ATTEMPTS
750.159I3	Criminal Enterprise -	20
	Racketeering Proceeds	ATTEMPTS
750.165	Child Support - Fail to Pay	4
		ATTEMPTS
750.1744A	Embezzle - Agent or Trustee,	5
	\$1K - <\$20K	ATTEMPTS
750.1745A	Embezzle - Agent or Trustee,	10
	\$20K - <\$50K	ATTEMPTS

TOTAL*	.5	1	1.5	2	2.5	3	3.5	4	4.5	5	10	15	20	25	>25	LIFE	AVG
10,246	223	1,473	2,100	2,293	557	766	215	328	167	366	901	332	38	238	117	113	3.7
9,884		1,366	1,998	2,220	545	758	212	328	167	366	901	332	38	238	117	113	3.8
343	38	107	102	73	12	8	3										1.3
1						1											2.8
4			1	1			1	1									2.6
2		1								1							3.0
1		1															1.0
2									1		1						5.0
1		1															1.0
42 1	1	14 1	17	9	1												1.3 1.0
1		1															1.0
5			2	2		1											1.8
14		6	4	3	1												1.3
2				1		1											2.4
1			1														1.3
2		1								1							3.0
22			2	3	1	3	1	1	2	2	5	1	1				5.0
1 2			1					1			1						1.2 4.9
								1			1						
1												1					12.0
63	2	16	24	15	2	3		1									1.5
1 13		2	1 5	5	1												1.3
3	1	1	1		_ †												.7
3						1		1			1						4.3
1			1														1.5

Includes Additional Sentence Imposed Page 7 of 18

	GR	AND TOTALS
		VIOLATIONS
		ATTEMPTS
Compiled Laws	Offense	Max. Penalty
750.1746	Embezzle - \$50K - <\$100K	15
		ATTEMPTS
750.1747	Embezzlement - \$100K or	15
	More	ATTEMPTS
750.174A4A	Embezzlement - From Vulner	
	Adult, \$1K - <\$20K	ATTEMPTS
750.180	Embezzle - Financial Institu	tions 20 ATTEMPTS
750.186A	Escape - Juvenile Facility	4 ATTEMPTS
750.193	Escape - Prison	5
	•	ATTEMPTS
750.1952	Escape - From Felony Jail	4
	Sentence	ATTEMPTS
750.1971	Escape - Awaiting Trial for	2
	Misdemeanor	ATTEMPTS
750.1972	Escape - Awaiting Trial for	4
7F0 107C A	Felony	ATTEMPTS
750.197C-A	Assault of Prison Employee	4 ATTEMPTS
750.199A	Bond - Abscond or Forfeit	4
730.199A	bond - Abscond of Forfeit	ATTEMPTS
750.2091B	Explosives - Place w/ Intent	t to 20
	Injure, Cause Prop. Damag	e ATTEMPTS
750.211A2A	Explosives - Mfg/Possess Exp	
	Other w/ Malicious Intent	ATTEMPTS
750.211A2A-A	Explosives - Mfg/Possess	4
	Molotov Cocktail	ATTEMPTS
750.211A2C	Explosives - Mfg/Possess Mo	
750.213	Cocktail/Other w/ Physical Inju	
	Extortion	20 ATTEMPTS
750.2153	Impersonate Peace Officer	4
	to Commit Crime	ATTEMPTS
750.2184A	False Pretenses - \$1K -	5
	<\$20K	ATTEMPTS

TOTAL*	.5	1	_		2.5	3	3.5	4	4.5	5	10	15	20	25	>25	LIFE	AVG
10,246	223			2,293		766	215	328	167	366	901	332	38	238	117	113	3.7
9,884	185			2,220	545	758	212	328	167	366	901	332	38	238	117	113	3.8
343	38	107	102	73	12	8	3										1.3
6		1		3	1		1										2.0
14			2	2	4	4			1			1					3.1
5		1	1	3													1.6
		_	_														
1										1							5.0
3			2	1													1.4
1		1		+													.8
3		-	_	1	2												2.2
3				1													2.2
1			1														1.5
1			1														1.1
4		1		1		2											2.1
60	1	6	11	18	7	7	3	1	2	1	3						2.2
15	5	7	3														.8
11		1	5	4		1											1.6
2						1				1							4.0
_						_				_							4.0
1				1													1.9
1			1														1.1
1												1					14.0
																	1
5				1		1					2			1			7.6
1		1															1.0
1	1	<u> </u>	12														.4
30	1	5	13	7		2		2									1.6
		1	I	1	1			1	1	1			1	1			l

Includes Additional Sentence Imposed Page 8 of 18

		GR	AND TOTALS
			VIOLATIONS
			ATTEMPTS
	Compiled Laws	Offense	Max. Penalty
	750.2184B	False Pretenses - \$200 -	5
	750.21040	<\$1K -2nd+ Offense	ATTEMPTS
	750.2185A	False Pretenses -	10
		\$20K or More	ATTEMPTS
	750.2241-A	Weapons - Dangerous	5
		Weapon, Misc.	ATTEMPTS
	750.224A	Weapons - Taser, Possession	n 4
		or Sale Taser	ATTEMPTS
	750.224B	Weapons - Firearms,	5
		Short-Barrel Shotgun/Rifle	ATTEMPTS
	750.224F	Weapons - Firearms,	5
		Possession by Felon	ATTEMPTS
	750.226	Weapons - Dangerous Weapo	on, 5
		Carry w/ Unlawful Intent	ATTEMPTS
	750.227	Weapons - Carry Concealed	
			ATTEMPTS
1	750.227B-A	Weapons - Felony Firearm	2
L			ATTEMPTS
	750.227B-B	Weapons - Felony Firearm -	
L		2nd Offense	ATTEMPTS
	750.227B-C	Weapons - Felony Firearm -	
_		3rd Offense	ATTEMPTS
	750.234A	Weapons - Firearms,	4
		Discharge from Vehicle	ATTEMPTS
	750.234B	Weapons - Firearms,	4
		Discharge in/at Bldg.	ATTEMPTS
	750.248	Forgery	14 ATTEMPTS
	750.248A	Financial Transaction	4
		Device - Utter & Publish	ATTEMPTS
	750.249	Utter & Publish	14
			ATTEMPTS
	750.253	Utter & Publish -	5
		Counterfeit Bills/Notes	ATTEMPTS
	750.255	Counterfeiting -	10
		Possess Tools	ATTEMPTS

TOTAL *					2.5		2.5	4	4.5	-	10	4.5	20	25	. 25		A) (C
TOTAL*	.5	1	1.5	2	2.5	3	3.5	4	4.5	5	10	15	20	25	>25	LIFE	AVG
10,246				2,293	557	766	215	328	167	366	901	332	38	238	117	113	3.7
9,884	185	1,366	1,998	2,220	545	758	212	328	167	366	901	332	38	238	117	113	3.8
343	38	107	102	73	12	8	3										1.3
1				1													2.0
_				^													2.0
5		1		1		1	1	1									2.6
1		1		-		_		_									1.0
1			1														1.5
1			1														1.5
6		2	2	1				1									1.8
206	9	61	45	41	10	17	12	8			3						1.7
1		1															.9
13	1	1	4	4	2	1											1.7
				20													
112	2	31	29	29	5	6	5	3			2						1.7
397	2	1	2	397													.7 2.0
397				397													2.0
50				1						49							4.9
30				^						13							1.5
3				1							2						7.3
1			1														1.2
6		1		4		1											1.9
23		2	8	5	2	3			1	1				1			2.8
1				$\sqcup \sqcup$	1												2.5
1			1														1.5
																	4 -
145	7	35	48	34	10	7		2			2						1.6
5	2	2	1	1													.8 1.5
3		1	1														1.5
1		1		$\vdash \vdash \vdash$													1.0
1																	1.0
			L														

Includes Additional Sentence Imposed Page 9 of 18

	GR	AND TOTALS
		VIOLATIONS
		ATTEMPTS
Compiled Laws	Offense	Max. Penalty
750.261	Counterfeiting - Coins/	10
	Possess Less than 5	ATTEMPTS
750.316	Homicide	LIFE ATTEMPTS
750.316-A	Homicide - Murder 1st	LIFE
	Degree, Premeditated	ATTEMPTS
750.316-B	Homicide - Felony Murder	LIFE ATTEMPTS
750.316-C	Homicide - Open Murder,	LIFE
	Statutory Short Form	ATTEMPTS
750.317	Homicide - Murder 2nd	LIFE
	Degree	ATTEMPTS
750.317A	Deliver Controlled Substance	
	Cause Death	ATTEMPTS
750.321	Homicide - Manslaughter	15 ATTEMPTS
750.321-A	Homicide - Manslaughter,	15
	Statutory Short Form	ATTEMPTS
750.321-C	Homicide - Manslaughter,	15
	Involuntary	ATTEMPTS
750.324	Homicide - Negligent	2
	Homicide	ATTEMPTS
750.329	Homicide - Manslaughter, De	
750 005400	w/ Weapon, Aim w/o Malice	
750.335A2B	Aggravated Indecent Exposure	2 ATTEMPTS
750.335A2C	Indecent Exposure by	LIFE
750.5557.20	Sexually Delinquent Person	
750.338B	Gross Indecency Between M	
	& Female, Commit/Procure	ATTEMPTS
750.349	Kidnapping	LIFE
-		ATTEMPTS
750.349B	Unlawful Imprisonment	15 ATTEMPTS
750.350	Kidnapping - Child	LIFE
	Enticement	ATTEMPTS

TOTAL*	.5	1	1.5	2	2.5	3	3.5	4	4.5	5	10	15	20	25	>25	LIFE	AVG
		_		_													
10,246				2,293		766	215	328	167	366	901	332	38	238	117	113	3.7
9,884	185			2,220		758	212	328	167	366	901	332	38	238	117	113	3.8
343	38	107	102	73	12	8	3										1.3
2		1	1														1.1
_		-	-														
9																9	
43																43	
37																37	
9																9	
177											14	29	5	72	51	6	23.7
4							1				2			1			9.7
8				2			1			1	4						5.0
						_				_							
22					1	2		4		2	11	2					6.5
- 15					-		-	4	-							-	4.4
15		2	1		1		1	1	1	5	2					1	4.1
1		<u> </u>	1	1													1.9
1			1														1.3
4		1									3						5.6
4											3						3.0
4		1	2									1					4.2
												*					7.2
7		1					1			1	3			1			7.4
		1					•			-				•			'''
5			3	1	1												1.6
					-												
13								1			1	4	2	3	2		19.6
18			1		2	5	2	4			4						3.9
2				2													1.8
4		1	1									1		1			8.8
1				1													2.0

Includes Additional Sentence Imposed Page 10 of 18

	GR	AND TOTALS
		VIOLATIONS
		ATTEMPTS
Compiled Laws	Offense	Max. Penalty
750.350A1	Kidnapping - Custodial	1
, 501050, 12	Interference	ATTEMPTS
750.3562A	Larceny - \$20K or More	10
		ATTEMPTS
750.3563A	Larceny - \$1K - <\$20K	5
		ATTEMPTS
750.3563B	Larceny - \$200 - <\$1K -	5
	2nd+ Offense	ATTEMPTS
750.356A	Larceny - From Motor	10
750 25644	Vehicle	ATTEMPTS
750.356A1	Larceny - From Motor	5 ATTEMPTS
750 2564261	Vehicle	
750.356A2C1	Breaking & Entering-Vehicle/S	Semi-Trailer 5 ATTEMPTS
750.356A3	House Trailer, \$1K - <\$20K Breaking & Entering-Vehicle S	
750.350A3	House Trailer, w/ Damage	ATTEMPTS
750.356C	Retail Fraud - 1st Degree	5
730.330C	Retail Fladu - 1st Degree	ATTEMPTS
750.357	Larceny from Person	10
750.557	Larcerry from recision	ATTEMPTS
750.357B	Weapons - Firearms -	5
	Larceny	ATTEMPTS
750.360	Larceny in Building	4
	, 3	ATTEMPTS
750.3622A	Larceny by Conversion,	10
	\$20K or More	ATTEMPTS
750.3623A	Larceny by Conversion,	5
	\$1K - <\$20K	ATTEMPTS
750.3623B	Larceny by Conversion, \$20	00 5
	- <\$1K - 2nd+ Offense	ATTEMPTS
750.362A2A	Fail to Return Rented	10
	Property, \$20K or More	ATTEMPTS
750.362A3A	Fail to Return Rented	5
	Property, \$1K - <\$20K	ATTEMPTS
750.3633A	Larceny by False	5
	Personation, \$1K - <\$20K	ATTEMPTS

ŀ	TOTAL*	.5	1		2	2.5	3	3.5	4	4.5	5	10	15	20	25	>25	LIFE	AVG
	10,246	223	1,473	2,100	2,293	557	766	215	328	167	366	901	332	38	238	117	113	3.7
	9,884	185	1,366	1,998	2,220	545	758	212	328	167	366	901	332	38	238	117	113	3.8
	343	38	107	102	73	12	8	3										1.3
	1					1												2.3
	10		1	5	3		1											1.5
-	49	3	13	18	11	2	2										-	1.4
	1	5		1	**	_	_											1.1
	4		1		1		2											2.1
-																		
	1		1															1.0
	41	2	13	16	7	3												1.3
	4	_	1	1	1	1												1.6
-	5		1		3	1												1.8
L																		
	19		11	5	2		1											1.2
	1			1														1.5
	362	19	110	106	84	14	20	1	7		1							1.5
	8	1	5	1	1													1.0
	76	1	10	20	19	8	9		4		2	3						2.1
_	5		1	2	2													1.4
	14		3	6	4		1											1.5
-	154	6	30	63	37	9	6				2	1					-	1.5
	4		1	3	0,						_	_						1.2
	2		1						1									2.4
	10		3	4	2	1												1.4
	1				1													1.7
	3		2	1														1.0
-	1																	2.0
	1				1													2.0
	4		1	1	2													1.6
-	4																	4.5
	1			1														1.5

Includes Additional Sentence Imposed Page 11 of 18

	GRA	AND TOTALS
		/IOLATIONS
	·	ATTEMPTS
Compiled Laws	Offense N	Max. Penalty
		,
750.377A1B1	Malicious Destruction Pers.	5 ATTEMPTS
750.377B	Prop., \$1K - <\$20K	4
/50.3//B	Malicious Destruction Fire/ Police Property	4 ATTEMPTS
750.3802A	Malicious Destruction of	10
730.3002A	Bldg., \$20K or More	ATTEMPTS
750.3803A	Malicious Destruction of	5
. 30.3003/1	Bldg., \$1K - <\$20K	ATTEMPTS
750.3821C1	Mal. Destr. Trees/Shrubs/	5
	etc. \$1K - <\$20K	ATTEMPTS
750.383A	Malicious Destruction of	4
	Prop., Utility Prop.	ATTEMPTS
750.397A	Food - Place Harmful	10
	Objects In	ATTEMPTS
750.411A1B	False Report of Felony	4
		ATTEMPTS
750.411A3A	False Report/Threat of	4
	Bomb/Harmful Device	ATTEMPTS
750.411H2B	Stalking a Minor	5 ATTEMPTS
750.411I	Stalking - Aggravated	5 ATTEMPTS
/50.4111	Starking - Aggravated	ATTEMPTS
750.411S2B	Unlawful Posting Message w	
750.411525	Aggravating Circumstances	ATTEMPTS
750.413	Motor Vehicle - Unlawful	5
	Drive Away	ATTEMPTS
750.414	Motor Vehicle - Unlawful	2
	Use	ATTEMPTS
750.422-A	Perjury - Court Proceeding,	LIFE
	Capital Crime	ATTEMPTS
750.422-B	Perjury - Court Proceeding	15
		ATTEMPTS
750.451-D	Prostitution - 3rd+ Offense	2
750 455		ATTEMPTS
750.455	Prostitution - Pandering	20 ATTEMPTS
		ALLEMPIS

TOTAL*	.5	1	1.5	2	2.5	3	3.5	4	4.5	5	10	15	20	25	>25	LIFE	AVG
10,246	223	1.473		2,293	557	766	215	328	167	366	901	332	38	238	117	113	3.7
9,884				2,220	545	758	212	328	167	366	901	332	38	238	117	113	3.8
343	38	107	102		12	8	3										1.3
17	1	2	6	6	1	1											1.6
3			2	1													1.5
18 2	1	7	9	1				1									1.4 .8
2	1		1														.7
_	_		_														
10		3	6	1													1.2
1				1													1.9
1				1													1.9
2	1		1														.9
1					1												2.4
8		2	3	2				1									1.7
1		_	1	_ [-									1.1
2			1	1													1.4
2		1	1														1.1
52		4	14	19	8	5	1	1									1.9
2			2														1.4
1										1							5.0
103	1	27	37	23	9	4		1			1						1.5
4	1	1	2	1	9	4					1						1.3
18		4	11	2		1											1.3
4				1	1			1			1						4.6
6		1	1	3							1						2.4
											•						
5		3	2														1.0
		-															1.0
1		1															1.0
		L															

Includes Additional Sentence Imposed Page 12 of 18

		GR	AND TOTALS
			VIOLATIONS
			ATTEMPTS
	Compiled Laws	Offense	Max. Penalty
	750.462G	Human Trafficking - Recruit N	Minor. 20
	750.4020	Sexually Abusive Activity	ATTEMPTS
	750.4792	Public Officer -	2
		Assault/Obstruct	ATTEMPTS
	750.4792C2	Lying to Peace Officer - 4 Ye	ear 2
		or More Crime Investigation	
	750.4792D2	Lying to Peace Officer -	4
		Violent Crime Investigation	ATTEMPTS
	750.4793	Public Officer - Assault/	4
		Obstruct Cause Injury	ATTEMPTS
	750.479A2	Police Officer - Flee	2
_		(Penal Code) 4th Degree	ATTEMPTS
	750.479A3	Police Officer - Flee	5
_		(Penal Code) 3rd Degree	ATTEMPTS
	750.479A4-A	Police Officer - Flee	10
_		(Penal Code) 2nd Degree	ATTEMPTS
	750.479B2	Peace Officer - Disarm	10
_		Firearm	ATTEMPTS
	750.483A2B	Interfere w/ Crime Report	10
-		Threat to Kill/Injure	ATTEMPTS
	750.483A6B	Tamper w/ Evidence - Crimir	
-		Case Max >10 yr Term	ATTEMPTS
	750.49-B	Animals - Attend Fight	4
-	750 40 0		ATTEMPTS
	750.49-C	Animals - Fighting, Possess	4 ATTEMPTS
-	750 505 4	Equipment	
	750.505-A	Obstruction of Justice	5 ATTEMPTS
	750.505-B	Accessory After the Fact to	5
		Felony	ATTEMPTS
	750.505-C	Common Law Offenses	5
			ATTEMPTS
	750.50B	Animals - Kill/Torture	4
			ATTEMPTS
	750.520B	CSC - 1st Degree - Multiple	
		Variables	ATTEMPTS

TOTAL*	.5	1	1.5	2	2.5	3	3.5	4	4.5	5	10	15	20	25	>25	LIFE	AVG
10,246	223	1,473	2,100	2,293	557	766	215	328	167	366	901	332	38	238	117	113	3.7
9,884	185	1,366	1,998	2,220	545	758	212	328	167	366	901	332	38	238	117	113	3.8
343	38	107	102	73	12	8	3										1.3
1											1						6.0
3			2				1										1.9
1			1														1.3
2				2													1.9
1			1														1.2
4			2	1		1											1.7
37		6	9	14	3	3	2										1.8
2			2														1.2
5				2				1		1	1						4.1
1			1														1.2
1						1											2.8
2											2						7.1
1		1		1													1.9
		1															1.0
1				1													1.9
4			3								1						2.4
13		1		5		1	2	1		2	1						3.0
1			1														1.3
3			2	1													1.6
40							2				6	12	1	16	3		17.1
1					1												2.4

Includes Additional Sentence Imposed Page 13 of 18

	GRA	AND TOTALS
	\	/IOLATIONS
		ATTEMPTS
Compiled Laws	Offense N	Max. Penalty
750.520B1A	CSC - 1st Degree - Person	LIFE
	Under 13	ATTEMPTS
750.520B1B	CSC - 1st Degree -	LIFE
	Relationship	ATTEMPTS
750.520B1C	CSC - 1st Degree -	LIFE
	During Felony	ATTEMPTS
750.520B1D	CSC - 1st Degree -	LIFE
	Accomplices	ATTEMPTS
750.520B1E	CSC - 1st Degree -	LIFE
	Weapon Used	ATTEMPTS
750.520B1F	CSC - 1st Degree -	LIFE
	Personal Injury	ATTEMPTS
750.520B1G	CSC - 1st Degree - Injury to	
750 500000	Incapacitated Victim	ATTEMPTS
750.520B2B	CSC - 1st Degree - Person	LIFE ATTEMPTS
750.520B2C	<13, Defendant 17+ yrs. CSC - 1st Degree - Person <1	
/30.320b2C	Defendant 17+yrs-2nd Offens	
750.520C	CSC - 2nd Degree - Multiple	15
750.5200	Variables	ATTEMPTS
750.520C1A	CSC - 2nd Degree - Person	15
75015200171	Under 13	ATTEMPTS
750.520C1B	CSC - 2nd Degree -	15
	Relationship	ATTEMPTS
750.520C1C	CSC - 2nd Degree -	15
	During Felony	ATTEMPTS
750.520C1D	CSC - 2nd Degree -	15
	Accomplices	ATTEMPTS
750.520C1F	CSC - 2nd Degree -	15
	Personal Injury	ATTEMPTS
750.520C1H	CSC - 2nd Degree - Mentally	
	Disabled Relationship	ATTEMPTS
750.520C2B	CSC - 2nd Degree - Person	15
	<13, Defendant 17+ yrs.	ATTEMPTS
750.520D	CSC - 3rd Degree - Multiple	15
	Variables	ATTEMPTS

TOTAL*	.5	1	1.5	2	2.5	3	3.5	4	4.5	5	10	15	20	25	>25	LIFE	AVG
10,246				2,293		766	215	328	167	366	901	332	38	238	117	113	3.7
9,884	185			2,220		758	212	328	167	366	901	332	38	238	117	113	3.8
343	38	107	102	73	12	8	3										1.3
67					1	1	1	1		2	9	23	6	19	4		15.7
0.					-	_	_	_		_							2017
65					1	1	2	1	1	3	28	16	3	6	3		12.0
1				1													1.9
11											1	4		3	3		19.9
1														1			18.0
4											2		1		1		15.4
18					1			1			4	4		3	4	1	20.2
1											1						6.0
42											3	1	1	29	8		24.2
1																1	
2.4					-		-	4									2.5
24			3	3	1	7	1	1		5	3						3.5 2.5
2 74		2	9	1 11	5	9	4	9	2	9	12	1		1			4.1
2			2	++	5	9	4	9		9	12	1		1			1.5
28		1	1	8	2	3	1	1		8	3						3.6
1		*		1	_	5		_			5						1.7
3						1			1			1					7.4
3						•			•								'''
1						1											3.0
_																	
11			1	3		2			1	2	1	1					4.0
1			1														1.4
3				2			1										2.5
72		4	6	7	8	7	5	4	2	13	12	2		1		1	4.4
3			1	1		1											2.0
41		3	2	4	3	4	2	2	2	5	12	2					5.0

Includes Additional Sentence Imposed Page 14 of 18

	GF	AND TOTALS
		VIOLATIONS
		ATTEMPTS
Compiled Laws	Offense	Max. Penalty
750.520D1A	CSC - 3rd Degree -	15
	Person 13-15	ATTEMPTS
750.520D1B	CSC - 3rd Degree - Force/	15
	Coercion	ATTEMPTS
750.520D1C	CSC - 3rd Degree -	15
	Incapacitated Victim	ATTEMPTS
750.520D1D	CSC - 3rd Degree - Incest	15
		ATTEMPTS
750.520D1E	CSC - 3rd Degree - Studen	t 15 ATTEMPTS
750.520E	CSC - 4th Degree - Multiple	2
	Variables	ATTEMPTS
750.520E1A	CSC - 4th Degree - Force/	2
	Coercion	ATTEMPTS
750.520E1A-A	CSC - 4th Degree -	2
	Victim 13-16	ATTEMPTS
750.520E1B	CSC - 4th Degree -	2
	Incapacitated Victim	ATTEMPTS
750.520E1F-A	CSC - 4th Degree - Studen	
		ATTEMPTS
750.520E1G	CSC - 4th Degree - Incest	2
		ATTEMPTS
750.520G1	CSC - Assault w/ Intent to	10
	Commit Sexual Penetration	ATTEMPTS
750.520G2	CSC - 2nd Degree Assault	5 ATTEMPTS
750.529	Robbery - Armed	LIFE
		ATTEMPTS
750.529A	Carjacking	LIFE
		ATTEMPTS
750.530	Robbery - Unarmed	15
		ATTEMPTS
750.531-A	Bank Robbery	LIFE
		ATTEMPTS
750.531-B	Safe Breaking	LIFE
		ATTEMPTS

TOTAL*	.5	1	1.5	2	2.5	3	3.5	4	4.5	5	10	15	20	25	>25	LIFE	AVG
10,246	223		2,100		557	766	215	328	167	366	901	332	38	238	117	113	3.7
9,884				2,220	545	758	212	328	167	366	901	332	38	238	117	113	3.8
343	38	107	102	73	12	8	3										1.3
125		8	9	9	8	16	6	2	5	14	40	3		5			5.3
13		1	5	6		1											1.7
40			1	1	1	3	2	4	2	3	21	2					6.5
4			1	2	1												1.8
15		1	1	1	2	4		1			5						4.2
1				1													1.9
14				2				2	1	1	8						6.1
4			1							2	2						1.4
4											2						6.2
7		1	5	1													1.3
,		-		1													1.5
18		2	14	2													1.3
				_													
12		3	7	2													1.3
1		1															1.0
2			2														1.3
2			1	1													1.6
		_	10	19		4.4	4	2	2	4	3	1					2.7
64		2	12	19	4	11	4			4	3	1					1.5
1 12		1	1 5	1	2	3											1.9
12			٦	1		5											1.9
574		1	5	16	27	28	30	24	45	31	199	108	12	35	13		8.6
4		2		1	1										-0		1.5
77				2	5	5	2	3	9	6	29	8		5	3		8.4
282	1	21	25	61	31	54	10	15	9	19	31	5					3.2
10		3	5	1		1											1.4
17	1	1	2	2	2	1		3			5						3.7
18			2	3	1	1	2	4		3	1	1					3.7

Includes Additional Sentence Imposed Page 15 of 18

	GRA	ND TOTALS
	V	IOLATIONS
		ATTEMPTS
Compiled Laws	Offense M	lax. Penalty
750.535-A	Stolen Prop Receive &	5
	Conceal, >\$100 (Obsolete)	ATTEMPTS
750.5352A	Stolen Prop Receive &	10
	Conceal, \$20K or More	ATTEMPTS
750.5352B	Stolen PropReceive & Concea	
	1K - 10K - 3rd + Offense	ATTEMPTS
750.5353A	Stolen Prop Receive &	5
	Conceal, \$1K - <\$20K	ATTEMPTS
750.5353B	Stolen PropReceive & Concea	
	\$200 - <\$1K - 2nd+ Offense	ATTEMPTS
750.5357	Stolen PropReceive &	5
	Conceal, Motor Vehicle	ATTEMPTS
750.535A2	Motor Vehicles - Operate	10
	Chop Shop	ATTEMPTS
750.535B	Weapons - Firearms,	10 ATTEMPTS
750.53912A2	Receive & Conceal Surveil Unclothed Person -	
/50.539J2A2	2nd Offense	5 ATTEMPTS
750.53912B	Capture/Distribute Image	5
/50.539126	of Unclothed Person	ATTEMPTS
750.5405A	Interfere w/ Electronic	2
730.3403A	Communications	ATTEMPTS
750.5405B	Interfere w/ Electronic	4
750.51055	Communications, Injury/Death	
750.543M	Terrorism - False Report or	20
, 50.5 .5	Threat	ATTEMPTS
750.72	Arson - Dwelling House/	20
	Curtilage	ATTEMPTS
750.72-A	Arson - Dwelling House	20
		ATTEMPTS
750.72-B	Arson - Dwelling House/	20
	Curtilage	ATTEMPTS
750.73	Arson - Real Property	10
	-	ATTEMPTS
750.731	Arson - Second Degree	20
		ATTEMPTS

			l							_							
TOTAL*	.5	1	_		2.5	3	3.5	4	4.5	5	10	15	20	25	>25	LIFE	AVG
10,246	223			2,293		766	215	328	167	366	901	332	38	238	117	113	3.7
9,884	185			2,220		758	212	328	167	366	901	332	38	238	117	113	3.8
343	38	107	102	73	12	8	3										1.3
1		1															1.0
7		1	1	4	1												1.6
1						1											3.0
_						_											3.0
77	3	20	23	21	7	3											1.5
1		1															1.0
1			1														1.5
71	1	38	23	4	2	2		1									1.2
1	1	1	-3	'	_	_		_									1.0
5		2	1	2													1.4
23		2	8	9		3			1								1.8
1								1									4.0
1								1									4.0
2		1								1							2.9
11		5	6														1.1
																	4.5
2		1		1													1.5
1			1														1.5
1											1						10.0
1				1													2.0
23 3		1 1	3	2 2	2		2	1	1	1	7	3					5.4 1.6
2		-	-	2													1.8
																	1.0
11		1	2	3	1	1	1			2							2.5
1		1															1.0
5			1	1		1				1		1					5.2
1					1												2.4

Includes Additional Sentence Imposed Page 16 of 18

	GRA	AND TOTALS
	\	/IOLATIONS
		ATTEMPTS
Compiled Laws	Offense N	Max. Penalty
750.74	Arson - Personal Property,	4
730.74	Over \$50	ATTEMPTS
750.741C1	Arson - Personal Property,	5
750.74101	\$1K - <\$20K	ATTEMPTS
750.751	Fourth Degree Arson	5
730.731	Touritr Degree 7113011	ATTEMPTS
750.771D1	Arson - Preparation to Burn	10
	Property, \$20K or More	ATTEMPTS
750.814	Domestic Violence -	2
	3rd Offense	ATTEMPTS
750.81A3	Domestic Violence,	2
	Aggravated - 2nd Offense	ATTEMPTS
750.81D1	Police Officer - Assault/	2
	Resist/Obstruct	ATTEMPTS
750.81D2	Police Officer - Assault/Resis	st/ 4
	Obstruct, Causing Injury	ATTEMPTS
750.81D3	Police Officer - Assault/Resis	st/ 15
	Obstruct, Serious Impairment	t ATTEMPTS
750.82	Felonious Assault	4
		ATTEMPTS
750.83	Assault w/ Intent to Murder	LIFE
		ATTEMPTS
750.84	Assault w/ Intent to do Grea	
	Bodily Harm Less Than Murde	er ATTEMPTS
750.841B	Assault by Strangulation	10
		ATTEMPTS
750.85	Torture	LIFE
		ATTEMPTS
750.86	Assault w/ Intent to Maim	10
		ATTEMPTS
750.87	Assault w/ Intent to Commit	
750.00	Felony	ATTEMPTS
750.88	Assault w/ Intent to Rob	15
750.00	While Unarmed	ATTEMPTS
750.89	Assault w/ Intent to Rob	LIFE ATTEMPTS
	While Armed	ALIEMPIS

TOTAL*	.5	1	1.5	2	2.5	3	3.5	4	4.5	5	10	15	20	25	>25	LIFE	AVG
				-													-
10,246				2,293		766	215	328	167	366	901	332	38	238	117	113	3.7
9,884	185 38	107		2,220	545 12	758 8	212	328	167	366	901	332	38	238	117	113	3.8
343	38	107	102	73	12	8	3										1.3
3		1	1								1						2.9
3			3														1.5
2		1	1														1.1
2								1				1					8.1
												1					
122	2	32	39	29	7	5	5	2		1							1.6
2			1	1													1.5
8		1	4	3													1.5
189	2	39	103	31	7	5		2									1.4
1			1														1.2
29	2	8	10	5	2	2											1.4
3				1				1			1						4.4
3											1						4.4
211	7	37	62	75	15	11		3		1							1.6
11		2	7	2													1.2
110			1	1	1	1		1	3	2	33	29	1	21	13	3	15.2
244	4	22	20	49	21	33	14	18	1	23	34	4			1		3.5
14	•	2	2	5	3		2		_			•			_		2.0
18			2	5	2	1	1	3		1	3						3.1
8		2	1	4	1												1.6
8											1	5			2		16.5
1						1											3.0
1							1										3.2
11				4	1	1		1	1	1	2						3.4
1			1														1.5
41			1	1	4		3	1	4	7	7	6	4	2	1		8.6

Includes Additional Sentence Imposed Page 17 of 18

	GRA	ND TOTALS
	V	IOLATIONS
		ATTEMPTS
Compiled Laws	Offense M	lax. Penalty
750.90DA	Pregnant Indiv Oper. Under	r 15
750.90DA	Infl., Miscarriage/Stillbirth	ATTEMPTS
750.91	Homicide - Attempted	LIFE
730.31	Murder	ATTEMPTS
752.1084	Organized Retail Crime	5
		ATTEMPTS
752.7973D	Computers - Use to Commit	7
	Crime Max 4 yrs - <10 yrs	ATTEMPTS
752.7973F	Computers - Use to Commit	20
	Crime Max 20 yrs or More	ATTEMPTS
752.811A	Breaking & Entering - Coin	3
	Operated Device	ATTEMPTS
752.861	Weapons - Firearms, Careles	
	Use Cause Injury/Death	ATTEMPTS
767.61A	Offense by Sexually	LIFE
	Delinquent	ATTEMPTS
767A.91B	Prosecutor's Investigative	LIFE
	Subpoena - Perjury	ATTEMPTS
769.12	Habitual Offender - 4th Offen	
		ATTEMPTS
800.263A2	Prisons - Possession/Use of	5 ATTEMPTO
000 2011	a Cellphone	ATTEMPTS
800.2811	Prisons - Furnish Contraband	5 ATTEMPTS
800.2813	to Prisoner in Prison	
800.2813	Prisons - Bring Contraband	5 ATTEMPTS
800.2814	Into Prison Prisons - Prisoner	5
000.2014	Possessing Contraband	ATTEMPTS
800.2833	Prisons - Bring Weapon into	5
000.2033	Thisons - Dring Weapon IIIto	ATTEMPTS
800.2834	Prisons - Prisoner Possessing	5
	Weapon	ATTEMPTS
800.283A	Prisons - Furnish Cellphone	5
	to Prisoner	ATTEMPTS
801.2622	Jails - Prisoner Possess	5
	Weapon	ATTEMPTS

TOTAL*	.5	1	1.5	2	2.5	3	3.5	4	4.5	5	10	15	20	25	>25	LIFE	AVG
10,246	_	_	-	2,293	557	766	215	328	167	366	901	332	38	238	117	113	3.7
9,884				2,220	545	758	212	328	167	366	901	332	38	238	117	113	3.8
343	38	107			12	8	3	320	107	300	301	332	50	250	117	113	1.3
3 13		107	102														1.5
1												1					10.4
																	10
1												1					15.0
5	1	2	1		1												1.2
20		1	1	6	2	3	1		1	4		1					3.2
20		_	-		-	5	_		-								3.2
1								1									4.0
3	1			2													1.5
1						1											2.7
						-											
1				1													2.0
4					1			1		1		1					6.0
2																2	
																_	
1		1															1.0
2		1	1														1.2
5		4	1														1.1
3	1	2	1	1													1.0
1	1		1														1.2 1.1
21		6	8	5		1	1										1.5
10	3	6	1														.8
1		1															1.0
100	2 10	17 15	44 5	27	4	2		1		3							1.5
30	10	15	5	1													.8 1.6
																	1.0
2			2														1.5

Includes Additional Sentence Imposed Page 18 of 18

	G	RAND TOTALS
		VIOLATIONS
		ATTEMPTS
Compiled Law	s Offense	Max. Penalty
801.262A2	Jails - Prisoner Possessing a Cell Phone	5 ATTEMPTS
801.2631	Jails - Furnish Contraband to Prisoner	5 ATTEMPTS
801.2632	Jails - Prisoner Possessing Contraband	5 ATTEMPTS

TOTAL*	.5	1	1.5	2	2.5	3	3.5	4	4.5	5	10	15	20	25	>25	LIFE	AVG
10,246	223	1,473	2,100	2,293	557	766	215	328	167	366	901	332	38	238	117	113	3.7
9,884	185	1,366	1,998	2,220	545	758	212	328	167	366	901	332	38	238	117	113	3.8
343	38	107	102	73	12	8	3										1.3
2				2													2.0
4		1	1	1					1								2.1
12		2	6	3		1											1.5
1			1														1.1

NOTES: Be sure to check for related offense codes when examining a particular type of crime. They may or may not be in sequential order or even on the same page.

Largest minimum term is reported.

When minimum terms exceed maximum penalties, that may be due to anomalies in criminal justice practices, habitualized offenses, database errors, etc. Each minimum term category is rounded up from the preceding category (for example, the ten-year category includes all minimums longer than five years up to exactly ten years).

Minimum term averages are based on raw data (with life sentences excluded from the calculations).

 $\overset{\textstyle \raisebox{-.4ex}{$\raisebox{5pt}{$\bowtie$}}}{\overset{\textstyle \raisebox{-.4ex}{\rightarrowtail}}{\hookrightarrow}} Source: Corrections Management Information System (CMIS)$

^{*} Sentences with Insufficient Information = 19.

B2a 2013 Commitments by Minimum Term Distribution — Non-Assaultive Offenses Includes Additional Sentence Imposed

Page 1 of 8

	GRAN	ND TOTALS
		OLATIONS
	V	ATTEMPTS
C:	Official Market	
Compiled Law	us Offense Ma	ax. Penalty
28.2931	State ID Card -	5
	False Application	ATTEMPTS
28.2951B-A	State ID Card - Alter/Forge/Use	
	Commit Felony or Misdemeanor	
28.729	Sex Offender - Fail to Register	4
		ATTEMPTS
28.7291A	Sex Offender - Fail to Register	4
		ATTEMPTS
28.7291B	Sex Offender - Fail to Register,	
20.7201.0	2nd Offense	ATTEMPTS
28.7291C	Sex Offender - Fail to Register,	
20.7202	3rd Offense	ATTEMPTS
28.7292	Sex Offenders - Failure to	MISD ATTEMPTS
205.4282	Comply w/Duties Tobacco Products Tax Act	5
205.4282	Violation Felony	ATTEMPTS
257.233A6	Motor Vehicles - Odometer	5
237.233A0	Tampering	ATTEMPTS
257.254	Motor Vehicle Code - Intent to	10
257.254	Pass False Title	ATTEMPTS
257.257	License Documents/Plates -	5
207.207	Forgery	ATTEMPTS
257.6256D	Operating Vehicle Intoxicated,	5
	Contr. Sub 3rd Offense	ATTEMPTS
257.6257A2	Operating Vehicle Intoxicated, w	·/ 5
	Occupant <16 - 2nd+ Offense	ATTEMPTS
257.903	Motor Vehicle Code, False	5
	Certification	ATTEMPTS
400.601-B	Fraud - Welfare, Over \$500	4
		ATTEMPTS
400.602-B	Fraud - Welfare, Failure to	4
	Inform, Over \$500	ATTEMPTS
445.4332	Buy/Sell Stolen Non Ferrous	5
	Metals - 1st Offense	ATTEMPTS
445.65	Identity Theft	5
		ATTEMPTS

TOTAL	.5	1	1.5	2	2.5	3	3.5	4	4.5	5	10	15	20	25	>25	LIFE	AVG
4,560	132		1,189		242	278	68	117	16	110	86	13	1	1		2	1.9
4,405	111		1,140		238	277	68	117	16	110	86	13	1	1		2	1.9
155	21	57	49		4	1											1.1
1		1															1.0
1		1															1.0
91	3	32	41	14	1												1.2
2			1	1													1.7
1		1															.6
14	1	3	3	5		1		1									1.6
3		1		1	1												1.7
26		13	11	2													1.1
1				1													1.9
1			1														1.2
3		1	1							1							2.4
3			2		1												1.6
542	20	126	183	133	25	34	8	12			1						1.6
7		1	3	2						1							2.0
2		1	1														1.2
1				1													1.9
2	1		1														.8
5		1	1	3													1.7
51	3	13	14	15	3	3											1.4

B2a 2013 Commitments by Minimum Term Distribution — Non-Assaultive Offenses Includes Additional Sentence Imposed

Page 2 of 8

	GRA	AND TOTALS
	\	/IOLATIONS
		ATTEMPTS
Compiled Lav	vs Offense N	1ax. Penalty
445.65A	Identity Theft - Second	10
443.03A	Offense	ATTEMPTS
445.65B	Identity Theft - Third Offense	15
		ATTEMPTS
445.67	Identity Theft - Obtain/Possess	s/ 5
	Transfer ID w/ Intent	ATTEMPTS
500.45112	Insurance Fraud -	10
	Conspiracies	ATTEMPTS
750.110	Breaking & Entering - Bldg.	15
	w/ Intent	ATTEMPTS
750.110A3	Home Invasion - 2nd Degree	15
		ATTEMPTS
750.110A4	Home Invasion - 3rd Degree	5
		ATTEMPTS
750.111	Breaking & Entering - Entry	5
	w/o Breaking, w/ Intent	ATTEMPTS
750.116	Burglar's Tools - Possess	10
	_	ATTEMPTS
750.1227A	Witness - Bribe/Intimidate/	4
	Interfere	ATTEMPTS
750.1313C	Check - Non-Sufficient Funds	, 2
	\$500 or more	ATTEMPTS
750.131A1	Check - No Account	2
		ATTEMPTS
750.131A2	Check - Non-Sufficient Funds	, 2
	Three w/in 10 days	ATTEMPTS
750.147B	Ethnic Intimidation	2
		ATTEMPTS
750.157N1	Financial Transaction Device	- 4
	Steal/Retain w/o Consent	ATTEMPTS
750.157N2	Financial Transaction Device	- 4
	Possess Fraudulent One	ATTEMPTS
750.157P	Financial Transaction Device	- 4
	Possess w/ Intent to Use/Sell	ATTEMPTS
750.157Q	Financial Transaction Device	
-	Illegal Sale/Use	ATTEMPTS
750.157Q	Financial Transaction Device - Illegal Sale/Use	

TOTAL	.5	1	1.5	2	2.5	3	3.5	4	4.5	5	10	15	20	25	>25	LIFE	AVG
4,560	132		_	1,411	242	278	68	117	16	110	86	13	1	1		2	1.9
4,405	111			1,388	238	277	68	117	16	110	86	13	1	1		2	1.9
155	21	57	49		4	1	00	11/	10	110	80	13	1	1			1.1
133	21	57	49	23	4	1											1.1
_											-						
2		1		1													1.3
1				1													2.0
3			2	1													1.6
			~														
1			1														1.5
338	4	44	74	106	38	39	10	10	1	6	6						2.0
25	1	8	11	4	1												1.2
581	4	32	70	172	52	78	24	49	8	34	50	8					3.0
23		4	8	9	1	1											1.5
79		11	33	25	4	3	1	2									1.6
32	6	8	6	7	2	1		2									1.7 1.4
1	U		ľ	1													1.7
26	1	9	10	5							1						1.4
9		4	2	1	1						1						2.2
2	1			1													1.2
9			7	1	1												1.4
1		1															1.0
1		1															1.0
42	1	14	17	9	1												1.3
42	T	14	''	9	1												1.0
1		1															1.0
			_														4.5
5			2	2		1											1.8
14		6	4	3	1												1.3

Page 3 of 8

	GRA	ND TOTALS
	V	IOLATIONS
		ATTEMPTS
Compiled Lav	vs Offense M	ax. Penalty
750.157V	Financial Transaction Device -	4
/30.13/	False ID	ATTEMPTS
750.157W1C	1Financial Trans. Device-Fraud	5
	Withdraw/Transfer, \$1K - <\$20H	< ATTEMPTS
750.159I1	Criminal Enterprise - Conduct	20 ATTEMPTS
750.159I2	Criminal Enterprise -	20
750.15912		ATTEMPTS
750.159I3	Acquire/Maintain	
/50.15913	Criminal Enterprise -	20 ATTEMPTS
750.165	Racketeering Proceeds	
750.165	Child Support - Fail to Pay	4 ATTEMPTS
750.1744A	Embezzle - Agent or Trustee,	5
	\$1K - <\$20K	ATTEMPTS
750.1745A	Embezzle - Agent or Trustee,	10
	\$20K - <\$50K	ATTEMPTS
750.1746	Embezzle - \$50K - <\$100K	15
		ATTEMPTS
750.1747	Embezzlement - \$100K or	15
	More	ATTEMPTS
750.174A4A	Embezzlement-From Vulnerable	e 5
	Adult, \$1K - <\$20K	ATTEMPTS
750.180	Embezzle - Financial	20
	Institutions	ATTEMPTS
750.186A	Escape - Juvenile Facility	4
		ATTEMPTS
750.193	Escape - Prison	5
		ATTEMPTS
750.1952	Escape - From Felony Jail	4
	Sentence	ATTEMPTS
750.1971	Escape - Awaiting Trial for	2
	Misdemeanor	ATTEMPTS
750.1972	Escape - Awaiting Trial for	4
	Felony	ATTEMPTS
750.199A	Bond - Abscond or Forfeit	4
		ATTEMPTS

TOTAL	.5	1	1.5	2	2.5	3	3.5	4	4.5	5	10	15	20	25	>25	LIFE	AVG
															723		
4,560	132			1,411	242	278	68	117	16	110	86	13	1	1		2	1.9
4,405	111			1,388		277	68	117	16	110	86	13	1	1		2	1.9
155	21	57	49	23	4	1											1.1
2				1		1											2.4
1			1														1.3
22			2	3	1	3	1	1	2	2	5	1	1				5.0
1			1														1.2
2								1			1						4.9
1												1					12.0
1												1					12.0
63	2	16	24	15	2	3		1									1.5
1		10	1	13	_			_									1.3
13		2	5	5	1												1.6
3	1	1	1		_												.7
3						1		1			1						4.3
1			1														1.5
6		1		3	1		1										2.0
14			2	2	4	4			1			1					3.1
5		1	1	3													1.6
										-							F 0
1										1							5.0
3			2	1													1.4
1		1	-	-													.8
3				1	2												2.2
					-												
1			1														1.5
1			1														1.1
4		1		1		2											2.1
11		1	5	4		1											1.6

Page 4 of 8

	GRAI	ND TOTALS
	V	IOLATIONS
		ATTEMPTS
Compiled Lav	vs Offense M	ax. Penalty
750.2153	Impersonate Peace Officer to	4
750.2155	Commit Crime	ATTEMPTS
750.2184A	False Pretenses - \$1K - <\$20k	5
		ATTEMPTS
750.2184B	False Pretenses - \$200 - <\$1K	
	2nd+ Offense	ATTEMPTS
750.2185A	False Pretenses - \$20K or Mor	
		ATTEMPTS
750.2241-A	Weapons - Dangerous Weapor	
	Misc.	ATTEMPTS
750.224A	Weapons - Taser, Possession	4
	or Sale Taser	ATTEMPTS
750.224B	Weapons - Firearms, Short-	5
	Barrel Shotgun/Rifle	ATTEMPTS
750.224F	Weapons - Firearms,	5
750 006	Possession by Felon	ATTEMPTS
750.226	Weapons - Dangerous Weapon,	5 ATTEMPTS
750 227	Carry w/ Unlawful Intent	
750.227	Weapons - Carry Concealed	5 ATTEMPTS
7E0 227D A	Wasana Falani Financi	-
750.227B-A	Weapons - Felony Firearm	2 ATTEMPTS
750.227B-B	Wannana Falany Finanga	ATTLMF13
/50.22/b-b	Weapons - Felony Firearm - 2nd Offense	ATTEMPTS
750.227B-C	Weapons - Felony Firearm -	10
/30.22/b-C	3rd Offense	ATTEMPTS
750.248	Forgery	14
750.240	rorgery	ATTEMPTS
750.248A	Financial Transaction Device -	4
	Utter & Publish	ATTEMPTS
750.249	Utter & Publish	14
		ATTEMPTS
750.253	Utter & Publish - Counterfeit	5
	Bills/Notes	ATTEMPTS
750.255	Counterfeiting - Possess Tools	10
		ATTEMPTS

TOTAL	.5	1	1.5	2	2.5	3	3.5	4	4.5	5	10	15	20	25	>25	LIFE	AVG
4,560	132	894	1,189	1 411	242	278	68	117	16	110	86	13	1	1		2	1.9
4,405	111		1,140		238	277	68	117	16	110	86	13	1	1		2	1.9
155	21	57	49		4	1											1.1
1	1																.4
30	1	5	13	7		2		2									1.6
																	2.0
1				1													2.0
5		1		1		1	1	1									2.6
1		1															1.0
1			1														1.5
			-														4.5
1			1														1.5
6		2	2	1				1									1.8
			_					_									
206	9	61	45	41	10	17	12	8			3						1.7
1		1															.9
13	1	1	4	4	2	1											1.7
112	2	31	29	29	5	6	5	3			2						1.7
5	2	1	2								_						.7
397				397													2.0
50				1						49							4.9
3				1							2						7.3
											_						
23		2	8	5	2	3			1	1				1			2.8
1					1												2.5
1			1														1.5
145	7	35	48	34	10	7		2			2						1.6
5	2	2	1		-			-			_						.8
3		1	1	1													1.5
1		1															1.0

Page 5 of 8

GRAND TOTALS VIOLATIONS ATTEMPTS			
VIOLATIONS ATTEMPTS			
ATTEMPTS Compiled Laws Offense Max. Penalty 750.261 Counterfeiting - Coins/Possess 10 Less than 5 ATTEMPTS 750.3562A Larceny - \$20K or More 10 ATTEMPTS 5 750.3563A Larceny - \$1K - <\$20K		GRAI	ND TOTALS
Compiled Laws Offense Max. Penalty 750.261 Counterfeiting - Coins/Possess 10 Less than 5 ATTEMPTS 750.3562A Larceny - \$20K or More 10 ATTEMPTS 5 750.3563A Larceny - \$1K - <\$20K		V	IOLATIONS
Compiled Laws Offense Max. Penalty 750.261 Counterfeiting - Coins/Possess 10 Less than 5 ATTEMPTS 750.3562A Larceny - \$20K or More 10 ATTEMPTS 5 750.3563A Larceny - \$1K - <\$20K			ATTEMPTS
750.261 Counterfeiting - Coins/Possess ATTEMPTS 750.3562A Larceny - \$20K or More 10 ATTEMPTS 750.3563A Larceny - \$1K - <\$20K	Compiled Law	rs Offense M	
Less than 5 ATTEMPTS 750.3562A Larceny - \$20K or More 10 750.3563A Larceny - \$1K - <\$20K			
750.3562A Larceny - \$20K or More 10 750.3563A Larceny - \$1K - <\$20K	750.201		
ATTEMPTS 750.3563A Larceny - \$1K - <\$20K	750 35624		
ATTEMPTS 750.3563B Larceny - \$200 - <\$1K - 2nd + Offense	750.550ZA	•	
750.3563B Larceny - \$200 - <\$1K - 2nd + Offense 5 ATTEMPTS 750.356A Larceny - From Motor Vehicle 10 ATTEMPTS 750.356A1 Larceny - From Motor Vehicle 5 ATTEMPTS 750.356A2C1 Breaking & Entering-Vehicle/Semi-Trailer - 5 /House Trailer, \$1K - <\$20K ATTEMPTS	750.3563A	Larceny - \$1K - <\$20K	_
2nd + Offense ATTEMPTS 750.356A Larceny - From Motor Vehicle 10 750.356A1 Larceny - From Motor Vehicle 5 750.356A2C1 Breaking & Entering-Vehicle/Semi-Trailer 5 750.356A2C1 Breaking & Entering-Vehicle/Semi-Trailer 5 750.356A3 Breaking & Entering-Vehicle Semi-Trailer 5 750.356A3 Breaking & Entering-Vehicle Semi-Trailer 5 750.356C Retail Fraud - 1st Degree 5 750.357 Larceny from Person 10 ATTEMPTS 10 ATTEMPTS 750.357B Weapons - Firearms - Larceny 5 Larceny ATTEMPTS 750.360 Larceny in Building 4 ATTEMPTS 4 750.3622A Larceny by Conversion, SIK - <\$20K			ATTEMPTS
750.356A Larceny - From Motor Vehicle 10 750.356A1 Larceny - From Motor Vehicle 5 750.356A2C1 Breaking & Entering-Vehicle/Semi-Trailer 5 750.356A2C1 Breaking & Entering-Vehicle/Semi-Trailer 5 750.356A3 Breaking & Entering-Vehicle Semi-Trailer 5 750.356A3 Breaking & Entering-Vehicle Semi-Trailer 5 750.356C Retail Fraud - 1st Degree ATTEMPTS 750.357 Larceny from Person 10 ATTEMPTS ATTEMPTS 750.357B Weapons - Firearms - Larceny 5 Larceny ATTEMPTS 750.360 Larceny in Building 4 ATTEMPTS ATTEMPTS 750.3622A Larceny by Conversion, St < \$20K or More	750.3563B		
ATTEMPTS 750.356A1 Larceny - From Motor Vehicle 5 750.356A2C1 Breaking & Entering-Vehicle/Semi-Trailer 5 /House Trailer, \$1K - <\$20K			ATTEMPTS
ATTEMPTS 750.356A2C1 Breaking & Entering-Vehicle/Semi-Trailer 5 /House Trailer, \$1K - <\$20K ATTEMPTS 750.356A3 Breaking & Entering-Vehicle Semi-Trailer 5 /House Trailer, w/ Damage ATTEMPTS 750.356C Retail Fraud - 1st Degree 5 ATTEMPTS 750.357 Larceny from Person 10 ATTEMPTS 750.357B Weapons - Firearms - 5 Larceny ATTEMPTS 750.360 Larceny in Building 4 ATTEMPTS 4 ATTEMPTS 750.3622A Larceny by Conversion, 10 \$20K or More ATTEMPTS 750.3623A Larceny by Conversion, 5 ATTEMPTS 750.3623B Larceny by Conversion, 5 ATTEMPTS 750.3623A Larceny by Conversion, 5 ATTEMPTS 750.362A2A Fail to Return Rented 10 Property, \$20K or More ATTEMPTS 750.362A3A Fail to Return Rented 5 Property, \$1K - <\$20K ATTEMPTS 750.3633A Larceny by False Personation, 5 ATTE	750.356A	Larceny - From Motor Vehicle	
750.356A2C1 Breaking & Entering-Vehicle/Semi-Trailer 5 /House Trailer, \$1K - <\$20K	750.356A1	Larceny - From Motor Vehicle	5
/House Trailer, \$1K - <\$20K ATTEMPTS 750.356A3 Breaking & Entering-Vehicle Semi-Trailer 5 /House Trailer, w/ Damage ATTEMPTS 750.356C Retail Fraud - 1st Degree 5 ATTEMPTS 750.357 Larceny from Person 10 ATTEMPTS 750.357B Weapons - Firearms - 5 Larceny 5 ATTEMPTS 750.360 Larceny in Building 4 ATTEMPTS 750.3622A Larceny by Conversion, 520K or More ATTEMPTS 750.3623A Larceny by Conversion, 51K - <\$20K			ATTEMPTS
750.356A3 Breaking & Entering-Vehicle Semi-Trailer 5 /House Trailer, w/ Damage ATTEMPTS 750.356C Retail Fraud - 1st Degree 5 ATTEMPTS 750.357 Larceny from Person 10 ATTEMPTS 750.357B Weapons - Firearms - 5 Larceny ATTEMPTS 750.360 Larceny in Building 4 ATTEMPTS 750.3622A Larceny by Conversion, 10 \$20K or More ATTEMPTS 750.3623A Larceny by Conversion, 5 \$1K - <\$20K ATTEMPTS 750.3623B Larceny by Conversion, 5 \$200 - <\$1K - 2nd + Offense ATTEMPTS 750.362A2A Fail to Return Rented 10 Property, \$20K or More ATTEMPTS 750.362A3A Fail to Return Rented 5 Property, \$1K - <\$20K ATTEMPTS 750.3633A Larceny by False Personation, 5	750.356A2C1	Breaking & Entering-Vehicle/Sem	ni-Trailer 5
/House Trailer, w/ Damage ATTEMPTS 750.356C Retail Fraud - 1st Degree 5 750.357 Larceny from Person 10 ATTEMPTS 5 750.357B Weapons - Firearms - 5 Larceny ATTEMPTS 750.360 Larceny in Building 4 ATTEMPTS 750.3622A Larceny by Conversion, 10 \$20K or More ATTEMPTS 750.3623A Larceny by Conversion, 5 \$1K - <\$20K		/House Trailer, \$1K - <\$20K	ATTEMPTS
750.356C Retail Fraud - 1st Degree 5 ATTEMPTS 750.357 Larceny from Person 10 ATTEMPTS 750.357B Weapons - Firearms - 5 Larceny ATTEMPTS 750.360 Larceny in Building 4 ATTEMPTS 750.3622A Larceny by Conversion, 10 \$20K or More ATTEMPTS 750.3623A Larceny by Conversion, 5 \$1K - <\$20K ATTEMPTS 750.3623B Larceny by Conversion, 5 \$200 - <\$1K - 2nd + Offense ATTEMPTS 750.362A2A Fail to Return Rented 10 Property, \$20K or More ATTEMPTS 750.362A3A Fail to Return Rented 5 Property, \$1K - <\$20K ATTEMPTS 750.3633A Larceny by False Personation, 5	750.356A3	Breaking & Entering-Vehicle Sem	ni-Trailer 5
ATTEMPTS 750.357 Larceny from Person 10 ATTEMPTS 10 750.357B Weapons - Firearms - 5 Larceny ATTEMPTS 750.360 Larceny in Building 4 ATTEMPTS 4 750.3622A Larceny by Conversion, 10 \$20K or More ATTEMPTS 750.3623A Larceny by Conversion, 5 \$1K - <\$20K		/House Trailer, w/ Damage	ATTEMPTS
750.357 Larceny from Person 10 ATTEMPTS 750.357B Weapons - Firearms - 5 Larceny ATTEMPTS 750.360 Larceny in Building 4 ATTEMPTS 4 750.3622A Larceny by Conversion, 10 \$20K or More ATTEMPTS 750.3623A Larceny by Conversion, 5 \$1K - <\$20K	750.356C	Retail Fraud - 1st Degree	5
ATTEMPTS 750.357B Weapons - Firearms - Larceny 5 750.360 Larceny in Building 4 750.3622A Larceny by Conversion, \$20K or More 10 750.3623A Larceny by Conversion, \$1K - <\$20K			ATTEMPTS
750.357B Weapons - Firearms - Larceny 5 Larceny 750.360 Larceny in Building 4 ATTEMPTS 750.3622A Larceny by Conversion, \$10 \$20K or More ATTEMPTS 750.3623A Larceny by Conversion, \$5 \$1K - <\$20K	750.357	Larceny from Person	10
Larceny ATTEMPTS 750.360 Larceny in Building 4 ATTEMPTS 4 750.3622A Larceny by Conversion, \$20K or More 10 750.3623A Larceny by Conversion, \$1K - <\$20K			ATTEMPTS
750.360 Larceny in Building 4 ATTEMPTS ATTEMPTS 750.3622A Larceny by Conversion, \$20K or More ATTEMPTS 750.3623A Larceny by Conversion, \$5 k1K - <\$20K	750.357B	Weapons - Firearms -	5
750.360 Larceny in Building 4 ATTEMPTS ATTEMPTS 750.3622A Larceny by Conversion, \$20K or More ATTEMPTS 750.3623A Larceny by Conversion, \$5 k1K - <\$20K		Larceny	ATTEMPTS
ATTEMPTS 750.3622A Larceny by Conversion, s20K or More 10 ATTEMPTS 750.3623A Larceny by Conversion, s1K - <\$20K	750.360	Larceny in Building	4
\$20K or More ATTEMPTS 750.3623A Larceny by Conversion, \$1K - <\$20K		, ,	ATTEMPTS
\$20K or More ATTEMPTS 750.3623A Larceny by Conversion, \$1K - <\$20K	750.3622A	Larceny by Conversion,	10
750.3623A Larceny by Conversion, \$1K - <\$20K			ATTEMPTS
\$1K - <\$20K ATTEMPTS 750.3623B Larceny by Conversion, \$5 \$200 - <\$1K - 2nd + Offense	750.3623A		5
750.3623B Larceny by Conversion, 5 \$200 - <\$1K - 2nd + Offense ATTEMPTS 750.362A2A Fail to Return Rented 10 Property, \$20K or More ATTEMPTS 750.362A3A Fail to Return Rented 5 Property, \$1K - <\$20K ATTEMPTS 750.3633A Larceny by False Personation, 5			ATTEMPTS
\$200 - <\$1K - 2nd+ Offense ATTEMPTS 750.362A2A Fail to Return Rented 10 Property, \$20K or More ATTEMPTS 750.362A3A Fail to Return Rented 5 Property, \$1K - <\$20K ATTEMPTS 750.3633A Larceny by False Personation, 5	750.3623B		5
750.362A2A Fail to Return Rented 10 Property, \$20K or More ATTEMPTS 750.362A3A Fail to Return Rented 5 Property, \$1K - <\$20K ATTEMPTS 750.3633A Larceny by False Personation, 5			ATTEMPTS
750.362A3A Fail to Return Rented 5 Property, \$1K - <\$20K ATTEMPTS 750.3633A Larceny by False Personation, 5	750.362A2A		10
750.362A3A Fail to Return Rented 5 Property, \$1K - <\$20K ATTEMPTS 750.3633A Larceny by False Personation, 5		Property, \$20K or More	ATTEMPTS
Property, \$1K - <\$20K ATTEMPTS 750.3633A Larceny by False Personation, 5	750.362A3A		5
750.3633A Larceny by False Personation, 5		Property, \$1K - <\$20K	ATTEMPTS
	750.3633A		5
			ATTEMPTS

TOTAL	.5	1	1.5	2	2.5	3	3.5	4	4.5	5	10	15	20	25	>25	LIFE	AVG
4,560	132		1,189	-	242	278	68	117	16	110	86	13	1	1		2	1.9
4,405	111			1,388	238	277	68	117	16	110	86	13	1	1		2	1.9
155	21	57	49		4	1	00	11/	10	110		13	_	_			1.1
133	21	37	79	23		1											1.1
2		1	1														1.1
		1															
10		1	5	3		1											1.5
49	3	13	18	11	2	2											1.4
1			1														1.1
4		1		1		2											2.1
1		1															1.0
41	2	13	16	7	3												1.3
4	_	1	1	1	1												1.6
5		1		3	1												1.8
19		11	5	2		1											1.2
1			1	-		_											1.5
362	19	110	106	84	14	20	1	7		1							1.5
8	1	5	1	1													1.0
76	1	10	20	19	8	9		4		2	3						2.1
5		1	2	2													1.4
14		3	6	4		1											1.5
154	6	30	63	37	9	6				2	1						1.5
4		1	3														1.2
2		1						1									2.4
10		3	4	2	1												1.4
1				1													1.7
3		2	1														1.0
1				1													2.0
4		1	1	2													1.6
1			1														1.5

Page 6 of 8

	GRA	ND TOTALS
	\	IOLATIONS
	·	ATTEMPTS
Compiled Law	vs Offense M	lax. Penalty
•		,
/50.3//AIBI	Malicious Destruction Pers.	5 ATTEMPTS
750.3802A	Prop., \$1K - <\$20K Malicious Destruction of	10
730.360ZA	Bldg., \$20K or More	ATTEMPTS
750.3803A	Malicious Destruction of	5
	Bldg., \$1K - <\$20K	ATTEMPTS
750.3821C1	Mal. Destr. Trees/Shrubs/etc.	5
	\$1K - <\$20K	ATTEMPTS
750.383A	Malicious Destruction of	4
	Prop., Utility Prop.	ATTEMPTS
750.411A1B	False Report of Felony	4
		ATTEMPTS
750.411A3A	False Report/Threat of Bomb/	
	Harmful Device	ATTEMPTS
750.413	Motor Vehicle - Unlawful Drive	
===	Away	ATTEMPTS
750.414	Motor Vehicle - Unlawful Use	2 ATTEMPTS
750.422-A	Davison Casset Duage diag	
/50.422-A	Perjury - Court Proceeding,	LIFE ATTEMPTS
750.422-B	Capital Crime Perjury - Court Proceeding	15
730.422-0	reijuly - Court Froceeding	ATTEMPTS
750.451-D	Prostitution - 3rd+ Offense	2
, 501.151.2		ATTEMPTS
750.4792C2	Lying to Peace Officer - 4 Yea	r 2
	or More Crime Investigation	ATTEMPTS
750.4792D2	Lying to Peace Officer -	4
	Violent Crime Investigation	ATTEMPTS
750.483A6B	Tamper w/ Evidence-Criminal	10
	Case Max >10 yr Term	ATTEMPTS
750.49-B	Animals - Attend Fight	4
		ATTEMPTS
750.49-C	Animals - Fighting, Possess	4
	Equipment	ATTEMPTS
750.505-A	Obstruction of Justice	5
		ATTEMPTS

TOTAL	.5	1	1.5	2	2.5	3	3.5	4	4.5	5	10	15	20	25	>25	LIFE	AVG
4,560	132	894	1,189	1,411	242	278	68	117	16	110	86	13	1	1		2	1.9
4,405	111		1,140		238	277	68	117	16	110	86	13	1	1		2	1.9
155	21	57	49	23	4	1											1.1
17	1	2	6	6	1	1											1.6
2	1		2	1													1.5 .7
																	./
10		3	6	1													1.2
1				1													1.9
2	1		1														.9
8		2	3	2				1									1.7
1 2			1	1													1.1
103	1	27	37	23	9	4		1			1						1.5
4		1	2	1		-											1.3
18		4	11	2		1											1.3
4				1	1			1			1						4.6
6		1	1	3							1						2.4
5		3	2														1.0
1			1														1.3
2				2													1.9
2																	1.9
2											2						7.1
1				1													1.9
1		1															1.0
1				1													1.9
4			3								1						2.4

Page 7 of 8

		GF	RAND TOTALS
			VIOLATIONS
			ATTEMPTS
Со	mpiled Lav	ws Offense	Max. Penalty
750	0.505-B	Accessory After the Fact to	5
		Felony	ATTEMPTS
75	0.505-C	Common Law Offenses	5
			ATTEMPTS
75	0.50B	Animals - Kill/Torture	4
			ATTEMPTS
75	0.535-A	Stolen Prop Receive &	5
		Conceal, >\$100 (Obsolete)	ATTEMPTS
750	0.5352A	Stolen Prop Receive &	10
		Conceal, \$20K or More	ATTEMPTS
750	0.5352B	Stolen PropReceive & Conce	
		\$1K - <\$20K - 3rd+ Offense	
750	0.5353A	Stolen Prop Receive &	5
75	0 50505	Conceal, \$1K - <\$20K	ATTEMPTS
/50	0.5353B	Stolen PropReceive & Conce	
75	0.5357	\$200 - <\$1K - 2nd+ Offens	
/50	0.535/	Stolen Prop Receive &	5 ATTEMPTS
75	0.535A2	Conceal, Motor Vehicle	
/50	U.535A2	Motor Vehicles - Operate Chop Shop	10 ATTEMPTS
75	0.535B	Weapons - Firearms,	10
/ 5	0.3330	Receive & Conceal	ATTEMPTS
75	0.5405A	Interfere w/ Electronic	2
/ 5	0.5405A	Communications	ATTEMPTS
750	0.543M	Terrorism - False Report or	20
, 5	015 1511	Threat	ATTEMPTS
75	2.1084	Organized Retail Crime	5
		g	ATTEMPTS
75	2.7973D	Computers - Use to Commit	. 7
		Crime Max 4 yrs - <10 yrs	ATTEMPTS
75	2.7973F	Computers - Use to Commit	20
		Crime Max 20 yrs or More	ATTEMPTS
75	2.811A	Breaking & Entering - Coin	3
		Operated Device	ATTEMPTS
76	7A.91B	Prosecutor's Investigative	LIFE
		Subpoena - Perjury	ATTEMPTS

TOTAL	.5	1	1.5	2	2.5	3	3.5	4	4.5	5	10	15	20	25	>25	LIFE	AVG
4,560	132	894	1,189	1.411	242	278	68	117	16	110	86	13	1	1		2	1.9
4,405	111		1,140		238	277	68	117	16	110	86	13	1	1		2	1.9
155	21	57	49		4	1											1.1
13		1		5		1	2	1		2	1						3.0
1			1														1.3
3			2	1													1.6
1		1															1.0
7		1	1	4	1												1.6
1						1											3.0
77	3	20	23	21	7	3											1.5
1		1															1.0
1			1														1.5
71	1	38	23	4	2	2		1									1.2
1 5		1 2	1	2													1.0
		_		-													
23		2	8	9		3			1								1.8
11		5	6														1.1
1			1														1.5
5	1	2	1		1												1.2
20		1	1	6	2	3	1		1	4		1					3.2
1								1									4.0
3	1			2													1.5
4					1			1		1		1					6.0

Page 8 of 8

				TOT	۱. L.	5 1	1.5	2	2.5	3	3.5	4	4.5	5	10	15	20	25	>25	LIFE	AVG
		GRA	AND TOTALS	4,5	0 132	894	1,189	1,411	242	278	68	117	16	110	86	13	1	1		2	1.9
		\	/IOLATIONS	4,4		1	1 '	1,388	238	277	68	117	16	110	86	13	1	1		2	1.9
		· ·	ATTEMPTS	1			1 '	1 '	4	1		/	10	110		13		1			1.1
	Compiled Lav	ws Offense M	lax. Penalty	1	5 2.	. 3/	79	23	~												11
	769.12	Habitual Offender -	LIFE		2		-													2	
	709.12	4th Offense			4																1
	800.263A2		ATTEMPTS 5		1	1	-														1.0
	800.263A2	Prisons - Possession/Use	~		1 2	1	1														1.0
	800.2811	of a Cellphone Prisons - Furnish Contraband	ATTEMPTS 5		5	1 4	1 1														1.2
	800.2811	to Prisoner in Prison	٦			1 '	_														
	800.2813		ATTEMPTS 5		2	2		_													1.0
	800.2813	Prisons - Bring Contraband Into Prison	~		3	L	1 1	1													1.2
	800.2814		ATTEMPTS 5		21	-	_	5		1	1										1.1
	800.2814	Prisons - Prisoner Possessing Contraband	٠ ا			6 6	1	5		1	1										
	800,2833		ATTEMPTS 5			1															1.0
	800.2833	Prisons - Bring Weapon into	٦		1	1 1															1.0
,	000 2024	Duineau Duineau Decembries	ATTEMPTS 5		0	17	14	27	4	2		1		3							1.5
	800.2834	Prisons - Prisoner Possessing	٠ ا			2 17	1	I .	4	2		1		3							1.5
ر	800,283A	Weapon	ATTEMPTS 5		30 1) 15	5	1													.8 1.6
2	800.283A	Prisons - Furnish Cellphone to Prisoner	٠ ا		1			1													1.6
	801.2622	Jails - Prisoner Possess	ATTEMPTS 5		_	_	<u> </u>														1.5
	801.2622				2		2														1.5
	801.262A2	Weapon	ATTEMPTS 5		_	_	-	_													2.0
	801.262A2	Jails - Prisoner Possessing	~ I		2			2													2.0
	001 2621	a Cell Phone	ATTEMPTS		4	-	-						- 1								2 1
	801.2631	Jails - Furnish Contraband	5		4	1	1	1					1								2.1
	001 2622	to Prisoner	ATTEMPTS			+	<u> </u>			4											1.5
	801.2632	Jails - Prisoner Possessing	5		12	2	6	3		1											1.5
		Contraband	ATTEMPTS		1		1														1.1

NOTES: Be sure to check for related offense codes when examining a particular type of crime. They may or may not be in sequential order or even on the same page. Largest minimum term is reported.

When minimum terms exceed maximum penalties, that may be due to anomalies in criminal justice practices, habitualized offenses, database errors, etc.

Each minimum term category is rounded up from the preceding category (for example, the ten-year category includes all minimums longer than five years up to exactly ten years). Minimum term averages are based on raw data (with life sentences excluded from the calculations).

Page 1 of 2

	GRAN	ND TOTALS
	VI	OLATIONS
		ATTEMPTS
Compiled Laws	Offense Ma	ax. Penalty
333.17766C1	Contr. SubEphedrine/Pseudoep	hedrine 2
333.17700C1	Posses >12 grams	ATTEMPTS
333.73413	Contr. Sub Imitation Mfg/	2
	Distribution	ATTEMPTS
333.74012A1	Contr. Sub Del/Mfg 1,000+	LIFE
	Grams (Narc. or Cocaine)	ATTEMPTS
333.74012A2	Contr. Sub Del/Mfg 450 -	30
	999 Grams (Narc. or Cocaine)	ATTEMPTS
333.74012A3	Contr. Sub Del/Mfg 50 -	20
	449 Grams (Narc. or Cocaine)	ATTEMPTS
333.74012A4	Contr. Sub Del/Mfg Under	20
	50 Grams (Narc. or Cocaine)	ATTEMPTS
333.74012B-A	Contr. Sub Del/Mfg	7
	(Sched. 1-3), Except Marijuana	ATTEMPTS
333.74012B1	Contr. Sub Del/Mfg Meth/	20
	Ecstasy	ATTEMPTS
333.74012C-A	Contr. Sub Del/Mfg	4
	(Sched. 4)	ATTEMPTS
333.74012D2	Contr. Sub Del/Mfg 5 to	7
	<45 Kilograms Marijuana	ATTEMPTS
333.74012D3	Contr. Sub Del/Mfg	4
	Marijuana	ATTEMPTS
333.74012F	Prescription Forms - Del/	7
	Mfg/Intent	ATTEMPTS
333.7401C2A	Contr. Sub Operate/	10
	Maintain Lab	ATTEMPTS
333.7401C2B	Contr. Sub Operate/	20
	Maintain Lab Near Minor	ATTEMPTS
333.7401C2C	Contr. Sub Operate/Maintain	
	Lab Involving Hazardous Waste	
333.7401C2D	Contr. Sub Operate/Maintain	
	Lab Near Specified Places	ATTEMPTS
333.7401C2E	Contr. Sub Operate/Maintain	
	Lab Involving Firearm	ATTEMPTS
333.7401C2F	Contr. Sub Operate/	20
	Maintain Lab Involving Meth	ATTEMPTS

TOTAL	.5	1	1.5	2	2.5	3	3.5	4	4.5	5	10	15	20	25	>25	LIFE	AVG
1,371	54	264	315	283	75	156	21	39	33	28	93	7	1	1	1		2.3
1,323	45	238	310	275	75	156	21	39	33	28	93	7	1	1	1		2.3
48	9	26	5	8													1.0
1			1														1.3
5	1	1	1		2												1.5
5										1	2		1	1			11.6
2										1	1						7.5
1		1															1.0
45 5		3	5 1	3	1	4	2	8	2	3	14						4.2
362	12	78	93	91	33	30	6	10		3	6						1.2
27	3	20	2	2		50				5							1.0
47	1	14	14	11	4	3											1.5
72		1	5	9	3	17	2	6	8	4	16	1					4.0
7		1	2	4													1.6
6	1	1	2	1	1												1.4
104	8	35	35	21	1	3	1										1.3
1	2		1	1													.9 1.7
10			2	3	1	1	2	1									2.3
7						2			1		3	1					6.6
12				1		5		1	3	1	1						3.6
5		1				1				2	1						4.1
2			1	1													1.6
212		2	10	34	9	62	5	10	18	11	47	4					3.9
2			1	1													1.5

Includes Additional Sentence Imposed Page 2 of 2

GRAND TOT	ALS
VIOLATIO	ONS
ATTEM	IPTS
Compiled Laws Offense Max. Pen	altv
333.74022B Contr. Sub Create/Del./	5
Intent Counterfeit (Sched. 1-3) ATTEM	- 1
333.74022C Contr. Sub Create/Del./	4
Counterfeit Sub. (Sched. 4) ATTEM	IPTS
333.74022E Contr. Sub Create/Deliver	15
Analogue ATTEM	IPTS
	_IFE
1,000+ Grams (Narcotic) ATTEM	IPTS
333.74032A2 Contr. Sub Possess 450 -	30
999 Grams (Narcotic) ATTEM	IPTS
333.74032A3 Contr. Sub Possess 50 -	20
449 Grams (Narcotic) ATTEM	IPTS
333.74032A5 Contr. Sub Possess <25	4
Grams (Narcotic) ATTEM	IPTS
333.74032B-A Contr. Sub Possess	2
Analogues/Sched. 1-4 ATTEM	
333.74032B1 Contr. Sub Possess	10
Methamphetamine ATTEM	
333.74032D Contr. Sub Possess	1
Marijuana ATTEM	
333.7405D Contr. Sub Maintain Drug	2
House ATTEM 333.74071C Contr. Sub Obtain by	
	4 IDTC
Fraud ATTEM 333.74071G Contr. Sub Counterfeit	
Prescription Form ATTEM	4 IDTS
333.74101-D Contr. Sub Delivery to	8
Minor, Sched. 4 and Marijuana ATTEM	-
333.74102-A Contr. Sub Deliver < 50 Grams,	60
School Prop. (Narc/Cocaine) ATTEM	IPTS
333.74103 Contr. Sub Intent Deliver <50	40
Grams, School Prop (Narc.) ATTEM	IPTS

TOTAL	-		4 -		2.5	2	2.5		4.5	_	10	4-	20	25	. 25		N/6
TOTAL	.5	1	1.5	2	2.5	3	3.5	4	4.5	5	10	15	20	25	>25	LIFE	-
1,371	54	264	315	283	75	156	21	39	33	28	93	7	1	1	1		2.3
1,323	45	238	310	275	75	156	21	39	33	28	93	7	1	1	1		2.3
48	9	26	5	8													1.0
1						1											3.0
1			1														1.2
4					2	1				1							3.1
1												1					15.0
1															1		40.0
6				1	1	2					2						5.0
203	20	65	70	33	8	7											1.3
5	3	2															.6
30		10	15	4		1											1.3
142		20	45	46	8	15	3	3	1	1							1.8
3				3													1.8
8	1	3	4														1.0
5		1	2	2													1.3
10	1	1	1	6		1											1.7
1	1																.5
1		1															1.0
1					1												2.3
1			1														1.3
3				3													2.0

NOTES: Be sure to check for related offense codes when examining a particular type of crime. They may or may not be in sequential order or even on the same page. Largest minimum term is reported.

When minimum terms exceed maximum penalties, that may be due to anomalies in criminal justice practices, habitualized offenses, database errors, etc.

Each minimum term category is rounded up from the preceding category (for example, the ten-year category includes all minimums longer than five years up to exactly ten years).

Minimum term averages are based on raw data (with life sentences excluded from the calculations).

Page 1 of 8

	GRA	ND TOTALS
		IOLATIONS
	·	ATTEMPTS
Camarilad Laura	Official	
Compiled Laws		lax. Penalty
257.602A2	Police Officer - Flee - 4th	2
	Degree (Vehicle Code)	ATTEMPTS
257.602A3-A	Police Officer - Flee - 3rd	5
	Degree (Vehicle Code)	ATTEMPTS
257.602A4-A	Police Officer - Flee - 2nd	10
	Degree (Vehicle Code)	ATTEMPTS
257.602A5	Police Officer - Flee - 1st	15
	Degree (Vehicle Code)	ATTEMPTS
257.617	Fail to Stop at Accident -	5
	Serious Impairment/Death	ATTEMPTS
257.6173	Fail to Stop at Accident -	15
	At Fault Death Result	ATTEMPTS
257.6254	Operating Vehicle	15
	Intoxicated, Causing Death	ATTEMPTS
257.6255-A	Operating Vehicle Intoxicated	
	Causing Serious Injury	ATTEMPTS
257.6263	Driving-Reckless-Causing Serio	
257.6264	Impairment of Body Function	ATTEMPTS
257.6264	Driving - Reckless -	15 ATTEMPTS
257.9044	Causing Death	
257.9044	Operate - License Susp./	15 ATTEMPTS
257.9045	Rev./Denied, Causing Death	
257.9045	Operate - License Susp./Rev./ Denied, Causing Serious Injury	
722.675	Distribute Obscene Matter	2
722.073	to Children	ATTEMPTS
750.110A2	Home Invasion - 1st Degree	20
750.110A2	Tiome invasion 13t Degree	ATTEMPTS
750.1227B	Witness - Bribe/Intimidate/	10
	Interfere	ATTEMPTS
750.1227C	Witness - Intimidate/	15
	Threaten to Kill or Injure	ATTEMPTS
750.1228	Witness - Retaliate Against	10
	_	ATTEMPTS
750.13	Entice Female Under 16 for	10
	Immoral Purposes	ATTEMPTS

TOTAL	.5	1	1.5	2	2.5	3	3.5	4	4.5	5	10	15	20	25	>25	LIFE	AVG
4,296	37	315	596	599	240	332	126	172	118	228	722	312	36	236	116	111	6.2
4,156	29	291	548	557	232	325	123	172	118	228	722	312	36	236	116	111	6.3
140	8	24	48	42	8	7	3	1,2	110		,	312	30	230	110		1.5
						•											
25		6	15	4													1.3
142	7	36	44	32	10	7	2	2		2							1.5
2	1	1															.7
43	1	4	4	12	5	7	2	2		1	5						2.6
1									1								4.2
									_								
6			3	2		1											1.7
1			1														1.2
2				1	1												1.9
31		1		3	1	5		4		6	11						4.9
1		-	1		1	3											1.5
28	1	2	7	10	2	6											1.9
1			1														1.3
4			3					1									2.0
8				1		1		2		1	3						4.4
				_		-		_									'''
11			1	1		3		1	1	1	1	2					5.1
3			2	1													1.4
2		1		1													1.5
_		-		_													1.5
291		6	23	27	12	29	2	29	18	24	98	15		5	3		5.6
13	1		2	6		3	1										2.0
1				1													1.9
1				1				1									1.7 3.6
																	3.0
3			1			2											2.4
1				1													1.9

Page 2 of 8

	GRAI	ND TOTALS
	V	IOLATIONS
		ATTEMPTS
Compiled Laws	Offense M	ax. Penalty
750.136B2	Child Abuse - 1st Degree	15
		ATTEMPTS
750.136B3	Child Abuse - 2nd Degree	4 ATTEMPTS
750.136B4	Child Abuse - 3rd Degree	2 ATTEMPTS
750.145A-A	Children - Accost for	4
/30.143A-A	Immoral Purposes	ATTEMPTS
750.145C2	Child Sexually	20
	Abusive Activity	ATTEMPTS
750.145C3	Child Sexually Abusive	7
	Activity, Promote or Distribute	ATTEMPTS
750.145C4-A	Child Sexually Abusive	4
	Material, Possess	ATTEMPTS
750.145D2B	Computer/Internet - Plan	2
	Crime w/Other, Max 1-<2 yrs	ATTEMPTS
750.145D2D	Computer/Internet - Plan Crim	
	w/ Other, Max 4 - <10 yrs	ATTEMPTS
750.145D2F	Computer/Internet - Plan Cri	
	w/ Other, Max 15+ yrs	ATTEMPTS
750.157B2	Homicide - Solicitation of	LIFE
	Murder	ATTEMPTS
750.158	Sodomy	15 ATTEMPTS
750.197C-A	Assault of Prison Employee	4
730.137C A	Assault of Trison Employee	ATTEMPTS
750.2091B	Explosives - Place w/ Intent to	
	Injure, Cause Prop. Damage	ATTEMPTS
750.211A2A	Explosives-Mfg/Possess Explosiv	
750 244 424 4	Other w/ Malicious Intent	ATTEMPTS
/50.211A2A-A	Explosives - Mfg/Possess	4 ATTEMPTS
750.211A2C	Molotov Cocktail Explosives-Mfg/Possess Moloto	
/ JU.ZIIAZC	Cocktail/Other w/ Physical Injury	
750.213	Extortion	20
/ 50.213	LACOLUOTI	ATTEMPTS

TOTAL	.5	1	1.5	2	2.5	3	3.5	4	4.5	5	10	15	20	25	>25	LIFE	AVG
4,296	37	315	596	599	240	332	126	172	118	228	722	312	36	236	116	111	6.2
4,296	29	291	548	557	232	325	123	172	118	228	722	312	36	236	116	111	6.3
140	8	24	48	42	8	7	3	1/2	110	220	122	312	30	230	110	111	1.5
140	0	27	70	72		,	5										1.5
24			2	1		4			1	1	7	3		4	1		10.4
24				1		4			1	1	/	3		4	1		10.4
16		1	4	5	1	1				1	3						3.0
1			1														1.5
8		1	4	1	2												1.5
13 1		1	2 1	7	1	1	1										1.9 1.3
30			1	1	2	2			1	4	11	8		1			8.3
2			2		_	_			_					_			1.4
5			2	1	1					1							2.3
13		1	3	5	1	3											1.9
1			1			1											1.1 2.8
1						1											2.8
4			1	1			1	1									2.6
2		1								1							3.0
2 1									1		1						5.0 1.0
2		1								1							3.0
-		-								_							3.0
60	1	6	11	18	7	7	3	1	2	1	3						2.2
15	5	7	3														.8
2						1				1							4.0
1				1													1.9
1			1														1.1
1												1					14.0
5 1				1		1					2			1			7.6
1		1															1.0

Page 3 of 8

GRAND TOTALS	
VIOLATIONS	
ATTEMPTS	
Compiled Laws Offense Max. Penalty	
750.234A Weapons - Firearms, 4	
Discharge from Vehicle ATTEMPTS	,
750.234B Weapons - Firearms, 4	
Discharge in/at Bldg. ATTEMPTS	
750.316 Homicide LIFE	
ATTEMPTS	
750.316-A Homicide - Murder 1st LIFE	
Degree, Premeditated ATTEMPTS	
750.316-B Homicide - Felony Murder LIFE ATTEMPTS	
750.316-C Homicide - Open Murder, LIFE	
Statutory Short Form ATTEMPTS	
750.317 Homicide - Murder 2nd LIFE	
Degree ATTEMPTS	
750.317A Deliver Controlled LIFE	-
Substance Cause Death ATTEMPTS	
750.321 Homicide - Manslaughter 15	;
ATTEMPTS	,
750.321-A Homicide - Manslaughter, 15	,
Statutory Short Form ATTEMPTS	,
750.321-C Homicide - Manslaughter, 15	,
Involuntary ATTEMPTS	
750.324 Homicide - Negligent 2	
Homicide ATTEMPTS	
750.329 Homicide-Manslaughter, Death 15	
w/ Weapon, Aim w/o Malice ATTEMPTS	_
750.335A2B Aggravated Indecent 2	
Exposure ATTEMPTS	
750.335A2C Indecent Exposure by LIFE	
Sexually Delinquent Person ATTEMPTS	
750.338B Gross Indecency Between Male 5	
a remare, committy rocare	
750.349 Kidnapping LIFE ATTEMPTS	
750.349B Unlawful Imprisonment 15	
ATTEMPTS	

TOTAL	.5	1	1.5	2	2.5	3	3.5	4	4.5	5	10	15	20	25	>25	LIFE	AVG
4,296	37	315	596	599	240	332	126	172	118	228	722	312	36	236	116	111	6.2 6.3
4,156	29	291	548	557	232 8	325 7	123 3	172	118	228	722	312	36	236	116	111	1.5
140	8	24	48	42	8	/	3										1.5
1			1														1.2
		-		4		-											1.9
6		1		4		1											1.9
9																9	
43																43	
37																37	
9																9	
177											14	29	5	72	51	6	23.7
1//											14	29	Э	/2	21	0	23.7
4							1				2			1			9.7
·							_				_			_			3.7
8				2			1			1	4						5.0
22					1	2		4		2	11	2					6.5
15		2	1	4	1		1	1	1	5	2					1	4.1
1			1	1													1.9
1																	1.5
4		1									3						5.6
4		1	2									1					4.2
7		1					1			1	3			1			7.4
																	4 -
5			3	1	1												1.6
13								1			1	4	2	3	2		19.6
13								1			1	4	۷.	٥			19.0
18			1		2	5	2	4			4						3.9
2				2	_		_				'						1.8

Page 4 of 8

OTALS
IONS
MPTS
enalty
LIFE MPTS
1 MDTC
MPTS
4 MDTC
MPTS
10
MPTS
5
MPTS
5
MPTS
5
MPTS
20
MPTS
20
MPTS
2
MPTS
4
MPTS
2
MPTS
5
MPTS
10
MPTS
10
MPTS
10
MPTS
LIFE
MPTS
LIFE
MPTS

TOTAL	.5	1	1.5	2	2.5	3	3.5	4	4.5	5	10	15	20	25	>25	LIFE	AVG
4,296	37	315	596	599	240	332	126	172	118	228	722	312	36	236	116	111	6.2
4,156	29	291	548	557	232	325	123	172	118	228	722	312	36	236	116	111	6.3
140	8	24	48	42	8	7	3										1.5
4		1	1									1		1			8.8
1				1													2.0
1					1												2.3
18		7	9	1				1									1.4
2	1		1														.8
1					1												2.4
2		1	1														1.1
		-	_														
52		4	14	19	8	5	1	1									1.9
2 1			2							1							1.4 5.0
1										1							5.0
1		1															1.0
1											1						6.0
3			2				1										1.9
-			_				_										
1			1														1.2
4			2	1		1											1.7
4				1		1											1./
37		6	9	14	3	3	2										1.8
2			2														1.2
5				2				1		1	1						4.1
1			1														1.2
1						1											2.8
40							2				6	12	1	16	3		17.1
1					1						0	12	1	10	٥		2.4
67					1	1	1	1		2	9	23	6	19	4		15.7

Page 5 of 8

	GR	AND TOTALS
		VIOLATIONS
		ATTEMPTS
Compiled Laws	Offense	Max. Penalty
750.520B1B	CSC - 1st Degree -	LIFE
, 50.525212	Relationship	ATTEMPTS
750.520B1C	CSC - 1st Degree -	LIFE
	During Felony	ATTEMPTS
750.520B1D	CSC - 1st Degree -	LIFE
	Accomplices	ATTEMPTS
750.520B1E	CSC - 1st Degree -	LIFE
	Weapon Used	ATTEMPTS
750.520B1F	CSC - 1st Degree -	LIFE
	Personal Injury	ATTEMPTS
750.520B1G	CSC - 1st Degree - Injury	LIFE
	to Incapacitated Victim	ATTEMPTS
750.520B2B	CSC - 1st Degree - Person	LIFE
	<13, Defendant 17+ yrs.	ATTEMPTS
750.520B2C	CSC-1st Degree-Person <13	
750.520C	Defendant 17+ yrs-2nd Offen	
750.520C	CSC - 2nd Degree - Multiple Variables	e 15 ATTEMPTS
750.520C1A	CSC - 2nd Degree - Person	15
750.520CIA	Under 13	ATTEMPTS
750.520C1B	CSC - 2nd Degree -	15
750.520015	Relationship	ATTEMPTS
750.520C1C	CSC - 2nd Degree -	15
	During Felony	ATTEMPTS
750.520C1D	CSC - 2nd Degree -	15
	Accomplices	ATTEMPTS
750.520C1F	CSC - 2nd Degree -	15
	Personal Injury	ATTEMPTS
750.520C1H	CSC - 2nd Degree - Mentall	
	Disabled Relationship	ATTEMPTS
750.520C2B	CSC - 2nd Degree - Person	15
750 5200	<13, Defendant 17+ yrs.	ATTEMPTS
750.520D	CSC - 3rd Degree - Multiple	15 ATTEMPTS
750.520D1A	Variables	
/50.520DIA	CSC - 3rd Degree - Person 13-15	15 ATTEMPTS
	rei 5011 13-13	ALILITEIS

TOTAL	.5	1	1.5	2	2.5	3	3.5	4	4.5	5	10	15	20	25	>25	LIFE	AVG
4,296	37	315	596	599	240	332	126	172	118	228	722	312	36	236	116	111	6.2
4,156	29	291	548	557	232	325	123	172	118	228	722	312	36	236	116	111	6.3
140	8	24	48	42	8	7	3										1.5
65					1	1	2	1	1	3	28	16	3	6	3		12.0
1				1													1.9
11											1	4		3	3		19.9
1														1			18.0
4											2		1		1		15.4
											_		_		_		
18					1			1			4	4		3	4	1	20.2
1											1						6.0
42											3	1	1	29	8		24.2
1																1	
24			3	3	1	7	1	1		5	3						3.5
2				1		1											2.5
74		2	9	11	5	9	4	9	2	9	12	1		1			4.1
2			2														1.5
28		1	1	8	2	3	1	1		8	3						3.6
<u>1</u> 3				1		1			1			1					1.7 7.4
						_						- 1					7.4
1						1											3.0
11			1	3		2			1	2	1	1					4.0
3			1	2			1										1.4 2.5
3																	2.3
72		4	6	7	8	7	5	4	2	13	12	2		1		1	4.4
3			1	1		1											2.0
41		3	2	4	3	4	2	2	2	5	12	2					5.0
125		8	9	9	8	16	6	2	5	14	40	3		5			5.3
13		1	5	6		1											1.7

Page 6 of 8

	GR	AND TOTALS
		VIOLATIONS
		ATTEMPTS
Compiled Laws	Offense	Max. Penalty
750.520D1B	CSC - 3rd Degree - Force/	15
750.520010	Coercion	ATTEMPTS
750.520D1C	CSC - 3rd Degree -	15
700.020210	Incapacitated Victim	ATTEMPTS
750.520D1D	CSC - 3rd Degree - Incest	15
		ATTEMPTS
750.520D1E	CSC - 3rd Degree - Student	
		ATTEMPTS
750.520E	CSC - 4th Degree - Multiple	
	Variables	ATTEMPTS
750.520E1A	CSC - 4th Degree - Force/	2
	Coercion	ATTEMPTS
750.520E1A-A	CSC - 4th Degree -	2
	Victim 13-16	ATTEMPTS
750.520E1B	CSC - 4th Degree -	2
	Incapacitated Victim	ATTEMPTS
750.520E1F-A	CSC - 4th Degree - Student	
		ATTEMPTS
750.520E1G	CSC - 4th Degree - Incest	2
		ATTEMPTS
750.520G1	CSC - Assault w/ Intent to	10
	Commit Sexual Penetration	ATTEMPTS
750.520G2	CSC - 2nd Degree Assault	5
		ATTEMPTS
750.529	Robbery - Armed	LIFE
		ATTEMPTS
750.529A	Carjacking	LIFE
		ATTEMPTS
750.530	Robbery - Unarmed	15
		ATTEMPTS
750.531-A	Bank Robbery	LIFE
		ATTEMPTS
750.531-B	Safe Breaking	LIFE
		ATTEMPTS
750.539J2A2	Surveil Unclothed Person -	5
	2nd Offense	ATTEMPTS

TOTAL	.5	1	1.5	2	2.5	3	3.5	4	4.5	5	10	15	20	25	>25	LIFE	AVG
4,296	37	315	596	599	240	332	126	172	118	228	722	312	36	236	116	111	6.2
4,156	29	291	548	557	232	325	123	172	118	228	722	312	36	236	116	111	6.3
140	8	24	48	42	8	7	3										1.5
40			1	1	1	3	2	4	2	3	21	2					6.5
4			1	2	1												1.8
15		1	1	1	2	4		1			5						4.2
1 14				2				2	1	1	8						1.9 6.1
1			1	_				_	_								1.4
4										2	2						6.2
7		1	5	1													1.3
18		2	14	2													1.3
12		3	7	2													1.3
1		1															1.0
_		_															1.0
2			2														1.3
																	4.6
2			1	1													1.6
64		2	12	19	4	11	4	2	2	4	3	1					2.7
1			1														1.5
12		1	5	1	2	3											1.9
574		1	5	16	27	28	30	24	45	31	199	108	12	35	13		8.6
4		2	5	1	1	20	50	27	73	51	133	100	12	33	15		1.5
77				2	5	5	2	3	9	6	29	8		5	3		8.4
- 202		2.					- 10			10							
282 10	1	21 3	25 5	61 1	31	54 1	10	15	9	19	31	5					3.2 1.4
17	1	1	2	2	2	1		3			5						3.7
			_	-	-	_											
18			2	3	1	1	2	4		3	1	1					3.7
								1									4.0
1								1									4.0

Page 7 of 8

	GF	RAND TOTALS
		VIOLATIONS
		ATTEMPTS
Compiled Laws	Offense	Max. Penalty
750.539J2B	Capture/Distribute Image	5
	of Unclothed Person	ATTEMPTS
750.5405B	Interfere w/ Electronic	4
	Communications, Injury/Dea	ath ATTEMPTS
750.72	Arson - Dwelling House/	20
	Curtilage	ATTEMPTS
750.72-A	Arson - Dwelling House	20
		ATTEMPTS
750.72-B	Arson - Dwelling House/	20
	Curtilage	ATTEMPTS
750.73	Arson - Real Property	10
		ATTEMPTS
750.731	Arson - Second Degree	20
750.74	A B I B I	ATTEMPTS
/50./4	Arson - Personal Property,	4 ATTEMPTS
750.741C1	Over \$50 Arson - Personal Property,	ATTEMP15
/50./41C1	\$1K - <\$20K	ATTEMPTS
750.751	Fourth Degree Arson	5
750.751	Tourth Degree Arson	ATTEMPTS
750.771D1	Arson - Preparation to Burn	
	Property, \$20K or More	ATTEMPTS
750.814	Domestic Violence - 3rd	2
	Offense	ATTEMPTS
750.81A3	Domestic Violence,	2
	Aggravated - 2nd Offense	ATTEMPTS
750.81D1	Police Officer - Assault/	2
	Resist/Obstruct	ATTEMPTS
750.81D2	Police Officer - Assault/	4
	Resist/Obstruct, Causing Inju	
750.81D3	Police Officer - Assault/Res	
750.02	Obstruct, Serious Impairme	
750.82	Felonious Assault	4 ATTEMPTS
750.83	Assault w/ Intent to Murde	
/50.83	Assault W/ Intent to Murde	ATTEMPTS
		ALLEMETS

TOTAL	.5	1	1.5	2	2.5	3	3.5	4	4.5	5	10	15	20	25	>25	LIFE	AVG
4,296	37	315	596	599	240	332	126	172	118	228	722	312	36	236	116	111	6.2
4,156	29	291	548	557	232	325	123	172	118	228	722	312	36	236	116	111	6.3
140	8	24	48	42	8	7	3										1.5
2		1								1							2.9
2		1		1													1.5
1											1						10.0
1				1							1						2.0
23		1	3	2	2		2	1	1	1	7	3					5.4
3		1		2													1.6
2				2													1.8
11		1	2	3	1	1	1			2							2.5
1		1															1.0
5			1	1		1				1		1					5.2
1					1												2.4
3		1	1								1						2.9
3			3														1.5
2		1	1														1.1
2								1				1					8.1
122	2	32	39	29	7	5	5	2		- 1							1.6
122 2		32	39 1	1		Э	Э			1							1.5
8		1	4	3													1.5
189	2	39	103	31	7	5		2									1.4
1	_		1														1.2
29	2	8	10	5	2	2											1.4
3				1				1			1						4.4
211	7	37	62	75	15	11		3		1							1.6
11		2	7	2													1.2
110			1	1	1	1		1	3	2	33	29	1	21	13	3	15.2

B2c 2013 Commitments by Minimum Term Distribution —Assaultive Offenses

Includes Additional Sentence Imposed Page 8 of 8

	GRA	AND TOTALS
	\	/IOLATIONS
		ATTEMPTS
Compiled Laws	Offense M	lax. Penalty
750.84	Assault w/ Intent to do Grea Bodily Harm Less Than Murde	
750.841B	Assault by Strangulation	10 ATTEMPTS
750.85	Torture	LIFE ATTEMPTS
750.86	Assault w/ Intent to Maim	10 ATTEMPTS
750.87	Assault w/ Intent to	10
	Commit Felony	ATTEMPTS
750.88	Assault w/ Intent to Rob While Unarmed	15 ATTEMPTS
750.89	Assault w/ Intent to Rob While Armed	LIFE ATTEMPTS
750.90DA	Pregnant IndivOper. Under Infl., Miscarriage/Stillbirth	15 ATTEMPTS
750.91	Homicide - Attempted Murder	LIFE ATTEMPTS
752.861	Weapons-Firearms, Careless Use Cause Injury/Death	2 ATTEMPTS
767.61A	Offense by Sexually Delinquent	LIFE ATTEMPTS

	TOTAL	.5	1	1.5	2	2.5	3	3.5	4	4.5	5	10	15	20	25	>25	LIFE	AVG
ŀ			_															
	4,296	37	315	596	599	240	332	126	172	118	228	722	312	36	236	116	111	6.2
	4,156	29	291	548	557	232	325	123	172	118	228	722	312	36	236	116	111	6.3
	140	8	24	48	42	8	7	3										1.5
-																		
	244	4	22	20	49	21	33	14	18	1	23	34	4			1		3.5
-	14		2	2	5	3		2				_						2.0
	18 8		2	2 1	5 4	2 1	1	1	3		1	3						3.1 1.6
	8											1	5			2		16.5
	· ·											_				_		10.5
	1						1											3.0
	1							1										3.2
-	4.4					-	4				-	_						2.4
	11 1			1	4	1	1		1	1	1	2						3.4 1.5
	41			1	1	4		3	1	4	7	7	6	4	2	1		8.6
	71			†				,	_		,	_ ′			_	†		0.0
	1												1					10.4
	1												1					15.0
	1						1											2.7
	1				1													2.0

NOTES: Be sure to check for related offense codes when examining a particular type of crime. They may or may not be in sequential order or even on the same page.

Largest minimum term is reported.

When minimum terms exceed maximum penalties, that may be due to anomalies in criminal justice practices, habitualized offenses, database errors, etc. Each minimum term category is rounded up from the preceding category (for example, the ten-year category includes all minimums longer than five years up to exactly ten years).

Minimum term averages are based on raw data (with life sentences excluded from the calculations).

Includes Additional Sentence Imposed Page 1 of 8

	GRAN	ND TOTALS
	V	/IOLATIONS
		ATTEMPTS
Compiled Laws	Offense Ma	ax. Penalty
28.2951B-A	State ID Card-Alter/Forge/Use t	:o 5
	Commit Felony or Misdemeanor	ATTEMPTS
28.729	Sex Offender - Fail to	4
	Register	ATTEMPTS
257.254	Motor Vehicle Code - Intent	10
	to Pass False Title	ATTEMPTS
257.602A3-A	Police Officer - Flee - 3rd	5
057.647	Degree (Vehicle Code)	ATTEMPTS
257.617	Fail to Stop at Accident -	5 ATTEMPTO
257.6173	Serious Impairment/Death Fail to Stop at Accident -	ATTEMPTS 15
237.0173	At Fault Death Result	ATTEMPTS
257.6254	Operating Vehicle	15
257.0254	Intoxicated, Causing Death	ATTEMPTS
257.6255-A	Operating Vehicle Intoxicated,	5
	Causing Serious Injury	ATTEMPTS
257.6256D	Operating Vehicle Intoxicated,	, 5
	Contr. Sub 3rd Offense	ATTEMPTS
257.6257A2	Operating Vehicle Intoxicated, v	
	Occupant <16 - 2nd+ Offense	
257.6263	Driving-Reckless-Causing Seriou	
	Impairment of Body Function	
257.903	Motor Vehicle Code, False	5
257.0044	Certification	ATTEMPTS
257.9044	Operate - License Susp./	15 ATTEMPTS
257.9045	Rev./Denied, Causing Death Operate - License Susp./Rev./	
237.9043	Denied, Causing Serious Injury	
333.74012A3	Contr. Sub Del/Mfg 50 -	20
33317 1012713	449 Grams (Narc. or Cocaine)	ATTEMPTS
333.74012A4	Contr. Sub Del/Mfg Under	20
	50 Grams (Narc. or Cocaine)	ATTEMPTS
333.74012B-A	Contr. Sub Del/Mfg	7
	(Sched. 1-3), Except Marijuana	ATTEMPTS
333.74012B1	Contr. Sub Del/Mfg	20
	Meth/Ecstasy	ATTEMPTS

TOTAL*	.5	1	1.5	2	2.5	3	3.5	4	4.5	5	10	15	20	25	>25	LIFE	AVG
784	24	121	190	223	48	52	9	24	12	13	37	12		12	1	4	2.6
764	23	117	184	216	48	52	9	24	12	13	37	12		12	1	4	2.6
18	1	4	6	7													1.4
_																	
1		1															1.0
1					1												2.3
1			1														1.2
4	1		2	1													1.3
2			1	1													1.4
1				1													1.6
4				1						1	2						4.7
4	1		1	2													1.3
38	3	14	11	8	1	1											1.3
1			1														1.5
1								1									3.9
1			1														1.5
2						1			1								3.6
1			1														1.5
1				1													1.7
16		2	4	6	3	1											1.8
2		2															1.0
3			1	2													1.6
10			1	3		3					2	1					4.1

Includes Additional Sentence Imposed Page 2 of 8

	GRA	ND TOTALS
		VIOLATIONS
		ATTEMPTS
Compiled Laws	Offense M	ax. Penalty
333.74012C-A	Contr. Sub Del/Mfg	4
300.7.101207.	(Sched. 4)	ATTEMPTS
333.74012F	Prescription Forms - Del/	7
	Mfg/Intent	ATTEMPTS
333.7401C2A	Contr. Sub Operate/	10
	Maintain Lab	ATTEMPTS
333.7401C2B	Contr. Sub Operate/	20
	Maintain Lab Near Minor	ATTEMPTS
333.7401C2C	Contr. SubOperate/Maintain	
	Lab Involving Hazardous Waste	
333.7401C2F	Contr. Sub Operate/	20
222 742225	Maintain Lab Involving Meth	ATTEMPTS
333.74022E	Contr. Sub Create/Deliver	15
333.74032A5	Analogue Contr. Sub Possess <25	ATTEMPTS 4
333.74U3ZA3	Grams (Narcotic)	ATTEMPTS
333 74032B-A	Contr. Sub Possess	2
333.7 4032B A	Analogues/Sched. 1-4	ATTEMPTS
333.74032B1	Contr. Sub Possess	10
	Methamphetamine	ATTEMPTS
333.74032D	Contr. Sub Possess	1
	Marijuana	ATTEMPTS
333.74071C	Contr. Sub Obtain by	4
	Fraud	ATTEMPTS
400.601-B	Fraud - Welfare, Over \$500	4
		ATTEMPTS
445.65	Identity Theft	5
		ATTEMPTS
445.65B	Identity Theft - Third	15
445.67	Offense	ATTEMPTS 5
445.6/	Identity Theft - Obtain/ Possess/Transfer ID w/Intent	5 ATTEMPTS
750.110	Breaking & Entering - Bldg.	15
, 50.110	w/ Intent	ATTEMPTS
750.110A2	Home Invasion - 1st Degree	20
	200 Degree	ATTEMPTS

TOTAL*																		
764 23 117 184 216 48 52 9 24 12 13 37 12 12 1 4 2.6 1.4 2 1 1 1 1 1 1 1.7 1.7 1 1 1 1 1 1 1 1.7 1.1 1.7 1.1 1.1 1.7 1.1 1.1 1.1 1.1 1.1 1.1 1.1 1.1 1.1 1.1 1.1 1.1 1.1 1.1 1.1 1.2 1.2 1.2 1.2 1.2 1.2 1.2 1.2 1.2 1.2 1.2 1.2 1.2 1.2 1.2	TOTAL*	.5	1	1.5	2	2.5	3	3.5	4	4.5	5	10	15	20	25	>25	LIFE	AVG
18 1 4 6 7 1 1.4 2 1 1 1 1.7 1 1 1 1 1.7 1 1 1 1 3.0 1 1 1 4.2 2 1 1 1 4.2 2.9 1.1 1 2.9 1.1 1 2.5 1.4 25 10 9 4 2 1 1 1 1.0 19 10 6 1 2 2 1 4 1.7 1.8 1 1 1.3 5 1 4 9 10 1 1 1 1 1.9 25 1 4 9 10 1 1 1 1 1.3 6 2 1 2 1 1.5 1 1 1 1.5 1.2 1 1 1	784	24	121	190	223	48	52	9	24	12	13	37	12		12	1	4	2.6
2	764	23	117	184	216	48	52	9	24	12	13	37	12		12	1	4	2.6
1 1 1 1 1.7 1 1 1 1 3.0 40 3 14 5 9 4 1 4 1 4 1 4 1 2 1 1 1 1 1 1 1 1 1 1 1	18	1	4	6	7													1.4
1 1 1 1 1.7 1 1 1 1 3.0 40 3 14 5 9 4 1 4 1 4 1 4 1 2 1 1 1 1 1 1 1 1 1 1 1																		
1 1 1 3.0 1 4.2 2 3 14 5 9 4 1 4 1 4 1 4 1 1 1 1 1 1 1 1 1 1 1 1	2			1	1													1.7
1 1 1 3.0 1 4.2 2 3 14 5 9 4 1 4 1 4 1 4 1 1 1 1 1 1 1 1 1 1 1 1	1				1													1.7
1 4.2 2 1 1 1 3.5 40 3 14 5 9 4 1 4 2.9 1 1 1 1 1.1 1.1 1.1 1.1 1.1 1.1 1.1 1.1 1.1 1.1 1.1 1.1 1.2 1.3 1.4 1.3 1.0																		
2	1						1											3.0
40 3 14 5 9 4 1 4 1 4 1.1 1.1 1.1 1.1 1.1 1.1 1.1 1.1 1.1 1.1 1.4 3.3 1.4 3.3 1.4 3.3 1.0 1.4 3.3 1.0 1.0 1.7 1.8 1.7 1.8 1.3 1.3 1.3 1.3 1.7 1.8 1.3 1.7 1.9 1.9 1.9 1.9 1.5 1.5 1.5 1.5 1.3 1.3 1.5 1.5 1.5 1.5 1.5 1.2 1.5 1.5 1.2 1.5 1.2 1.5 1.2 1.5 1.2 1.5 1.2 1.5 1.2 1.5 1.2 1.5 1.2 1.5 1.2 1.5 1.2 1.5 1.2 1.5 1.2 1.5 1.2 1.5 1.2 1.5 1.2 1.5 1.2 1.5 1.5 1.5 1.5 1.5 1.5 1.5 1.5 1.5 1.5 1.5 1.5 1.5 1.5 1.5	1									1								4.2
40 3 14 5 9 4 1 4 1 4 1.1 1.1 1.1 1.1 1.1 1.1 1.1 1.1 1.1 1.1 1.4 3.3 1.4 3.3 1.4 3.3 1.0 1.4 3.3 1.0 1.0 1.7 1.8 1.7 1.8 1.3 1.3 1.3 1.3 1.7 1.8 1.3 1.7 1.9 1.9 1.9 1.9 1.5 1.5 1.5 1.5 1.3 1.3 1.5 1.5 1.5 1.5 1.5 1.2 1.5 1.5 1.2 1.5 1.2 1.5 1.2 1.5 1.2 1.5 1.2 1.5 1.2 1.5 1.2 1.5 1.2 1.5 1.2 1.5 1.2 1.5 1.2 1.5 1.2 1.5 1.2 1.5 1.2 1.5 1.2 1.5 1.2 1.5 1.5 1.5 1.5 1.5 1.5 1.5 1.5 1.5 1.5 1.5 1.5 1.5 1.5 1.5							-			-								2.5
1 1 1 1.1 25 10 9 4 2 1 1 1.4 1 1 1.0 19 10 6 1 2 2 1.8 1 1 1.3 5 1 4 1.7 1 1 1.9 25 1 4 9 10 1 1 1 1 1.5 1 1 1 1.3 6 2 1 2 1 1 1 1 1.5 1 1 1 1.5 1 1 1 1.5 1 1 1 1.2 14 2 2 1 5	2						1			1								3.5
1 1 1 2.5 25 10 9 4 2 1 1 1 1.4 1 1 1 1.7 1.8 1 1 1.3 5 1 4 1.7 1 1 1 1.7 1 1 1 1.5 1 1 1 1.3 6 2 1 2 1 1 1 1 1.5 1 1 1 1.5 1 1 1 1.5 1 1 1 1.5 1 1 1 1.5 1 1 1 1.5 1 1 1 1.5 1 1 1 1.5 1 1 1 1.2 14 2 2 1 5 2 2 2 3.9				3	14	5	9			4	1	4						
25				1														
1 1	1					1												2.5
1 1 1 1.0 19 10 6 1 2 1.7 2 2 1 1.3 1.3 5 1 4 1.7 1.7 1 1 1 1.9 25 1 4 9 10 1 1.5 1 1 1 1.3 1.3 6 2 1 2 1 5 2 2 2 3.9	25		10	9	4	2												
19 10 6 1 2 1.7 1 1 1 1.3 1.3 5 1 4 1 1.7 1 1 1 1.9 25 1 4 9 10 1 1 1 1 1.5 1 1 1 1.3 6 2 1 2 1 1 1 1 1.5 1 1 1 1.5 1 1 1 1.5 1 1 1 1.5 1 1 1.5 1.2 14 2 2 1 5 2 2		1																
2 2 1.8 1 1 1 5 1 4 1.7 1 1 1 25 1 4 9 10 1 1 1 1 2.0 1 1 1 1.3 6 2 1 2 1 1 1 1 1.5 1 1 1 1.5 1 1 2 2 2 1 1 2 3.9	1		1															1.0
1 1 4 1.3 5 1 4 1.7 1 1 1.9 25 1 4 9 10 1 1 1 1 2.0 1 1 1 1.3 6 2 1 2 1 1 1 1 1.5 1 1 1 1.5 1 1 1 1.5 1 1 1 1.5 1 1 1 1.5 1 1 1 1.5 1 1 1 1.5 1 1 1.5 1.2 14 1 2 2 1	19			10	6	1	2											1.7
5 1 4 1.7 1 1 1.9 25 1 4 9 10 1 1 1 1 2.0 1 1 1 1.3 6 2 1 2 1 1 1 1 1.5 1 1 1 1.5 1 1 2 2 1 1 1 2 2 2 3.9					2													
1 1 1 1.9 25 1 4 9 10 1 1 1 2.0 1 1 1.3 6 2 1 2 1.5 1 1 1.5 1 1 1.5 1 1 2 2 1.5 1 1 3.9	1			1														1.3
25 1 4 9 10 1 1.5 1 1 1 2.0 1 1 1 1.3 6 2 1 2 1 1 1 1 1.5 1 1 1.5 1 1 1.2 14 2 2 1 2 2 1 3.9	5			1	4													1.7
25 1 4 9 10 1 1.5 1 1 1 2.0 1 1 1 1.3 6 2 1 2 1 1 1 1 1.5 1 1 1.5 1 1 1.2 14 2 2 1 2 2 1 3.9	1				1													1.9
1 1 1 1 1 1 6 2 1 1 1 1 1 1 1 1 1 1 1 1 1 1 1 1 1 1 1 1 1 2 2 2 1 5 2 2 2 3 3 9																		
1 1 1 1.3 6 2 1 2 1 5 1 1 1 1.5 14 2 2 1 5 2 2 1 3.9	25	1	4	9	10		1											1.5
6 2 1 2 1 1 1.5 1 1 2 2 1 5 2 2 3.9	1				1													2.0
6 2 1 2 1 1 1.5 1 1 2 2 1 5 2 2 3.9	1			1														1.3
1 1 1 1.2 14 2 2 1 5 2 2 3.9			_															
14 2 2 1 5 2 2 3.9			2		2	$\begin{vmatrix} 1 \end{vmatrix}$												
					2		2	1	5		2	2						3.9
												_						

Includes Additional Sentence Imposed Page 3 of 8

	GRA	AND TOTALS
		VIOLATIONS
		ATTEMPTS
Compiled Laws	Offense N	Max. Penalty
750.110A3	Home Invasion - 2nd	15
750.1107.5	Degree	ATTEMPTS
750.110A4	Home Invasion - 3rd	5
	Degree	ATTEMPTS
750.136B2	Child Abuse - 1st Degree	15
		ATTEMPTS
750.136B3	Child Abuse - 2nd Degree	4
	_	ATTEMPTS
750.136B4	Child Abuse - 3rd Degree	2
		ATTEMPTS
750.145A-A	Children - Accost for	4
	Immoral Purposes	ATTEMPTS
750.157B2	Homicide - Solicitation of	LIFE
	Murder	ATTEMPTS
750.157N1	Financial Transaction Device-	- 4
	Steal/Retain w/o Consent	ATTEMPTS
750.157P	Financial Transaction Device-	-
	Possess w/ Intent to Use/Se	
750.157Q	Financial Transaction Device	-
	Illegal Sale/Use	ATTEMPTS
750.157V	Financial Transaction Device	-
	False ID	ATTEMPTS
750.159I1	Criminal Enterprise -	20
750 45010	Conduct	ATTEMPTS
750.159I2	Criminal Enterprise -	20
750.165	Acquire/Maintain	ATTEMPTS
750.165	Child Support - Fail to Pay	4 ATTEMPTS
750.1744A	Embezzle - Agent or	5
	Trustee, \$1K - <\$20K	ATTEMPTS
750.1745A	Embezzle - Agent or	10
	Trustee, \$20K - <\$50K	ATTEMPTS
750.1746	Embezzle - \$50K - <\$100K	15
	, , , , , ,	ATTEMPTS
750.1747	Embezzlement - \$100K	15
	or More	ATTEMPTS

a																	
TOTAL*	.5	1	1.5	2	2.5	3	3.5	4	4.5	5	10	15	20	25	>25	LIFE	AVG
784	24	121	190	223	48	52	9	24	12	13	37	12		12	1	4	2.6
764	23	117	184	216	48	52	9	24	12	13	37	12		12	1	4	2.6
18	1	4	6	7													1.4
35		3	5	15	4	1		4	1		2						2.3
2		1	1	2													1.9 1.5
3		1	1	1													1.5
5			1	1		1					1			1			7.2
4		1	2	1													1.4
1			1														1.1
			1														1.1
1			1														1.2
1											1						5.7
1 8		1	4	4													1.0
																	1.0
3			1	1		1											1.9
4		2	2														1.0
1				1													2.0
				_													2.0
5			1			1	1	1			1						3.8
1								1									3.8
3		1	2														1.2
		-	_														1.2
1				1													2.0
1						1											3.0
3				2			1										2.3
							_										
6				2	3	1											2.3

Includes Additional Sentence Imposed Page 4 of 8

	GRAI	ND TOTALS
	\	VIOLATIONS
		ATTEMPTS
Compiled Laws	Offense M	ax. Penalty
750.174A4A	Embezzlement - From	5
	Vulnerable Adult, \$1K - <\$20K	ATTEMPTS
750.186A	Escape - Juvenile Facility	4
		ATTEMPTS
750.1972	Escape - Awaiting Trial for	4
	Felony	ATTEMPTS
750.197C-A	Assault of Prison Employee	4
		ATTEMPTS
750.199A	Bond - Abscond or Forfeit	4
		ATTEMPTS
750.2184A	False Pretenses - \$1K -	5
	<\$20K	ATTEMPTS
750.2185A	False Pretenses - \$20K	10
750 0045	or More	ATTEMPTS
750.224F	Weapons - Firearms,	5
750.226	Possession by Felon	ATTEMPTS 5
750.226	Weapons-Dangerous Weapon,	ATTEMPTS
750.227	Carry w/ Unlawful Intent Weapons - Carry Concealed	5 ATTEMPTS
730.227	Weapons - Carry Concealed	ATTEMPTS
750.227B-A	Weapons - Felony Firearm	2
730.227D A	weapons relong incarm	ATTEMPTS
750.248	Forgery	14
7 5 6 1 2 1 5		ATTEMPTS
750.248A	Financial Transaction Device-	4
	Utter & Publish	ATTEMPTS
750.249	Utter & Publish	14
		ATTEMPTS
750.253	Utter & Publish - Counterfeit	5
	Bills/Notes	ATTEMPTS
750.261	Counterfeiting - Coins/	10
	Possess Less than 5	ATTEMPTS
750.316-B	Homicide - Felony Murder	LIFE
		ATTEMPTS
750.317	Homicide - Murder 2nd	LIFE
	Degree	ATTEMPTS

TOTAL*	.5	1	1.5	2	2.5	3	3.5	4	4.5	5	10	15	20	25	>25	LIFE	AVG
784	24	121	190	223	48	52	9	24	12	13	37	12		12	1	4	2.6
764	23	117	184	216	48	52	9	24	12	13	37	12		12	1	4	2.6
18	1	4	6	7													1.4
				2													1.0
2				2													1.9
1			1														1.2
1						1											3.0
2				2													1.7
-				_													1.7
1			1														1.2
																	4.0
5	1	1	1	2													1.3
1								1									3.9
2			1	1													1.7
2			1	1													1.7
			1														1.7
1		1															1.0
8				8													2.0
8			3	3		1				1							2.2
						_				-							
1			1														1.5
		- 12	10	10	-			- 1			-						1.0
39 1	2	12	10 1	10	1	2		1			1						1.6 1.5
1				1													2.0
1		1															1.0
3																3	
3																ا	
17											2	4		9	1	1	18.0

B3 2013 Commitments by Minimum Term Distribution for Women — All Offenses Includes Additional Sentence Imposed

Page 5 of 8

	GRA	AND TOTALS
		VIOLATIONS
		ATTEMPTS
Compiled Laws	Offense N	Max. Penalty
750.321	Homicide - Manslaughter	15
	_	ATTEMPTS
750.321-A	Homicide - Manslaughter,	15
	Statutory Short Form	ATTEMPTS
750.321-C	Homicide - Manslaughter,	15
	Involuntary	ATTEMPTS
750.349B	Unlawful Imprisonment	15
750 25624	120K - M.	ATTEMPTS
750.3562A	Larceny - \$20K or More	10 ATTEMPTS
750.3563A	Larceny - \$1K - <\$20K	5
	, , , , , , , , , , , , , , , , , , , ,	ATTEMPTS
750.356A1	Larceny - From Motor Vehicle	e 5
		ATTEMPTS
750.356A3	Breaking & Entering-Vehicle Se	
	Trailer/House Trailer, w/Damag	
750.356C	Retail Fraud - 1st Degree	5
750 257	La constant de la con	ATTEMPTS
750.357	Larceny from Person	10 ATTEMPTS
750.357B	Weapons - Firearms -	5 ATTEMPTS
/30.33/6	Larceny	ATTEMPTS
750.360	Larceny in Building	4
7501500	Larcerry in Bananig	ATTEMPTS
750.3622A	Larceny by Conversion,	10
	\$20K or More	ATTEMPTS
750.3623A	Larceny by Conversion,	5
	\$1K - <\$20K	ATTEMPTS
750.377B	Malicious Destruction Fire/	4
	Police Property	ATTEMPTS
750.411A1B	False Report of Felony	4
750.411I	Ctalking Aggressated	ATTEMPTS 5
/50.4111	Stalking - Aggravated	5 ATTEMPTS
750.413	Motor Vehicle - Unlawful	5 ATTEMPTS
, 50.715	Drive Away	ATTEMPTS
	Directivay	

TOTAL*	.5	1	1.5	2	2.5	3	3.5	4	4.5	5	10	15	20	25	>25	LIFE	AVG
784	24	121	190	223	48	52	9	24	12	13	37	12		12	1	4	2.6
764	23	117	184	216	48	52	9	24	12	13	37	12		12	1	4	2.6
18	1	4	6	7													1.4
1				1													2.0
4						2		1			1						4.6
3		1	1				1										1.9
1						1											3.0
1				1													2.0
2				2													1.7
7	2		2	1	1	1											1.5
1					1												2.5
1		1															.6
104	5	23	28	39	1	6		2									1.5
1				1													1.7
11		2	3	3	3												1.7
3		2	1														1.0
24	2	4	10	6	1	1											1.4
1								1									4.0
1				1													2.0
1			1														1.2
2			1					1									2.7
3		1		1		1											1.9
13		5	3	4	1												1.4
1			1														1.5

Includes Additional Sentence Imposed Page 6 of 8

TOTAL*	.5	1	1.5	2	2.5	3	3.5	4	4.5	5	10	15	20	25	>25	LIFE	AVG
784	24	121	190	223	48	52	9	24	12	13	37	12		12	1	4	2.6
764	23	117	184	216	48	52	9	24	12	13	37	12		12	1	4	2.6
18	1	4	6	7													1.4
3		2	1														1.1
3				2							1						3.6
4		2	2														1.1
1				1													1.9
2			1								1						3.6
1				1													1.9
2										1		1					10.0
1												1					15.0
1						1											3.0
1				1													1.7
1					1												2.4
3				2							1						4.6
6		1	1		1					1	2						4.6
1			1														1.5
1						1											2.9
1											1						7.9
2			2														1.3
1									1								4.2
27			2	2	3	1		3	3	2	6	3		2			6.5

B3 2013 Commitments by Minimum Term Distribution for Women — All Offenses Includes Additional Sentence Imposed

Page 7 of 8

	GR	AND TOTALS
		VIOLATIONS
		ATTEMPTS
Compiled Laws	Offense	Max. Penalty
750.529A	Carjacking	LIFE
750152571	Carjacking	ATTEMPTS
750.530	Robbery - Unarmed	15
	,	ATTEMPTS
750.531-A	Bank Robbery	LIFE
	•	ATTEMPTS
750.5353A	Stolen Prop Receive &	5
	Conceal, \$1K - <\$20K	ATTEMPTS
750.5357	Stolen Prop Receive &	5
	Conceal, Motor Vehicle	ATTEMPTS
750.72-A	Arson - Dwelling House	20
		ATTEMPTS
750.73	Arson - Real Property	10
		ATTEMPTS
750.731	Arson - Second Degree	20
		ATTEMPTS
750.771D1	Arson - Preparation to Burn	10
750.014	Property, \$20K or More	ATTEMPTS
750.814	Domestic Violence - 3rd	2
750.81D1	Offense Office Accepted	ATTEMPTS
750.8101	Police Officer - Assault/ Resist/Obstruct	2 ATTEMPTS
750.81D2	Police Officer-Assault/Resist,	
730.0102	Obstruct, Causing Injury	ATTEMPTS
750.82	Felonious Assault	4
750.02	Telofficus Assault	ATTEMPTS
750.83	Assault w/ Intent to Murder	LIFE
755.55	rissaure ii, ziiteile te i iai aei	ATTEMPTS
750.84	Assault w/ Intent to do Grea	nt 10
	Bodily Harm Less Than Murde	er ATTEMPTS
750.89	Assault w/ Intent to Rob	LIFE
	While Armed	ATTEMPTS
752.7973D	Computers - Use to Commit	7
	Crime Max 4 yrs - <10 yrs	ATTEMPTS
752.811A	Breaking & Entering - Coin	3
	Operated Device	ATTEMPTS

TOTAL*	.5	1	1.5	2	2.5	3	3.5	4	4.5	5	10	15	20	25	>25	LIFE	AVG
784	24	121	190	223	48	52	9	24	12	13	37	12		12	1	4	2.6
764	23	117	184	216	48	52	9	24	12	13	37	12		12	1	4	2.6
18	1	4	6	7													1.4
																	6.0
1											1						6.0
24		3	4	5	3	4	3			2							2.3
1			1					1									1.2 3.6
1								1									
4				3		1											2.1
3		1	2														1.0
7		1	1		2						3						4.1
1		1															1.0
1				1													1.9
1												1					15.0
1								1									3.6
2		1	1														1.1
8		2	5		1												1.2
1		1															1.0
14	2	1	4	4	3												1.6
3											2	1					8.6
16	2	3	2	3	2		2			2							2.0
1					1												2.3
2		1		1													1.3
1	1																.5

Includes Additional Sentence Imposed Page 8 of 8

	G	RAND TOTALS
		VIOLATIONS
		ATTEMPTS
Compiled Laws	Offense	Max. Penalty
800.2811	Prisons-Furnish Contrabano	d 5
	to Prisoner in Prison	ATTEMPTS
801.2631	Jails - Furnish Contraband	5
	to Prisoner	ATTEMPTS
801.2632	Jails - Prisoner Possessing	5
	Contraband	ATTEMPTS

TOTAL*	.5	1	1.5	2	2.5	3	3.5	4	4.5	5	10	15	20	25	>25	LIFE	AVG
784	24	121	190	223	48	52	9	24	12	13	37	12		12	1	4	2.6
764	23	117	184	216	48	52	9	24	12	13	37	12		12	1	4	2.6
18	1	4	6	7													1.4
1			1														1.5
3		1	1	1													1.4
4		1	3														1.2

NOTES: Be sure to check for related offense codes when examining a particular type of crime. They may or may not be in sequential order or even on the same page.

Largest minimum term is reported.

When minimum terms exceed maximum penalties, that may be due to anomalies in criminal justice practices, habitualized offenses, database errors, etc.

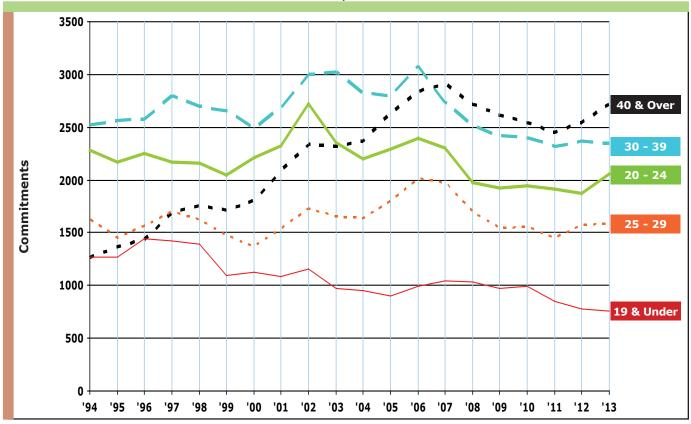
Each minimum term category is rounded up from the preceding category (for example, the ten-year category includes all minimums longer than five years up to exactly ten years).

Minimum term averages are based on raw data (with life sentences excluded from the calculations).

^{*} Sentences with Insufficient Information = 2.

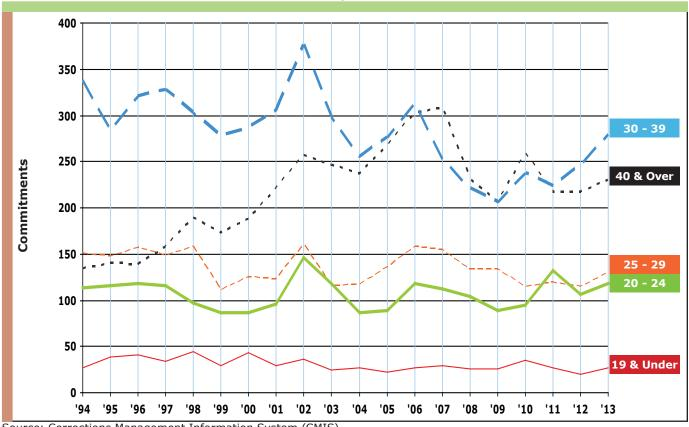
Commitments by Age for Men, 1994 - 2013 B4a

Includes Additional Sentence Imposed



Commitments by Age for Women, 1994 - 2013

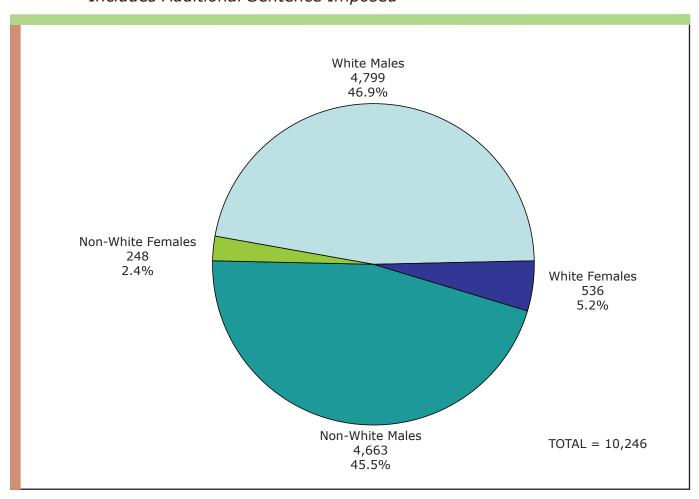
Includes Additional Sentence Imposed



B4b 2013 Commitments by Age, Race and Gender Includes Additional Sentence Imposed

AGE GROUP	TOTAL COMMITMENTS	MAL	E COMMITME	ENTS	FEMA	LE COMMITM	ENTS
		Total Male	White	Non-White	Total Female	White	Non-White
19 and Under	788	761	238	523	27	15	12
20 - 24	2,178	2,060	849	1,211	118	70	48
25 - 29	1,717	1,587	858	729	130	96	34
30 - 39	2,625	2,346	1,339	1,007	279	204	75
40 and Over	2,938	2,708	1,515	1,193	230	151	79
Totals	10,246	9,462	4,799	4,663	784	536	248

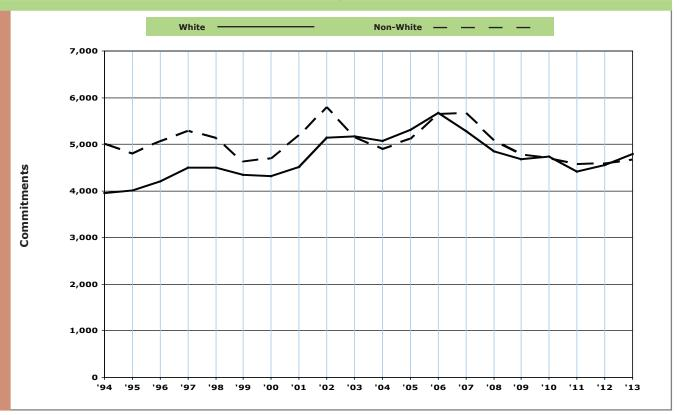
B5* 2013 Commitments by Race and Gender Includes Additional Sentence Imposed



^{*} Formerly B5b (2008).

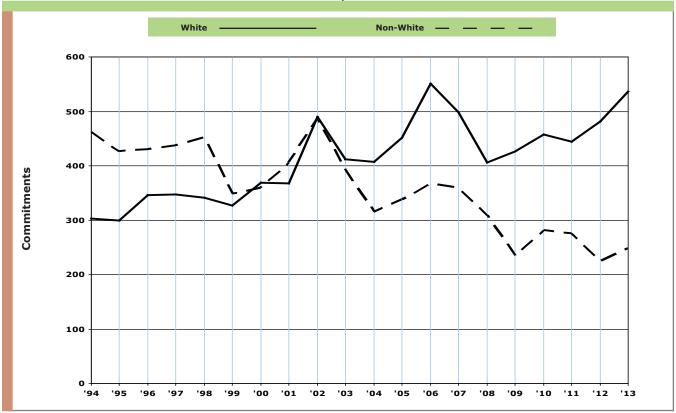
B5a Commitments by Race for Men, 1994 - 2013

Includes Additional Sentence Imposed

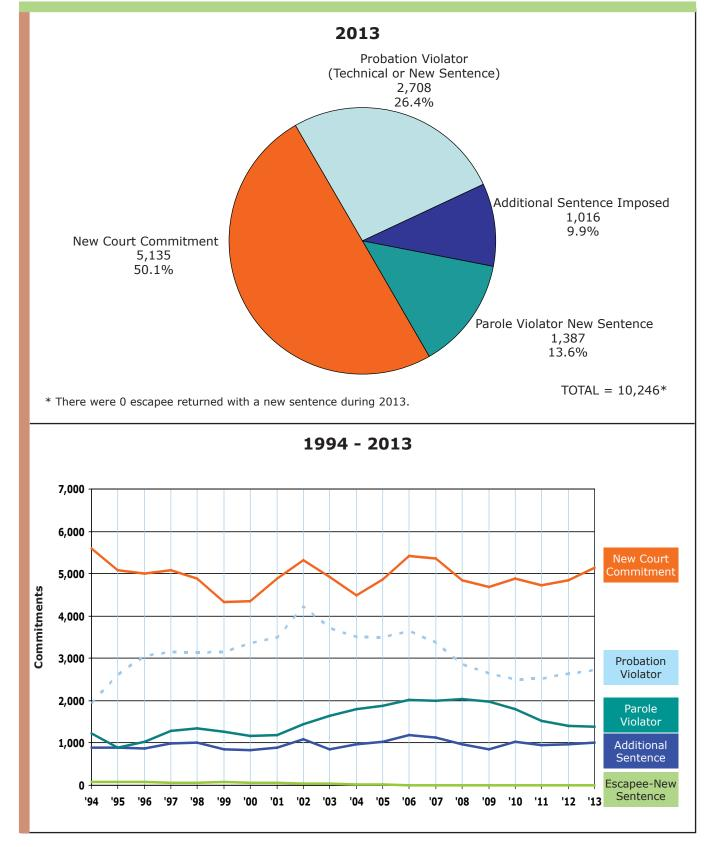


Commitments by Race for Women, 1994 - 2013

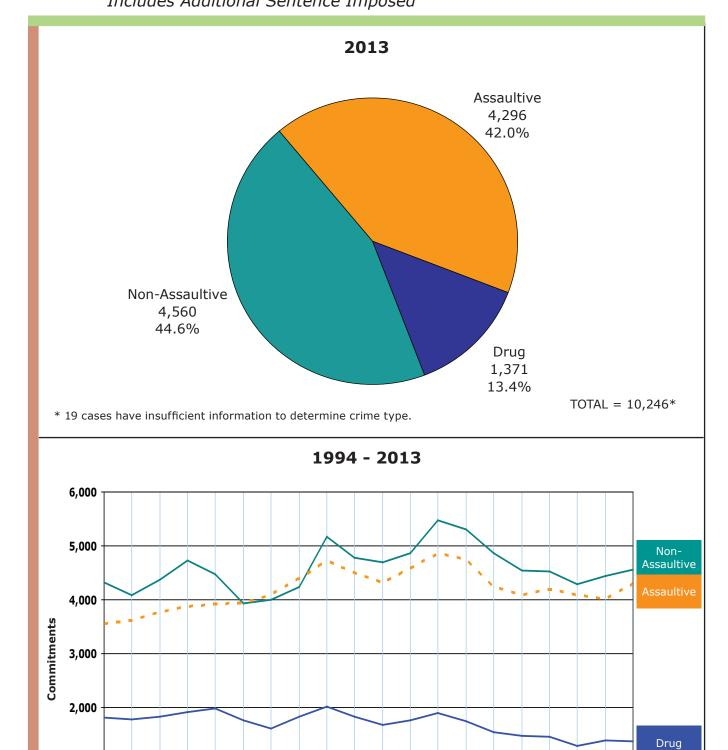
Includes Additional Sentence Imposed



B6 Commitments by Type Includes Additional Sentence Imposed



B7 Commitments by Major Crime Types Includes Additional Sentence Imposed



Source: Corrections Management Information System (CMIS)

'98

'99 '00

'96 '97

1,000

'94 '95

'05 '06

'07 '08

'09

'10 '11 '12 '13

'01 '02 '03 '04

Prisoner Population



This section presents descriptions of Michigan's Correctional facilities, and statistics regarding the characteristics of the prisoner population.

The **Map** on page C-2 shows the location of each Michigan prison, as well as a geographic breakdown of the Correctional Facilities Administration (CFA) regions. The map is followed by a description of each facility starting on page C-3.

Chart C shows a breakdown of the net operating capacity of the institutions by security level.

Table Ca shows the end-of-year institution population from 1999 through 2013.

Table Cb and **Cc** shows total prisoner population, prison commitments and Michigan census data from 1954 through 2013.

Beginning with **Table C1**, the total prisoner population is broken down by offense and minimum sentence. The total population includes prisoners housed in institutions, the SAI Prison program and the Intensive Reentry Program. **Tables C1a** through **C1c** reflect this information according to major crime categories (i.e., non-assaultive, drug and assaultive).

Table C2 reflects this same information for female prisoners, for all offenses.

The offenses in **Tables C1** and **C2** are sorted by Michigan Compiled Law (MCL) numbers and Prosecuting Attorney's Coordinating Council (PACC) codes (the sort order used since 1999). Since this

sort order keeps sequential codes together, similar crimes that have identical maximum penalties are not consolidated. This level of detail provides much richer information, but the reader must be careful to watch for related codes when attempting to examine the prison population frequency and minimum term distribution for a particular type of crime. For example, several separate offense codes now appear for the crime of first degree criminal sexual conduct (750.520B--) because each code represents a specific characteristic of the offense.

Tables C3 through **C3b** summarize the 2013 total prisoner population broken down by age, race and location.

The movement of prisoners into and out of the institution population during 2013 is summarized in **Table C4**. To demonstrate the effect of prisoner movement on the size of the institutional population, the table reports only the movements onto and off of the institution count. In other words, the table ignores movement types that do not affect the total count (e.g., movements *between* institutions).

Table C5 shows the number of escapes from secure DOC custody from 2006 through 2013.

Michigan Department of Corrections Correctional Facilities Map

As of December 31, 2013



full Includes reception centers

Note: October 2013, the Department entered into an agreement with Detroit Police Department/City of Detroit to house persons 17 years/or older arrested by the Detroit Police Department and/or the Michigan State Police but not yet arraigned. DDC opened at the location of the closed Mound Correctional Facility.

Source: Correctional Facilities Administration

Michigan Department of Corrections Facilities

December 31, 2013

- Alger Correctional Facility (LMF)
- Baraga Correctional Facility (AMF)
- Bellamy Creek Correctional Facility (IBC)
- Brooks, Earnest C. Correctional Facility (LRF)

Includes information for the West Shoreline Correctional Facility (MTF).

- Carson City Correctional Facility (DRF)
- Central Michigan Correctional Facility (STF)
- Chippewa Correctional Facility (URF)
- Cooper Street Correctional Facility (JCS)

Includes information for the Special Alternative Incarceration Facility (SAI).

- Cotton, G. Robert Correctional Facility (JCF)
- Egeler, Charles E. Reception And Guidance Center (RGC)
- Handlon, Richard A. Correctional Facility (MTU)
- Harrison, Gus Correctional Facility (ARF)
- Ionia Correctional Facility (ICF)
- Kinross Correctional Facility (KCF)
- Lakeland Correctional Facility (LCF)
- Macomb Correctional Facility (MRF)
- Marquette Branch Prison (MBP)
- Michigan Reformatory (RMI)
- Muskegon Correctional Facility (MCF)
- Newberry Correctional Facility (NCF)
- Oaks Correctional Facility (ECF)
- Ojibway Correctional Facility (OCF)
- Parnall Correctional Facility (SMT)
- Pugsley Correctional Facility (MPF)
- Saginaw Correctional Facility (SRF)
- Special Alternative Incarceration Facility (SAI)

Information regarding this facility can be found under the Cooper Street Correctional Facility (JCS).

- St. Louis Correctional Facility (SLF)
- Thumb Correctional Facility (TCF)
- West Shoreline Correctional Facility (MTF)

Information regarding this facility is listed under Brooks, Earnest C. Correctional Facility (LRF).

- Women's Huron Valley Correctional Facility (WHV)
- Woodland Center Correctional Facility (WCC)

2013 Facility Descriptions

Alger Correctional Facility (LMF)

Warden Catherine S. Bauman Deputy Warden Anthony Immel Deputy Warden Scott Sprader N6141 Industrial Park Drive Munising, MI 49862 (906) 387-5000; FAX (906) 387-5019

Opened: August 1990 Total Capacity: 896

Net Operating Capacity: 879 Age Limits: Males, 17 and older

Security Level: II and IV

Appropriation for FY 2013: \$26,374,200 Appropriated per diem for prisoner care and

custody: \$81.28

Baraga Correctional Facility (AMF)

Warden Thomas P. Mackie Deputy Warden Kenneth Tribley Deputy Warden Daniel LeSatz 13924 Wadaga Road Baraga, MI 49908-9204 (906) 353-7070; FAX (906) 353-8759

Opened: June 1993 Total Capacity: 896

Net Operating Capacity: 883 Age Limits: Males, 17 and older

Security Level: I and V

Appropriation for FY 2013: \$32,493,400 Appropriated per diem for prisoner care and

custody: \$100.70

Bellamy Creek Correctional Facility (IBC)

Warden Ken McKee Deputy Warden Patrick 'Tony' Trierweiler Deputy Warden Matthew Macauley 1727 W. Bluewater Hwy. Ionia, MI 48846 (616) 527-2510; FAX (616) 527-7089

Opened: December 2001 Total Capacity: 1,888

Net Operating Capacity: 1,868 Age Limits: Males, 17 and older Security Level: I, II and IV

Appropriation for FY 2013: \$41,177,200 Appropriated per diem for prisoner care and

custody: \$60.98

Brooks, Earnest C. Correctional Facility (LRF)

Warden Mary Berghuis Deputy Warden James Verboncouer Deputy Warden Shawn Brewer 2500 S. Sheridan Road Muskegon Heights, MI 49444 (231) 773-9200; FAX (231) 777-2097

Opened: June 1989 Total Capacity: 1,246

Net Operating Capacity: 1,233 Age Limits: Males, 17 and older Security Level: I, II and IV

Appropriation for FY 2013: \$47,064,800 Appropriated per diem for prisoner care and

custody: \$51.33

West Shoreline Correctional Facility (MTF)

Warden Mary Berghuis Deputy Warden Bobbi Smith 2500 S. Sheridan Drive Muskegon Heights, MI 49444 (231) 773-9200; FAX (231) 777-2097

Opened: October 1987 Total Capacity: 1,282

Net Operating Capacity: 1,275 Age Limits: Males, 17 and older

Security Level: Secure I

Appropriation information for FY 2013: Included in the budget of Brooks, Earnest C. Correctional Facility (LRF), above.

Carson City Correctional Facility (DRF)

Warden Willie Smith
Deputy Warden DeWayne Burton
Deputy Warden Laura Krick
10274 Boyer Rd.
Carson City, MI 48811
(989) 584-3941; FAX (989) 584-6535

Opened: August 1989 Consolidated (August, 2010): With Boyer Road Correctional Facility (OTF), which had opened in November 1987.

Total Capacity: 2,408

Net Operating Capacity: 2,383 Age Limits: Males, 17 and older Security Level: I, Secure I, II and IV

Appropriation for FY 2013: \$48,089,700 Appropriated per diem for prisoner care and

custody: \$54.00

Shading indicates facilities that have consolidated administrations.

Central Michigan Correctional Facility (STF)

Warden Jeffrey Larson Deputy Warden Erick Balcarcel Deputy Warden Fred Lockwood 320 N. Hubbard St. Louis, MI 48880 (989) 681-6668; FAX (989) 681-6678

Opened: February 1990, as Mid-Michigan Correctional Facility Consolidated (October, 2010): With Pine River Correctional Facility (SPR) - which had opened in January 2000.

Total Capacity: 2,404

Net Operating Capacity: 2,393 Age Limits: Males, 17 and older

Security Level: Secure I

Appropriation for FY 2013: \$41,383,300 Appropriated per diem for prisoner care and custody: \$44.39

Chippewa Correctional Facility (URF)

Warden Jeffrey Woods Deputy Warden Connie Horton Deputy Warden David Isard 4269 W. M-80 Kincheloe, MI 49784 (906) 495-2275; FAX (906) 495-5836

Opened: August 1989. Consolidated (August 2010): With Straits Correctional Facility (KTF), which had opened in May 1988.

Total Capacity: 2,086

Net Operating Capacity: 2,069 Age Limits: Males, 17 and older Security Level: I, II and IV

Appropriation for FY 2013: \$46,908,700 Appropriated per diem for prisoner care and custody: \$56.32

Cooper Street Correctional Facility (JCS)

Warden Joe Barrett Deputy Warden Willie Riley 3100 Cooper Street Jackson, MI 49201 (517) 780-6175; FAX (517) 780-6811

Opened: 1997 Total Capacity: 1,754

Net Operating Capacity: 1,737 Age Limits: Males, 17 and older

Security Level: Secure I

Appropriation for FY 2013: \$28,334,800 Appropriated per diem for prisoner care and

custody: \$43.15

Special Alternative Incarceration Facility (SAI)

Warden Joe Barrett
Deputy Warden Mary Jo Pass
18901 Waterloo Road
Chelsea, MI 48118

(734) 475-1368; FAX (734) 475-8414

Opened: 1988. Initially opened as a 90-day military 'Boot Camp' style program for male probationers, under the Department's Field Operations Administration (FOA), SAI has undergone several programmatic and operational transitions over its years in existence. For details, see 'Section I'.

Total Capacity: 184

Net Operating Capacity: 184

Appropriation for FY 2013: \$12,101,800 Appropriated per diem for prisoner care and

custody: \$80.94

Cotton, G. Robert Correctional Facility (JCF)

Warden Randall Haas Deputy Fredeane Artis Deputy Warden Cascelia Brown-Brandon 3500 N. Elm Road Jackson, MI 49201 (517) 780-5000; FAX (517) 780-5100

Opened: December 1985 Total Capacity: 1,974 Net Operating Capacity: 1,950 Age Limits: Males, 17 and older Security Level: I, Secure I, II and IV

Appropriation for FY 2013: \$39,996,300 Appropriated per diem for prisoner care and

custody: \$59.52

Egeler, Charles E. Reception and Guidance Center (RGC)

Warden Heidi Washington Deputy Warden Tim Kipp Deputy Warden Kim Cargor 3855 Cooper Street Jackson, MI 49201-7547 (517) 780-5600; FAX (517) 780-5814

Duane Waters Health Center:

(517) 780-5601; FAX (517) 780-5677

Opened: July 2002, as Charles Egeler Reception and Guidance Center (RGC).

Total Capacity: 1,382

Net Operating Capacity: 1,177 Age Limits: Males, 17 and older

Security Levels: I, II and Reception (Quarantine)

Appropriation for FY 2013: \$40,660,800 Appropriated per diem for prisoner care and

custody: \$77.75

Handlon, Richard A. Correctional Facility (MTU)

Warden Cathleen Stoddard A/Deputy Warden Shawn Young 1728 Bluewater Highway Ionia, MI 48846 (616) 527-3100; FAX (616) 527-3161

Opened: January 1958 Total Capacity: 1,295

Net Operating Capacity: 1,267 Age Limits: Males, 17 and older

Security Level: II

Appropriation for FY 2013: \$23,955,600 Appropriated per diem for prisoner care and

custody: \$47.80

Harrison, Gus Correctional Facility (ARF)

Warden Paul D. Klee Deputy Warden Sherman Campbell Deputy Warden Lee McRoberts 2727 E. Beecher Street Adrian, MI 49221 (517) 265-3900; FAX (517) 265-9542

Opened: March 1991. Consolidated (August 2009): With Parr Highway Correctional Facility (ATF), which had opened in May

1989.

Total Capacity: 2,370

Net Operating Capacity: 2,313 Age Limits: Males, 18 and older Security Level: I, Secure I, II and IV

Appropriations for FY 2013: \$45,306,100 Appropriated per diem for prisoner care and

custody: \$53.00

Ionia Correctional Facility (ICF)

Warden Cathleen Stoddard Deputy Warden Nannette Norwood Deputy Warden Erica Huss 1576 W. Bluewater Highway Ionia, MI 48846 (616) 527-6331; FAX (616) 527-6863

Opened: May 1987 Total Capacity: 706

Net Operating Capacity: 656 Age Limits: Males, 17 and older

Security Level: II and V

Appropriation for FY 2013: \$30,814,200 Appropriated per diem for prisoner care and

custody: \$129.09

Kinross Correctional Facility (KCF)

Warden Duncan MacLaren
Deputy Warden Kathy Olson
Deputy Warden Jerry Harwood
16770 S. Water Tower Drive
Kincheloe, MI 49788
(906) 495-2282; FAX (906) 495-5837

Opened: January 1978 Total Capacity: 1,910

Net Operating Capacity: 1,882 Age Limits: Males, 17 and older

Security Level: I and II

Appropriation for FY 2013: \$34,399,400 Appropriated per diem for prisoner care and

custody: \$52.39

Lakeland Correctional Facility (LCF)

Warden Bonita Hoffner Deputy Warden Linda Beckwith 141 First Street Coldwater, MI 49036 (517) 278-6942; FAX (517) 279-0327

Opened: Annex - December 1985; Medium Unit - June 1986

Total Capacity: 1,466

Net Operating Capacity: 1,458 Age Limits: Males, 17 and older

Security Level: II

Appropriation for FY 2013: \$24,469,800 Appropriated per diem for prisoner care and

custody: \$50.18

Macomb Correctional Facility (MRF)

Warden Kenneth Romanowski Deputy Warden Darrell Steward Deputy Warden George Stephenson 34625 26 Mile Road New Haven, MI 48048 (586) 749-4900; FAX (586) 749-4927

Opened: January 1993 Total Capacity: 1,416

Net Operating Capacity: 1,389 Age Limits: Males, 17 and older Security Level: Level I, II and IV

Appropriation for FY 2013: \$32,521,900 Appropriated per diem for prisoner care and

custody: \$64.75

Marquette Branch Prison (MBP)

Warden Robert Napel Deputy Warden James Alexander Deputy Warden Shane Place 1960 U.S. 41 South Marquette, MI 49855 (906) 226-6531; FAX (906) 226-6556

Opened: 1889 Total Capacity: 1,119

Net Operating Capacity: 1,102 Age Limits: Males, 18 and older

Security Level: I and V

Appropriation for FY 2013: \$38,421,600 Appropriated per diem for prisoner care and

custody: \$87.65

Michigan Reformatory (RMI)

Warden Carmen D. Palmer Deputy Gregory Skipper Deputy Warden Scott Schooley 1342 West Main Street Ionia, MI 48846 (616) 527-2500; FAX (616) 527-2936

Opened: 1877. Closed 2001, when Bellamy Creek Correctional Facility opened. Reopened November, 2007 to house prisoners vacated from the closure of Riverside

Correctional Facility (RCF).

Total Capacity: 1,316 Net Operating Capacity: 1,288 Age Limits: Males, 17 and older

Security Level: II and IV

Appropriation for FY 2013: \$35,416,700 Appropriated per diem for prisoner care and custody: \$72.52

Muskegon Correctional Facility (MCF)

Warden Sherry Burt Deputy Warden Shane Jackson 2400 S. Sheridan Drive Muskegon, MI 49442 (231) 773-3201; FAX (231) 773-3657

Reopened: October 1, 2012 Total Capacity: 1,321

Net Operating Capacity: 1,305 Age Limits: Males, 17 and older

Security Level: II

Appropriation for FY 2013: \$22,867,600 Appropriated per diem for prisoner care and

custody: \$46.82

MCF opened in 1974. It was a Security Level II facility and housed males 17 and older. MCF closed in February 2010. It re-opened in April 2010, specifically to house prisoners in beds contracted for by the State of Pennsylvania. Following contract withdrawal, it closed in May 2011. MCF re-opened in October 2012.

Newberry Correctional Facility (NCF)

Warden Mitch Perry Deputy Warden Cecil Daley 13747 E County Road 428 Newberry, MI 49868 (906) 293-6200; FAX (906) 293-6284

Opened: January 1996 Total Capacity: 1,108 Net Operating Capacity: 1,107 Age Limits: Males, 17 and older Security Level: Secure I

Appropriation for FY 2013: \$22,972,500 Appropriated per diem for prisoner care and

custody: \$64.35

Oaks Correctional Facility (ECF)

Warden Cindi Curtin
Deputy Warden Tim Ball
Deputy Warden Rick Sharp
1500 Caberfae Highway
Manistee, MI 49660-9200
(231) 723-8272; FAX (231) 723-4278

Opened: March 1992 Total Capacity: 1,154 Net Operating Capacity

Net Operating Capacity: 1,126 Age Limits: Males, 17 and older

Security Level: II and IV

Appropriation for FY 2013: \$35,698,700 Appropriated per diem for prisoner care and

custody: \$84.61

Ojibway Correctional Facility (OCF)

Warden Linda Tribley Deputy Warden Dan Quigley N. 5705 Ojibway Road Marenisco, MI 49947-9771 (906) 787-2217; FAX (906) 787-2324

Opened: July 2000 Total Capacity: 1,182

Net Operating Capacity: 1,182 Age Limits: Males, 17 and older Security Level: Secure I

Appropriation for FY 2013: \$20,628,900 Appropriated per diem for prisoner care and

custody: \$51.85

Parnall Correctional Facility (SMT)

Warden Randall Haas Deputy Warden Ken Ryan 1780 E. Parnall Jackson, MI 49201-7138 (517) 780-6004; FAX (517) 780-6399

Opened: 1926. Became separate facility under State Prison of Southern Michigan break-up plan, October 1994.

Total Capacity: 1,695

Net Operating Capacity: 1,690 Age Limits: Males, 17 and older

Security Level: I

Appropriation for FY 2013: \$29,173,200 Appropriated per diem for prisoner care and custody: \$47.63

Pugsley Correctional Facility (MPF)

Warden Shirlee Harry Deputy Warden David Pratt 7401 E. Walton Road Kingsley, MI 49649 (231) 263-5253; FAX (231) 263-7606

Opened: January, 2001 Total Capacity: 1,344 Net Operating Capacity: 1,341 Age Limits: Males, 17 and older Security Level: Secure I

Appropriation for FY 2013: \$22,131,700 Appropriated per diem for prisoner care and custody: \$45.18

Saginaw Correctional Facility (SRF)

Warden Lloyd Rapelje Deputy Warden O'Bell T. Winn Deputy Warden Don Ricumstrict 9625 Pierce Road Freeland, MI 48623 (989) 695-9880; FAX (989) 695-6662

Opened: August 1993 Total Capacity: 1,488

Net Operating Capacity: 1,465 Age Limits: Males, 17 and older Security Level: I, II and IV

Appropriation for FY 2013: \$32,043,200 Appropriated per diem for prisoner care and

custody: \$59.32

St. Louis Correctional Facility (SLF)

Warden Steven Rivard
Deputy Warden Mark McCullick
Deputy Warden Kelly Barnett
8585 N. Croswell Road
St. Louis, MI 48880
(989) 681-6444; FAX (989) 681-2425

Opened: 1999 Total Capacity: 1,176

Net Operating Capacity: 1,156 Age Limits: Males, 17 and older

Security Level: IV

Appropriation for FY 2013: \$33,705,200 Appropriated per diem for prisoner care and

custody: \$75.32

Thumb Correctional Facility (TCF)

Warden David Bergh Deputy Warden Lori Gidley Deputy Warden Lance Schuhmacher 3225 John Conley Drive Lapeer, MI 48446 (810) 667-2045; FAX (810) 667-2048

Opened: October 1987 Total Capacity: 1,216 Net Operating Capacity: 1,154 Age Limits: Males, all ages Security Level: II

Appropriation for FY 2013: \$30,579,700 Appropriated per diem for prisoner care and custody: \$68.73

Women's Huron Valley Correctional Facility (WHV)

Warden Millicent Warren
Deputy Warden Custody David Johnson
Deputy Warden Housing Jodi DeAngelo
Deputy Warden Programs Karri Osterhout
3201 Bemis Road
Ypsilanti, MI 48197-0911
(734) 572-9900; FAX (734) 572-9499

In 2004, the Huron Valley Correctional Facility (HVM) and the Huron Valley Center (HVC) were integrated into the Huron Valley Complex.

Effective May 2009, the Huron Valley Complex changed to Women's Huron Valley Correctional Facility.

Total Capacity: 2,123

Net Operating Capacity: 2,059 Age Limits: Females, 17 and older Security Level: I, Secure I, II and IV

Appropriation for FY 2013: \$58,902,000 Appropriated per diem for prisoner care and custody: \$86.20

Woodland Center Correctional Facility (WCC)

Warden Joan Roggenbuck Deputy Warden Lucille Evans 9036 E. M-36 Whitmore Lake, MI 48189 (734) 449-3900; FAX (734) 449-3904

Opened: April 2009. Formerly W. J. Maxey Boy's Training School, WCC offers psychiatric treatment to male prisoners with severe mental health symptoms. One housing unit houses Level I General Population prisoners for facility work crews. A 23 bed Infirmary offers medical services to mentally ill and general population prisoners including dialysis.

Total Capacity: 352

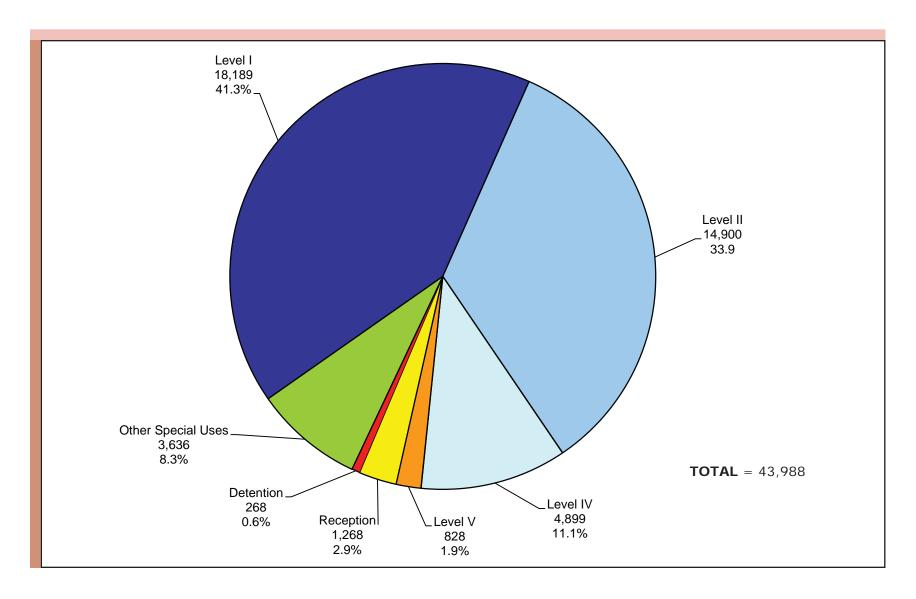
Net Operating Capacity: 328 Age Limits: Males, 17 and older

Security Level: I, IV

Appropriation for FY 2013: \$23,813,800 Appropriated per diem for prisoner care and

custody: \$198.91

Net Operating Capacity by Security Level As of December 31, 2013



SOURCE: MDOC Capacity Certification Survey

	1
C	a

Year	Year-End Population	Numerical Change	Percent Change
1999	44,500	679	1.5
2000	45,821	1,321	3.0
2001	47,317	1,496	3.3
2002	49,459	2,142	4.5
2003	48,887	(572)	(1.2)
2004	48,557	(330)	(0.7)
2005	49,377	820	1.7
2006	51,454	2,077	4.2
2007	50,203	(1,251)	(2.4)
2008	48,686	(1,517)	(3.0)
2009	45,478	(3,208)	(6.6)
2010	44,113	(1,365)	(3.0)
2011	42,904	(1,209)	(2.7)
2012	43,594	690	1.6
2013	43,704	110	0.3
55,000			
50,000			
45,000			
40,000			
35,000			
30,000			
25,000			· · · · · · · · · · · · · · · · · · ·
25,000			
20,000			
15,000			
10,000			
5,000			
o	- ; 	- i i i i	

SOURCE: Client Census Reports

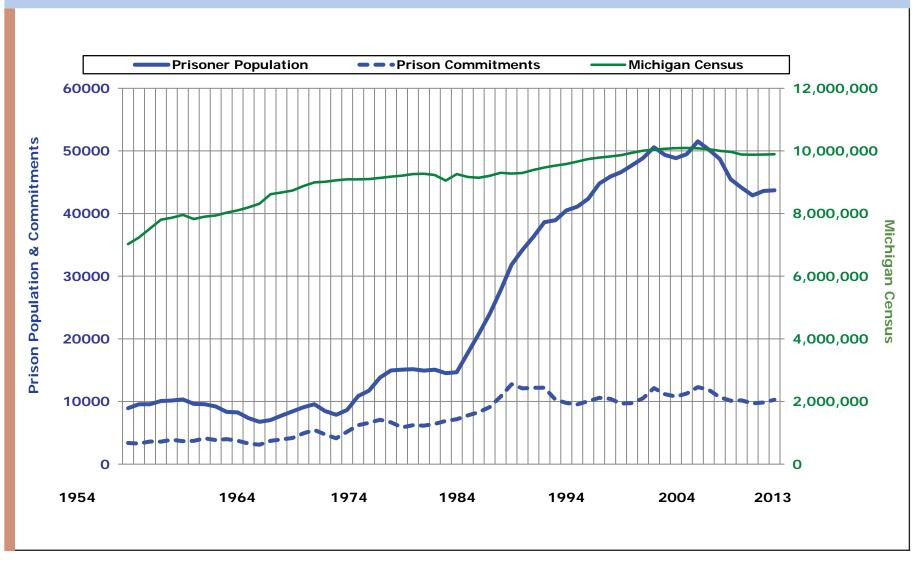


Total Prisoner Population, Prison Commitments and Michigan Census: 1954 - 2013

	Total Prisoner	Prison Commitments	Michigan
Year	Population 1	(Incl. Add. Sentence Imposed)	Census
1954	8,912	3,386	7,024,000
1955	9,571	3,270	7,236,000
1956	9,547	3,601	7,516,000
1957	10,071	3,588	7,803,000
1958	10,138	3,890	7,866,000
1959	10,334	3,667	7,960,000
1960	9,622	3,706	7,823,194
1961	9,550	4,123	7,903,000
1962	9,197	3,832	7,939,000
1963	8,338	3,990	8,030,000
1964	8,264	3,741	8,100,000
1965	7,345	3,280	8,199,283
1966	6,754	3,088	8,314,070
1967	7,037	3,719	8,615,000
1968	7,743	3,950	8,675,000
1969	8,409	4,169	8,734,000
1970	9,079	4,907	8,875,083
1971	9,547	5,446	8,996,000
1972	8,471	4,734	9,013,475
1973	7,874	4,114	9,061,000
1974	8,630	5,172	9,094,000
1975	10,855	6,218	9,092,000
1976	11,737	6,596	9,100,000
1977	13,824	7,071	9,138,000
1978	14,944	6,681	9,181,000
1979	15,063	5,843	9,207,000
1980	15,148	6,212	9,262,078
1981	14,923	6,138	9,270,000
1982	15,082	6,409	9,227,300
1983	14,508	6,897	9,050,282
1984	14,658	7,154	9,262,044
1985	17,744	7,767	9,170,000
1986	20,739	8,289	9,143,600
1987	23,977	9,092	9,205,800
1988	27,720	10,759	9,300,100
1989	31,834	12,760	9,273,300
1990	34,209	12,099	9,295,297 (actual)
1991	36,293	12,179	9,395,022
1992	38,628	12,191	9,470,323
1993	38,942	10,299	9,529,240
1994	40,501	9,751	9,584,481
1995	41,112	9,523	9,659,871
1996	42,349	10,047	9,739,184
1997	44,771	10,575	9,785,450
1998	45,879	10,433	9,820,231
1999	46,617	9,656	9,863,775
2000	47,718	9,743	9,938,444 (actual)
2001	48,849	10,498	10,004,341
2002	50,591	12,138	10,037,303
2003	49,357	11,167	10,065,881
2004	48,831	10,772	10,090,280
2005	49,493	11,273	10,093,266
2006	51,515	12,283	10,083,878
2007	50,233	11,851	10,049,790
2008	48,713	10,678	10,003,422
2009	45,478	10,130	9,969,727
2010	44,113	10,175	9,883,640 (actual)
2011	42,904	9,694	9,876,187
2012	43,594	9,848	9,883,360
2013	43,704	10,246	9,895,622
		+ · · · · · · · · · · · · · · · · · · ·	.,,

¹ Total Prisoner Population includes prisoners in the institutions and the SAI - Prison program (and Community Residential Programs in the relevant years). **SOURCES:** Client Population - Prisoner Census Report; Commitments - Corrections Management Information System (CMIS); Michigan Census - U.S. Census Bureau. Figures for the years 1990, 2000 and 2010 reflect actual Census data.

Trends in Prisoner Population, Prison Commitments and Michigan Census: 1954 - 2013



NOTES: Total Prisoner Population includes prisoners in the institutions and camps and the SAI - Prison program (and Community Residential Programs in the relevant years). Prison Commitments include additional sentence imposed.

SOURCES: Prisoner Population - Client Census Report; Commitments - Corrections Management Information System (CMIS); Michigan Census - U.S. Census Bureau. Figures for the years 1990, 2000 and 2010 reflect actual Census data.

2013 Total Prisoner Population by Minimum Term Distribution - All Offenses

Page 1 of 22

			TOTAL*	.5	1	1.5	2	2.5	3	3.5	4	4.5	5	10	15	20	25	>25	LIFE	AVG
	GRAND	TOTALS	43,704	253	1,994	2,993	5,205	1,639	2,429	848	1,571	808	2,267	7,367	4,003	2,430	1,886	2,306	5,160	9.0
	VIOI	_ATIONS	42,394	201	1,837	2,836	5,047	1,607	2,401		1,565	802	2,251	7,333	3,978	2,410	1,870	2,294	5,136	9.1
	ΓA	TEMPTS	765	52	157	157	158	32		22	6	6	16	34	25		16	12	24	3.9
Compiled Law		Penalty						-												1
28.2931	State ID Card - False Application	5	2		1	1														1.2
20.2931	State 1D Card - Faise Application	ATTEMPTS			l '	l '														1.2
28.2951B-A	State ID Card - Alter/Forge/Use	5	2		1	1														1.2
20.273 TD-A	to Commit Felony or Misdemeanor	ATTEMPTS	2		'	l '														1.2
28.2952-A	State ID Card - Alter/Forge Intent to	5	1	1	-															.5
20.2732-A	Deliver/Possess 2 or More	ATTEMPTS	'	'																
28.729	Sex Offender - Fail to Register	4	170	5	48	67	29	11	3	2	5									1.4
20.727	Sex Offerider Tail to Register	ATTEMPTS	2	1	1	"	/		3	_	ا									.7
28.7291A	Sex Offender - Fail to Register	4	3	<u> </u>	<u> </u>	1	1				1									2.4
20.72717	Tall to Register	ATTEMPTS	1		1	l '					·									.6
28.7291B	Sex Offender - Fail to Register,	7.1.12.111.13	36	1	6	12	11	1	2		3									1.7
	2nd Offense	ATTEMPTS																		i I
28.7291C	Sex Offender - Fail to Register,	10	9		2	2	4	1												1.6
	3rd Offense	ATTEMPTS																		i I
28.7292	Sex Offenders - Failure to	MISD	34		17	11	4	1	1											1.3
	Comply w/ Duties	ATTEMPTS																		i I
28.7292C	Sex Offender - Fail to Report,	4	2		2															1.0
	3rd Offense	ATTEMPTS																		i I
257.233A6	Motor Vehicles - Odometer	5	1			1														1.2
	Tampering	ATTEMPTS																		i I
257.254	Motor Vehicle Code - Intent to	10	4		2	1		1												1.5
	Pass False Title	ATTEMPTS																		
257.257	License Documents/Plates -	5	4			2			1	1										2.1
	Forgery	ATTEMPTS																		
257.602A2	Police Officer - Flee - 4th Degree	2	37		7	21	7				1			1						1.6
	(Vehicle Code)	ATTEMPTS																		
257.602A3-A	Police Officer - Flee - 3rd Degree	5	258	4	61	64	69	22	18	5	4	2	2	6		1				1.9
	(Vehicle Code)	ATTEMPTS	2	1	1															.7
257.602A4	Police Officer - Flee - Serious	4	1								1									4.0
057 (0044 4	Bodily Injury (Vehicle Code)	ATTEMPTS	110				0.4		40	4				- 10						
257.602A4-A	Police Officer - Flee - 2nd Degree	10	110	3	6	7	24	11	19	4	9	2	6	18					1	3.2
257.602A5	(Vehicle Code)	ATTEMPTS 15	3									2		1						6.1
257.0UZA5	Police Officer - Flee - 1st Degree (Vehicle Code)	ATTEMPTS	3									2		'						0.1
257.617	Fail to Stop at Accident - Serious	5 ATTEMPTS	16		_	4	5	2	3	1				1						2.3
237.017	Impairment/Death	ATTEMPTS	10			1 1	3		<u>ا</u>	'				'						1.2
257.6173	Fail to Stop at Accident - At Fault	15	11		-	 	1	1	1	1		1	1	4	1					5.6
237.0173	Death Result	ATTEMPTS	11				'	'	'	'		'	'	4	'					3.0
	Douth Nesult	ATTENT 13									\Box							\Box		

2013 Total Prisoner Population by Minimum Term Distribution - All Offenses

Page 2 of 22

			TOTAL*	.5	1	1.5	2	2.5	3	3.5	4	4.5	5	10	15	20	25	>25	LIFE	AVG
	GRAND	TOTALS	43,704	253	1,994	2,993	5,205	1,639	2,429	848	1,571	808	2,267	7,367	4,003	2,430	1,886	2,306	5,160	9.0
	VIO	LATIONS	42,394	201	1,837	2,836	5,047	1,607	2,401	826	1,565	802	2,251	7,333	3,978	2,410	1,870	2,294	5,136	9.1
	A	TTEMPTS	765	52	157	157	158	32	28	22	6	6	16	34	25		16	12	24	3.9
Compiled Law	rs Offense Max	. Penalty																		1
257.62510C	Operating Vehicle Intoxicated -	1	1				1													1.9
237.023100	3rd Offense	ATTEMPTS					·													'/
257.6254	Operating Vehicle Intoxicated,	15	168		1		7	8	16		22	1	30	68	11	2		1	1	6.2
20710201	Causing Death	ATTEMPTS	1			1	·							00		_			·	1.5
257.6254A	Operating Vehicle Intoxicated,	15	5			 		1	1				1	2						4.5
	Causing Death	ATTEMPTS						-						_						
257.6255-A	Operating Vehicle Intoxicated,	5	65	1	4	10	19	8	12	1	2		2	4	2					2.8
	Causing Serious Injury	ATTEMPTS	1			1														1.3
257.6256	Operating Vehicle Intoxicated,	5	1								1									4.0
	Impaired - 3rd Felony	ATTEMPTS																		l
257.6256D	Operating Vehicle Intoxicated,	5	829	11	116	222	249	76	93	20	33		5	4						1.9
	Contr. Sub 3rd Offense	ATTEMPTS	1						1											3.0
257.6257A2	Operating Vehicle Intoxicated,	5	9			5	2				1		1							2.2
	w/ Occupant <16 - 2nd+ Offense	ATTEMPTS																		l
257.6263	Driving - Reckless - Causing Serious	5	3		1			1			1									2.4
	Impairment of Body Function	ATTEMPTS																		
257.6264	Driving - Reckless - Causing Death	15	14				1	2	1	1	2		1	5	1					4.8
		ATTEMPTS																		
257.903	Motor Vehicle Code, False	5	3		2	1														1.1
	Certification	ATTEMPTS																		
257.9044	Operate - License Susp./Rev./	15	22			1	1	1	5	1	3	1	2	4	2	1				5.5
	Denied, Causing Death	ATTEMPTS	1				1													1.9
257.9045	Operate - License Susp./Rev./	5	9			2	4	1	1		1									2.2
007.0004	Denied, Causing Serious Injury	ATTEMPTS																		0.0
287.3231	Dangerous Animal,	15	1				1													2.0
287.3232	Causing Death	ATTEMPTS 4	1										1							5.0
287.3232	Dangerous Animal, Causing Serious Injury	ATTEMPTS	l l										'							5.0
324.801764	Marine Safety, Operating Under	15	1											1						8.3
324.001704	Influence, Death	ATTEMPTS	'											'						0.5
333.17766C1	Contr. Sub Ephedrine/Pseudo-	2	1			1					\vdash									1.3
333.1770001	ephedrine Posses >12 grams	ATTEMPTS	'			'														1.5
333.5210	AIDS - Sexual Penetration w/	4	6		1	3			1		1									2.0
333.3210	Uninformed Partner	ATTEMPTS			ĺ .						'									
333.73413	Contr. Sub Imitation Mfg/	2	10	2	2	2	1	2	1											1.5
	Distribution	ATTEMPTS		_		-		_												
333.74012A1	Contr. Sub Del/Mfg 1,000+	LIFE	149										2	22	32	27	11	11	44	16.3
	Grams (Narc. or Cocaine)	ATTEMPTS	3													2		1		26.2

2013 Total Prisoner Population by Minimum Term Distribution - All Offenses

Page 3 of 22

		TOTAL*	.5	1	1.5	2	2.5	3	3.5	4	4.5	5	10	15	20	25	>25	LIFE	AVG
GRAND 1	TOTALS	43,704	253	1,994	2,993	5,205	1,639	2,429	848	1,571	808	2,267	7,367	4,003	2,430	1,886	2,306	5,160	9.0
VIOL	ATIONS	42,394	201	1,837	2,836	5,047	1,607	2,401	826	1,565	802	2,251	7,333	3,978	2,410	1,870	2,294	5,136	9.1
AT	TEMPTS	765	52	157	157	158	32	28	22	6	6	16	34	25	20	16	12	24	3.9
Compiled Laws Offense Max.	Penalty																		
333.74012A2 Contr. Sub Del/Mfg 450 - 999	30	81						1		2	1	2	25	24	23	3			13.2
Grams (Narc. or Cocaine)	ATTEMPTS																		
333.74012A3 Contr. Sub Del/Mfg 50 - 449	20	370			3	11	4	12	6	20	19	30	223	31	5	2		4	7.5
Grams (Narc. or Cocaine)	ATTEMPTS	3			1	2													1.7
333.74012A4 Contr. Sub Del/Mfg Under 50	20	873	13	112	172	223	75	108	30	45	5	27	51	9	1	2			2.5
Grams (Narc. or Cocaine)	ATTEMPTS	56	5	38	4	7				1			1						1.2
333.74012B-A Contr. Sub Del/Mfg (Sched. 1-3),	7	62		12	19	19	4	7	1										1.7
Except Marijuana	ATTEMPTS	1						1											3.0
333.74012B1 Contr. Sub Del/Mfg Meth/Ecstasy	20	222			3	11	4	29	9	17	34	24	79	11	1				5.3
200 740400 4 0 4 0 4 0 1 0 1 14 14 14	ATTEMPTS	2		- 1								1	1						6.4
333.74012C-A Contr. Sub Del/Mfg (Sched. 4)	4 ATTEMPTS	8		1	2	5													1.7
333.74012D1 Contr. Sub Del/Mfg 45 or More	15	8				1	4	2					1						2.8
Kilograms Marijuana	ATTEMPTS	2		1		'	1						'						1.7
333.74012D2 Contr. Sub Del/Mfg 5 to <45	7	15		1	3	6	3					1	1						2.3
Kilograms Marijuana	ATTEMPTS	"					Ĭ												
333.74012D3 Contr. Sub Del/Mfg Marijuana	4	165	3	42	54	43	7	10	3	3									1.6
	ATTEMPTS	4	2		1	1													.9
333.74012F Prescription Forms - Del/Mfg/	7	1		1															1.0
Intent	ATTEMPTS																		
333.7401A Contr. Sub Delivery to Commit	20	1													1				20.0
Criminal Sexual Conduct	ATTEMPTS																		
333.7401C2A Contr. Sub Operate/Maintain Lab	10	26			3	6	2	2	5	1		3	3	1					3.5
333.7401C2B Contr. Sub Operate/Maintain Lab	ATTEMPTS 20	19						2	1		1		8	2					/ /
Near Minor	ATTEMPTS	19							1	2	ı	3	ö	2					6.6
333.7401C2C Contr. Sub Operate/Maintain Lab	20	44				3	1	10	1	6	6	4	12		1				4.7
Involving Hazardous Waste	ATTEMPTS	""				ا ا	'	10	١ ' ا	υ °	U		12		'				4.7
333.7401C2D Contr. Sub Operate/Maintain Lab	20	16						2		1	1	2	9	1					6.5
Near Specified Places	ATTEMPTS	'						_				_	•						
333.7401C2E Contr. Sub Operate/Maintain Lab	25	9				1		1	1	3			3						4.8
Involving Firearm	ATTEMPTS																		
333.7401C2F Contr. Sub Operate/Maintain Lab	20	482		1	8	34	16	95	17	36	65	56	143	11					4.6
Involving Meth	ATTEMPTS	4			1	1		1					1						3.1
333.74022B Contr. Sub Create/Del./Intent	5	2						1				1							4.0
Counterfeit (Sched. 1-3)	ATTEMPTS																		
333.74022C Contr. Sub Create/Del./	4	1			1														1.2
Counterfeit Sub. (Sched. 4)	ATTEMPTS					$oxed{oxed}$									oxdot				

2013 Total Prisoner Population by Minimum Term Distribution - All Offenses

Page 4 of 22

		TOTAL*	.5	1	1.5	2	2.5	3	3.5	4	4.5	5	10	15	20	25	>25	LIFE	AVG
	GRAND TOTALS	43.704	253	1.994		-	1,639			1,571		2,267			-			5,160	9.0
	VIOLATIONS	42,394				5,047	,	' '		1,565							2,294		9.1
	ATTEMPTS	765	52	157	157	158	32		22	6	6	16	34	25		16	12	24	3.9
Compiled Laws Offense	Max. Penalty	, 55	"-	.07			02						0.					- '	0.7
333.74022E Contr. Sub Create/		7				1	1	2	1	1		1							3.2
Analogue	ATTEMPTS	,				'	'		'	· '		'							3.2
333.74032A1 Contr. Sub Possess		22											4	2				16	10.6
Grams (Narcotic)	ATTEMPTS													_					
333.74032A2 Contr. Sub Possess		11										1	4	4	1		1		13.1
Grams (Narcotic)	ATTEMPTS																		
333.74032A3 Contr. Sub Possess	s 50 - 449	52				2	3	4		4	4	4	25	3	2			1	6.8
Grams (Narcotic)	ATTEMPTS																		
333.74032A4 Contr. Sub Possess		4		1		1	1	1											2.1
Grams (Narcotic)	ATTEMPTS																		
333.74032A5 Contr. Sub Possess		313	20	78	104	64	20	21	1	4			1						1.5
(Narcotic)	ATTEMPTS	6	4	2	10		- 4												.5
333.74032B-A Contr. Sub Possess		32		12	10	8	1	1											1.4
Analogues/Sched. 1- 333.74032B1 Contr. Sub Possess		198		17	35	69	18	27	10	10	2	5	5						2.3
Methamphetamine	ATTEMPTS	8		17	3	4	10	21	10	10		1	5						2.3
333.74032D Contr. Sub Possess		11	2	4	5							-							1.0
	ATTEMPTS																		
333.7405D Contr. Sub Maintai	n Drug 2	10		4	3	3													1.2
House	ATTEMPTS																		
333.74071C Contr. Sub Obtain	by Fraud 4	15	1	4	2	7		1											1.5
	ATTEMPTS	2			2														1.4
333.7407A1-A Contr. Sub Attemp	•	1											1						10.0
	ATTEMPTS																		
333.74101-A Contr. Sub Deliver		4											2	2					11.5
<50 Grams (Narcotic 333.74101-D Contr. Sub Deliver	,	5				2	1	1		1									2.6
Sched. 4 and Marijua	,	5					'	'		'									∠.0
333.74102-A Contr. Sub Deliver		8		1	1	2		2		1			1						2.9
School Prop. (Narc/C	· ·							-		'			'						,
333.74103 Contr. Sub Intent I		3				3													2.0
<50 Grams, School F	Prop (Narc.) ATTEMPTS																		
400.601-B Fraud - Welfare, Ove		1				1													1.9
	ATTEMPTS																		
400.602-B Fraud - Welfare, Failu		1			1														1.2
Inform, Over \$500	ATTEMPTS																		
436.17012 Alcohol - Sell/Furnish		1				1													2.0
Causing Death	ATTEMPTS																		

2013 Total Prisoner Population by Minimum Term Distribution - All Offenses

Page 5 of 22

				TOTAL*	.5	1	1.5	2	2.5	3	3.5	4	4.5	5	10	15	20	25	>25	LIFE	AVG
		GRAND	TOTALS	43,704	253	1,994	2,993	5,205	1,639	2,429	848	1,571	808	2,267	7,367	4,003	2,430	1,886	2,306	5,160	9.0
		VIO	LATIONS	42,394	201	1,837	2,836	5,047	1,607	2,401	826	1,565	802	2,251	7,333	3,978	2,410	1,870	2,294	5,136	9.1
		A	TTEMPTS	765	52	157	157	158	32	28	22	6	6	16	34	25	20	16	12	24	3.9
	Compiled Law	s Offense Max	. Penalty																		
	445.4082	Second Hand Dealer - Buy/Sell	5	1			1														1.5
		Stolen Scrap Metal	ATTEMPTS																		
	445.4332	Buy/Sell Stolen Non Ferrous	5	6		1	2	3													1.6
-	445.65	Metals - 1st Offense	ATTEMPTS 5	58	3	11	15	19	4	4	1	1									1 /
	445.65	Identity Theft	ATTEMPTS	58	3	11	15	19	4	4	I	'									1.6
	445.65A	Identity Theft - Second Offense	10	2		1		1													1.3
		raeming men decema emence	ATTEMPTS			·		'													
	445.65B	Identity Theft - Third Offense	15	1				1													2.0
			ATTEMPTS																		
	445.67	Identity Theft - Obtain/Possess/	5	5	1		2	1		1											1.5
_	500 15110	Transfer ID w/ Intent	ATTEMPTS																		
	500.45112	Insurance Fraud - Conspiracies	10	1			1														1.5
-	722.675	Distribute Obscene Matter to	ATTEMPTS 2	5		1		1	2			1									2.3
	722.073	Children	ATTEMPTS	3		'		'				'									2.5
	750.10A	Sexually Delinquent Person	LIFE	8	1					2				1	3	1					6.4
			ATTEMPTS																		
	750.110	Breaking & Entering - Bldg.	15	810	11	68	126	210	82	118	32	47	8	29	59	7	5	2	4	2	3.0
		w/ Intent	ATTEMPTS	48	1	14	16	11	3	1		1			1						1.6
	750.110-A	Breaking & Entering - Unoccupied	10	1														1			25.0
-	750.110-B	Bldg. w/ Intent Breaking & Entering - Occupied	ATTEMPTS 15	6	1		1	1							2				3		1.6 16.6
	750.110-В	Bldg. w/ Intent	ATTEMPTS	1	'	1													٥		1.0
	750.110A2	Home Invasion - 1st Degree	20	1,661		16	27	65	41	123	24	82	95	141	739	207	68	19	13	1	7.5
		9	ATTEMPTS	32	1	2	3	11	2	4	1			2	3	1	2				4.1
	750.110A3	Home Invasion - 2nd Degree	15	1,671	10	64	97	279	171	261	63	197	38	167	276	37	7	2	1	1	3.9
			ATTEMPTS	41	1	11	10	9	1	3	1			4	1						2.0
	750.110A4	Home Invasion - 3rd Degree	5	146	2	16	41	47	16	12	6	6									1.9
	750.111	Breaking & Entering - Entry w/o	ATTEMPTS 5	60	6	16	12	14	5	2	1	3		1							1.6
	730.111	Breaking & Entering - Entry w/o Breaking, w/ Intent	ATTEMPTS	1	O	10	'2	14	5		'	3		'							1.7
	750.116	Burglar's Tools - Possess	10	55	2	8	18	12	2	1	1	4	1	1	2		1	1		1	2.7
		9	ATTEMPTS	1	•	1		[-				-		_						1.0
	750.117	Public Officer - Bribery	4	1						1											2.7
			ATTEMPTS																		
	750.1227A	Witness - Bribe/Intimidate/	4	15		4	4	2	1		2	1			1						2.3
		Interfere	ATTEMPTS																		

2013 Total Prisoner Population by Minimum Term Distribution - All Offenses

Page 6 of 22

			TOTAL*	.5	1	1.5	2	2.5	3	3.5	4	4.5	5	10	15	20	25	>25	LIFE	AVG
	GRANE	TOTALS	43,704	253	1,994	2,993	5,205	1,639	2,429	848	1,571	808	2,267	7,367	4,003	2,430	1,886	2,306	5,160	9.0
	VIO	LATIONS	42,394	201	1,837	2,836	5,047	1,607	2,401	826	1,565	802	2,251	7,333	3,978	2,410	1,870	2,294	5,136	9.1
	А	TTEMPTS	765	52	157	157	158	32	28	22	6	6	16	34	25	I I	16	12	24	3.9
Compiled Law	s Offense Max	. Penalty																		
750.1227B	Witness - Bribe/Intimidate/	10	6								2		3	1						4.8
	Interfere	ATTEMPTS	1				1				_			-						1.7
750.1227C	Witness - Intimidate/Threaten	15	12					1		1	1		1	7	1					6.3
	to Kill or Injure	ATTEMPTS	2						1	1										3.0
750.1228	Witness - Retaliate Against	10	6			1		1	4											2.5
		ATTEMPTS																		
750.13	Entice Female Under 16 for	10	1				1													1.9
	Immoral Purposes	ATTEMPTS																		
750.1313C	Check - Non-Sufficient Funds,	2	3				2	1												2.1
750.131A1	\$500 or more Check - No Account	ATTEMPTS 2	11			6	3	2												1.6
750.131A1	Check - No Account	ATTEMPTS	11			l °	3													1.0
750.131A2	Check - Non-Sufficient Funds.	2	3				3													1.8
700.101712	Three w/in 10 days	ATTEMPTS																		1.0
750.136B2	Child Abuse - 1st Degree	15	108			4	4	2	10	1	3	2	7	55	10	3	4	2	1	8.6
	Ŭ	ATTEMPTS	2				1			1										2.6
750.136B3	Child Abuse - 2nd Degree	4	34		4	9	7	4	2	1	3		1	3						2.6
		ATTEMPTS	2			2														1.3
750.136B4	Child Abuse - 3rd Degree	2	13		1	5	2	3	1		1									1.9
		ATTEMPTS																		
750.145A	Accost/Solicit Child for Immoral	1	1						1											3.0
750.145A-A	Purposes Children - Accost for Immoral	ATTEMPTS 4	2/		2	7	1/		4				1							2.0
/50.145A-A	Purposes	4 ATTEMPTS	36 2		-	7 2	16	6	4				'							2.0 1.3
750.145C	Child Sexually Abusive Activity	20	3								1	1			1					7.1
730.1430	Office Sexually Abasive Activity	ATTEMPTS									·				·					/
750.145C2	Child Sexually Abusive Activity	20	170				2	4	11		8	4	15	75	42	7	2			8.8
		ATTEMPTS	2			2														1.4
750.145C3	Child Sexually Abusive Activity,	7	8			2		1	3				2							2.9
	Promote or Distribute	ATTEMPTS																		
750.145C4-A	Child Sexually Abusive Material,	4	38		5	7	16	6	4											1.8
	Possess	ATTEMPTS																		
750.145D2B	Computer/Internet - Plan Crime	2	1						1											2.8
750.145D2D	w/ Other, Max 1 - <2 yrs Computer/Internet - Plan Crime	ATTEMPTS 10	13			3	5		1	1	2		1							2.5
750.145020	w/ Other, Max 4 - <10 yrs	ATTEMPTS	13			ا ا	ا ا		'	'			'							∠.5
750.145D2F	Computer/Internet - Plan Crime	20	20		3	4	2	1				1	3	6						4.2
, 55.145021	w/ Other, Max 15+ yrs	ATTEMPTS	20					'												'.2
	30.00, 10.1 313	Z.vii 10																		

2013 Total Prisoner Population by Minimum Term Distribution - All Offenses

Page 7 of 22

		- 11	TOTAL*	.5	1	1.5	2	2.5	3	3.5	4	4.5	5	10	15	20	25	>25	LIFE	AVG
	GRAND	TOTALS	43,704	253	1,994	2,993	5,205	1,639	2,429		1,571	808	2,267	7,367	4,003	2,430	1,886	2,306	5,160	9.0
	VIO	LATIONS	42,394				5,047				1,565					2,410				
		TEMPTS	765	52	157	157	158	32	28	22	6	6	16	34	25		16	12	24	3.9
Compiled Laws		. Penalty	, 55	02	,	,					Ĭ	Ü		0.						0
750.145N1	Vulnerable Adult Abuse -	15	2				1							1						3.8
750.145101	1st Degree	ATTEMPTS	2				'							'						3.0
750.145P1	Vulnerable Adult - Caregiver	2	1			1														1.2
750.14511	Commingle Funds/Obstruct Inv.	ATTEMPTS	'			· '														'.2
750.157A	Compounding Offenses	5	5				1								2				2	9.6
700.1077	compounding energes	ATTEMPTS					'								_				-	/
750.157B	Homicide - Solicitation of	LIFE	7												2			4	1	27.8
	Murder	ATTEMPTS													_					
750.157B2	Homicide - Solicitation of	LIFE	25				1							8	4	3	2	5	2	19.3
	Murder	ATTEMPTS	2		1				1											2.0
750.157C	Minors - Induce to Commit Felony	VAR	1																1	
	-	ATTEMPTS																		1 1
750.157N1	Financial Transaction Device -	4	56	1	18	19	13	3	1		1									1.4
	Steal/Retain w/o Consent	ATTEMPTS																		1 1
750.157N2	Financial Transaction Device -	4	2		1	1														1.2
750 157P	Possess Fraudulent One	ATTEMPTS																		1 1
750.157P	Financial Transaction Device -	4	5		1	1	2		1											1.7
	Possess w/ Intent to Use/Sell	ATTEMPTS																		
750.157Q	Financial Transaction Device -	4	14	1	2	5	5	1												1.4
	Illegal Sale/Use	ATTEMPTS																		
750.157V	Financial Transaction Device -	4	3				2		1											2.1
	False ID	ATTEMPTS																		
750.157W1C1	Financial Trans. Device - Fraud	5	3			2	1													1.5
750.450	Withdraw/Transfer, \$1K - <\$20K	ATTEMPTS			- 4															
750.158	Sodomy	15	5		1	1		1		1			1							2.6
750 15011	Criminal Enterprise - Conduct	ATTEMPTS 20	126			1	4	2	10	4	4	9	20	46	16	6	4			7.7
750.15911	Criminal Enterprise - Conduct	ATTEMPTS	120			1	4	2	10	4	4	9	20	40	10		4			1.2
750.15912	Criminal Enterprise - Acquire/	20	3			- 1					1			2						5.2
750.15712	Maintain	ATTEMPTS	3								'									J.2
750.15913	Criminal Enterprise -	20	4							1			1	1	1					7.5
700.10710	Racketeering Proceeds	ATTEMPTS	1							'			'	'	'					
750.159I4-A	Criminal Enterprise -	20	4						1			1		2						6.8
	Conspiracy	ATTEMPTS										•		_						
750.160	Dead Bodies - Disinterment	10	2				1		1											2.5
	and Mutilation	ATTEMPTS																		
750.165	Child Support - Fail to Pay	4	66		10	24	17	7	4	2	2									1.8
	-	ATTEMPTS	1			1														1.3

2013 Total Prisoner Population by Minimum Term Distribution - All Offenses

Page 8 of 22

			_																	
			TOTAL*	.5	1	1.5	2	2.5	3	3.5	4	4.5	5	10	15	20	25	>25	LIFE	AVG
	GRAND	TOTALS	43,704	253	1,994	2,993	5,205	1,639	2,429	848	1,571	808	2,267	7,367	4,003	2,430	1,886	2,306	5,160	9.0
	VIO	_ATIONS	42,394	201	1,837	2,836	5,047	1,607	2,401	826	1,565	802	2,251	7,333	3,978	2,410	1,870	2,294	5,136	9.1
	A	TEMPTS	765	52	157	157	158	32	28	22	6	6	16	34	25	20	16	12	24	3.9
Compiled Law	ys Offense Max	Penalty																		
750.1744A	Embezzle - Agent or Trustee,	5	15		3	3	7	1	1											1.7
	\$1K - <\$20K	ATTEMPTS																		
750.1744B	Embezzle - Agent or Trustee,	5	1			1														1.5
	\$200 - <\$1K - 2nd+ Offense	ATTEMPTS																		
750.1745A	Embezzle - Agent or Trustee,	10	8		1		1		1		2			3						4.0
	\$20K - <\$50K	ATTEMPTS																		
750.1746	Embezzle - \$50K - <\$100K	15	10		1		3	3	2	1										2.3
750.1747	Free and contact #100K or Marc	ATTEMPTS 15	31					5	5		- 1	2	4	5						4.4
/50.1/4/	Embezzlement - \$100K or More	ATTEMPTS	31			2	2	5	5		4	2	4	5	2					4.4
750.174A4A	Embezzlement - From Vulnerable	5	5		1	2	2													1.5
730.1747.47	Adult, \$1K - <\$20K	ATTEMPTS			·		_													'
750.174A5A	Embezzlement - From Vulnerable	10	3				1			1				1						4.1
	Adult, \$20K or More	ATTEMPTS																		
750.180	Embezzle - Financial Institutions	20	1										1							5.0
) <u> </u>		ATTEMPTS																		
750.1814A	Embezzle - Jointly Held Property,	5	1						1											3.0
	\$1K - <\$20K	ATTEMPTS																		\square
750.183-A	Escape - Aiding Prisoner - Felony	7	1											1						10.0
750.186A	Escape - Juvenile Facility	ATTEMPTS 4	3			2	1													1.4
750.160A	Escape - Juverlile Facility	ATTEMPTS	1		1		'													.8
750.193	Escape - Prison	5	11		3	2	3				2		1							2.1
700.170	230000 1113011	ATTEMPTS				~					- [
750.1952	Escape - From Felony Jail	4	9		1	3		2	2	1										2.1
	Sentence	ATTEMPTS																		
750.1971	Escape - Awaiting Trial for	2	1			1														1.1
	Misdemeanor	ATTEMPTS																		
750.1972	Escape - Awaiting Trial for	4	7			1	3		2		1									2.4
	Felony	ATTEMPTS																		\square
750.197C	Escape - From Jail Through Violence	4	12		1	2	3	2	1		1			2						3.1
750.197C-A	or Assault Prison Employee	ATTEMPTS 4	164	1	23	37	47	27	9	7	5	1	5	2						.9 2.0
/50.197C-A	Assault of Prison Employee	4 ATTEMPTS	29	7	16	5	1 47	2/	9		5	ı	ס	2						.9
750.199A	Bond - Abscond or Forfeit	4	12		2	3	6		1											1.6
750.1777	Dona Absolia of Forfeit	ATTEMPTS	12						'											'5
750.204A	Explosives - Send w/ Intent to	5	1				1													2.0
	Frighten	ATTEMPTS																		

2013 Total Prisoner Population by Minimum Term Distribution - All Offenses

Page 9 of 22

	TO	TAL*	.5	1	1.5	2	2.5	3	3.5	4	4.5	5	10	15	20	25	>25	LIFE	AVG
GRAND -	TOTALS 4	3,704		1.994		5,205		2.429		1,571	808	2.267			2,430			5,160	9.0
		2,394				5,047				1,565					2,410				9.1
	TEMPTS	765	52	157	157	158	32	28	22	6	6	16	34	25		16	12	24	3.9
	Penalty	, 55	١	,	,						Ü		0.					- '	"
750.207 Explosives - Place Near Property	LIFE	2	-+															2	
The state of the s	ATTEMPTS																	2	i
750.2072B Explosives - Place Near Property	20	2											1	1					10.8
	ATTEMPTS												'	' '					10.0
750.208 Explosives - Aid/Abet Placement	15	2													1		1		26.5
· ·	ATTEMPTS	-															,		
750.2091B Explosives - Place w/ Intent to	20	2						1				1							4.0
·	ATTEMPTS																		i I
750.2102C Explosives - Possess Bomb w/ 25	1												1					14.3	
UnlawfulIntent, Cause Physical Injury	ATTEMPTS																		i I
750.211A2A Explosives - Mfg/Possess Explosive/	15	6								1		1	4						6.7
Other w/ Malicious Intent	ATTEMPTS																		i
750.211A2A-A Explosives - Mfg/Possess Molotov	4	1			1														1.1
	ATTEMPTS																		
750.211A2B Explosives - Mfg/Possess Molotov	20	6								1		1	4						6.2
Cocktail/Other w/ Prop. Damage																			
750.211A2C Explosives - Mfg/Possess Molotov	25	2												2					14.5
3 3	ATTEMPTS																		
750.213 Extortion	20	44				1		3	1	2	1	4	19	3	7	1	2		10.7
	ATTEMPTS	3	-	1		1								1					5.3 1.0
750.2153 Impersonate Peace Officer to Commit Crime	4 ATTEMPTS	'		1															1.0
750.218-B False Pretenses - Over \$100	10	3	-		1				1								1		11.6
	ATTEMPTS	3			'				'								'		11.6
750.2184A False Pretenses - \$1K - <\$20K	5	33		3	9	9	1	5		5		1							2.2
	ATTEMPTS	33		3	<i>'</i>		'	ĭ		_ <u> </u>		١ ' ا							2.2
750.2184B False Pretenses - \$200 - <\$1K -	5	1				1													2.0
	ATTEMPTS																		1
750.2185A False Pretenses - \$20K or More	10	19	1	2		2	1	3	2	3		2	3						3.6
	ATTEMPTS	1		1															1.0
750.2241-A Weapons - Dangerous Weapon,	5	2			1		1												2.0
	ATTEMPTS																		<u> </u>
750.224A Weapons - Taser, Possession or Sale	4	3		1	1		1												1.6
	ATTEMPTS																		
750.224B Weapons - Firearms, Short-Barrel	5	6		2	1	2			1										1.7
3	ATTEMPTS	10:																	
750.224F Weapons - Firearms, Possession by	5	406	2	41	39	95	34	86	21	33	1	14	23	8		3	3	3	3.4
Felon	ATTEMPTS											\Box							

2013 Total Prisoner Population by Minimum Term Distribution - All Offenses

Page 10 of 22

			TOTAL*	.5	1	1.5	2	2.5	3	3.5	4	4.5	5	10	15	20	25	>25	LIFE	AVG
	GRANI	O TOTALS	43,704	253	1,994	2,993	5,205	1,639	2,429	848	1,571	808	2,267	7,367	4,003	2,430	1,886	2,306	5,160	9.0
	VIC	LATIONS	42,394	201	1,837	2,836	5,047	1,607	2,401	826	1,565	802	2,251	7,333	3,978	2,410	1,870	2,294	5,136	9.1
	A	TTEMPTS	765	52	157	157	158	32		22	6	6	16	34	25	I .	16	12	24	
Compiled Law	rs Offense Max	c. Penalty																		1 1
750.226	Weapons - Dangerous Weapon,	5	23		1	5	7	3	2		1		2					1	1	5.4
730.220	Carry w/ Unlawful Intent	ATTEMPTS	25		·			3	_		·		_					'		0.4
750.227	Weapons - Carry Concealed	5	185	6	36	48	53	16	10	6	6			3					1	1.8
	, i i i i i i i i i i i i i i i i i i i	ATTEMPTS	8	2	1	4		1												1.1
750.227B	Weapons - Felony Firearm	10	1				1													2.0
		ATTEMPTS																		1 1
750.227B-A	Weapons - Felony Firearm	2	1,269				1,260						1	1					7	2.0
		ATTEMPTS	15				15													2.0
750.227B-B	Weapons - Felony Firearm -	5	309				1						308							4.9
	2nd Offense	ATTEMPTS	4										4							5.0
750.227B-C	Weapons - Felony Firearm -	10	28				1							27						9.7
	3rd Offense	ATTEMPTS																		
750.227C	Weapons - Firearms, Possess	2	1																1	1 1
750 00 45	Loaded in Vehicle	ATTEMPTS																		
750.234B	Weapons - Firearms, Discharge	4	7		1	1	4				1									2.0
750.2374	in/at Bldg. Weapons - Firearms, Discharge	ATTEMPTS 15	1															1		33.0
750.2374	OUIL Cause Death	ATTEMPTS	'															'		33.0
750.240	Willfully Raise False Fire Alarm	1	1			-		1												2.5
730.240	Williamy Raise False File Marin	ATTEMPTS	· ·																	2.5
750.248	Forgery	14	38		5	7	14	2	4			1	1	2	1	1				3.1
		ATTEMPTS	2			1		1												1.9
750.248A	Financial Transaction Device -	4	2		1	1														1.2
	Utter & Publish	ATTEMPTS																		1 1
750.249	Utter & Publish	14	271	7	49	68	79	20	22		9		5	10	2					2.1
		ATTEMPTS	6	2	2	2														.9
750.251	Forge Bank Bills/Promissory	7	1				1													1.9
	Notes	ATTEMPTS																		
750.253	Utter & Publish - Counterfeit	5	3		1		2													1.6
750 055	Bills/Notes	ATTEMPTS																		
750.255	Counterfeiting - Possess Tools	10	1					1												2.5
750.260	Counterfeiting - Coins/Possess	ATTEMPTS LIFE	2	1			1													1.2
130.200	5 or more	ATTEMPTS	2	'			'													1.2
750.261	Counterfeiting - Coins/Possess	10	1			1														1.2
, 50.201	Less than 5	ATTEMPTS	<u> </u>			'														'
750.282B	Public Utility - Fraudulent Use,	4	1						1											2.8
	Over \$500	ATTEMPTS																		

2013 Total Prisoner Population by Minimum Term Distribution - All Offenses

Page 11 of 22

			TOTAL*	.5	1	1.5	2	2.5	3	3.5	4	4.5	5	10	15	20	25	>25	LIFE	AVG
	GRAND	TOTALS	43,704	253	1,994	2,993	5,205	1,639	2,429		1,571	808	2,267	7,367	4,003	2,430	1,886	2,306	5,160	9.0
	VIOL	ATIONS	42,394	201	1,837	2,836	5,047	1,607	2,401	826	1,565					2,410				
	ТА	TEMPTS	765	52	157	157	158	32	28	22	6	6	16	34	25		16	12	24	3.9
Compiled Laws	s Offense Max.	Penalty																		1 1
750.316	Homicide	LIFE	1,605												1			1	1,603	22.5
730.310	Tiorniciae	ATTEMPTS	11												'				11	22.5
750.316-A	Homicide - Murder 1st Degree,	LIFE	1,109				1											1	1,107	16.0
	Premeditated	ATTEMPTS	3																3	
750.316-B	Homicide - Felony Murder	LIFE	729													1		1	727	30.0
		ATTEMPTS																		1 1
750.316-C	Homicide - Open Murder,	LIFE	244													3	4	9	228	31.1
	Statutory Short Form	ATTEMPTS	1																1	1 1
750.316-D	Homicide - Murder of Peace/	LIFE	1																1	
	Corrections Officer	ATTEMPTS																		
750.317	Homicide - Murder 2nd Degree	LIFE	3,671										6	142	445	683	739	1,019	637	25.6
		ATTEMPTS	24											1	2	5	4	6	6	25.1
750.317A	Deliver Controlled Substance	LIFE	25				2			1	1		3	7	6	3		2		11.6
	Cause Death	ATTEMPTS																		
750.321	Homicide - Manslaughter	15	60				3		3	3	4	1	7	29	2	5		3		9.6
750 221 A	Harristala Marratarralatar	ATTEMPTS	1/0							1	12	4	22	00	27			3		0.7
750.321-A	Homicide - Manslaughter,	15 ATTEMPTS	169				3	2	5 1	1	12	4	23	83 1	21	6		3		8.7
750.321-C	Statutory Short Form Homicide - Manslaughter,	ATTEMPTS 15	2 115		1	2	5	4	5	3	5	4	23	48	9	4	1		1	4.4 6.8
750.521-0	Involuntary	ATTEMPTS	2		'	_	1	4	5	3	5	4	23 1	40	9	"	'		'	3.4
750.321-E	Homicide - Manslaughter w/	15	44					2	2		3	1	6	23	4	3				8.2
730.321 L	Motor Vehicle	ATTEMPTS	7-7					_	_					23						0.2
750.322	Homicide - Willful Killing of Unborn	15	1													1				20.0
	Child	ATTEMPTS																		
750.324	Homicide - Negligent Homicide	2	2			1			1											2.1
		ATTEMPTS																		
750.329	Homicide - Manslaughter, Death	15	16						2	1	1		4	7	1					5.8
	w/ Weapon, Aim w/o Malice	ATTEMPTS																		
750.335A	Indecent Exposure (Sexually	1	9	1			2							6						5.4
	Delinquent Person)	ATTEMPTS																		
750.335A2B	Aggravated Indecent Exposure	2	14		3	7	1		1				1		1					2.5
		ATTEMPTS																		
750.335A2C	Indecent Exposure by Sexually	LIFE	37		1	4	1	2		3		2	5	12	6		1			6.8
750 220	Delinquent Person	ATTEMPTS					4	- 4						4						
750.338	Gross Indecency Between Males, Commit/Procure	5 ATTEMPTS	5		2		1	1						1						2.5
750.338B	Gross Indecency Between	5 ATTEMPTS	10			4	1	2	1		1				1					3.1
/30.3300	Male & Female, Commit/Procure	ATTEMPTS	10			4	1	2	'		'				'					1.7
	maic & Lemaie, Committel Procure	ATTLIVIE 13	<u> </u>																	1.7

2013 Total Prisoner Population by Minimum Term Distribution - All Offenses

Page 12 of 22

			TOTAL*	.5	1	1.5	2	2.5	3	3.5	4	4.5	5	10	15	20	25	>25	LIFE	AVG
	GRAND	TOTALS	43,704	253	1,994		5,205	_	2,429		1,571		2,267			2,430		2,306		_
	VIO	LATIONS	42,394	201	1,837	2,836		1,607	2,401		1,565									
		TTEMPTS	765	52	157	157	158	32	28	22	6	6	16	34	25	I .	16	12	24	3.9
Compiled Lav	vs Offense Max	. Penalty																		
750.349	Kidnapping	LIFE	280						1	1	2		4	26	57	46	33	51	59	22.0
700.017	radiapping	ATTEMPTS	2								_			20	1			1	0,	21.0
750.349	Kidnapping - Involuntary Servitude	LIFE	1											1						6.8
	0	ATTEMPTS																		
750.349A	Prisoner Taking Hostage	LIFE	5												1			2	2	41.6
		ATTEMPTS																		
750.349B	Unlawful Imprisonment	15	97			2	2	6	10	5	10	7	8	33	9	3		1	1	7.1
750.250	Kidaanaina Child Fishingari	ATTEMPTS	8		- 4	1	2		1	4						ļ ,			- 1	2.6
750.350	Kidnapping - Child Enticement	LIFE ATTEMPTS	20 2		1 1		1		Т			2	2	2	2	4	2	3	1	16.4 1.4
750.356	Larceny	10	1		<u>'</u>		<u>'</u>								1					12.0
730.330	Laroury	ATTEMPTS	, '												'					12.0
750.3562A	Larceny - \$20K or More	10	12		2	3	5		2											1.7
	,	ATTEMPTS																		
750.3563A	Larceny - \$1K - <\$20K	5	72	1	14	23	16	5	10		2		1							1.8
750 3563R		ATTEMPTS	1			1														1.1
750.3563B	Larceny - \$200 - <\$1K -	5	5		1		1		3											2.3
750.0574	2nd+ Offense	ATTEMPTS																		
750.356A	Larceny - From Motor Vehicle	10 ATTEMPTS	1		1 1															1.0 1.0
750.356A1	Larceny - From Motor Vehicle	5	78	3	24	24	14	6	4		3									1.5
730.33071	Larcerty - From Wotor Verlicie	ATTEMPTS	3		1	1	1	0	7		٦									1.3
750.356A2C1	Breaking & Entering - Vehicle/Semi-	5	8		2	<u> </u>	4	1	1											1.8
	Trailer/House Trailer, \$1K - <\$20K	ATTEMPTS																		
750.356A3	Breaking & Entering - Vehicle Semi-	5	44	1	15	7	9	3	6		3									1.7
	Trailer/House Trailer, w/ Damage		1			1														1.5
750.356B	Breaking & Entering - Coin	4	1		1															1.0
750.2540	Telephone	ATTEMPTS	F15	10	100	100	107	40	40	,	20									1.7
750.356C	Retail Fraud - 1st Degree	5 ATTEMPTS	515 9	18 1	120 6	128 1	127 1	43	40	6	29		4							1.7 1.0
750.356D	Retail Fraud - 2nd Degree	ATTEMPTS 1	1	'	- °								1							5.0
730.3300	Rotali Fraud 2/10 Dogree	ATTEMPTS	, '										'							3.0
750.357	Larceny from Person	10	211	4	20	39	54	23	24	4	10	1	14	18						2.6
	•	ATTEMPTS	12	1	1	7	2	1												1.4
750.357B	Weapons - Firearms - Larceny	5	19		3	4	7		3				1	1						2.4
		ATTEMPTS																		
750.360	Larceny in Building	4	230	7	39	76	63	24	13		3		2	3						1.7
		ATTEMPTS	5		1	4														1.2

2013 Total Prisoner Population by Minimum Term Distribution - All Offenses

Page 13 of 22

			TOTAL*	.5	1	1.5	2	2.5	3	3.5	4	4.5	5	10	15	20	25	>25	LIFE	AVG
	GRAND	TOTALS	43,704		1,994		5,205		2,429	$\overline{}$	1,571		2.267			2,430				
		LATIONS	42,394		ı	ı	5,047				1,565					2,410				
		TTEMPTS	765	52	157	157	158			22	6	6	16	l	25		16	12	24	
Compiled Law		. Penalty	700	02	107	'0'	100	02	20			Ü					10	'-	- '	0.7
750.3622A	Larceny by Conversion,	10	4		1				1		1		1							3.2
750.3622A	\$20K or More	ATTEMPTS	4		'				' '		'		'							3.2
750.3623A	Larceny by Conversion,	5	20		5	6	2	1	1	3	1			1						2.1
730.3023A	\$1K - <\$20K	ATTEMPTS	1				1	'	·	3	'			l '						1.7
750.362A	Fail to Return Rented Property	10	1				<u>'</u>								1					15.0
730.30271	Over \$100 (obsolete)	ATTEMPTS													'					15.0
750.362A2A	Fail to Return Rented Property,	10	1				1													2.0
	\$20K or More	ATTEMPTS																		
750.362A3A	Fail to Return Rented Property,	5	4		1	1	2													1.6
	\$1K - <\$20K	ATTEMPTS																		1 1
750.3633A	Larceny by False Personation,	5	1			1														1.5
	\$1K - <\$20K	ATTEMPTS																		1 1
750.377A1A1	Malicious Destruction Pers. Prop.,	10	1												1					12.0
	\$20K Or More	ATTEMPTS																		
750.377A1B1	Malicious Destruction Pers. Prop.,	5	39	2	7	6	10	7	2	2	1		2							2.0
	\$1K - <\$20K	ATTEMPTS	3	1		1	1													1.1
750.377A1B2	• •	5	1				1													2.0
	\$200 - <\$1K - 2nd+ Offense	ATTEMPTS																		
750.377B	Malicious Destruction Fire/	4	45		10	14	12	4	1		4									1.7
	Police Property	ATTEMPTS	2			1		1												1.8
750.3802A	Malicious Destruction of Bldg.,	10	1			1														1.1
750 20024	\$20K or More	ATTEMPTS	1/		,		1							1						17
750.3803A	Malicious Destruction of Bldg.,	5 ATTEMPTS	16	1	6	5	4							1						1.7
750.3804A	\$1K - <\$20K Malicious Destruction of Bldg.,	ATTEMPTS 1	1	1																.3
750.3604A	\$200 - <\$1K	ATTEMPTS	1	1																.5
750.380A	Malicious Destruction of Bldg.,	4	1				1													2.0
730.30071	Over \$100 (Obsolete)	ATTEMPTS					·													2.0
750.3821C1	Mal. Destr. Trees/Shrubs/etc.	5	2				2													1.9
700.002.01	\$1K - <\$20K	ATTEMPTS					_													'''
750.383A	Malicious Destruction of Prop.,	4	5	1		2	2													1.4
	Utility Prop.	ATTEMPTS	1		1															1.0
750.3942C	Throw Objects at Trains/Cars,	4																		
	Causing Injury	ATTEMPTS	1			1														1.3
750.397	Mayhem	10	1				1													2.0
		ATTEMPTS																		
750.397A	Food - Place Harmful Objects In	10	1					1												2.4
		ATTEMPTS																		

2013 Total Prisoner Population by Minimum Term Distribution - All Offenses

Page 14 of 22

			TOTAL*	.5	1	1.5	2	2.5	3	3.5	4	4.5	5	10	15	20	25	>25	LIFE	AVG
	GRAND	TOTALS	43,704	253	1,994	2,993	5,205	1,639	2,429		1,571	808	2,267	7,367	4,003	2,430	1,886	2,306	5,160	9.0
	VIO	LATIONS	42,394	201	l '	l '	5,047				1,565							2,294		
	A	TTEMPTS	765	52	157	157	158	32	· ·	22	6	6	16	34	25		16	12	24	3.9
Compiled Laws		. Penalty						-												
	False Report of Felony	4	16		3	7	3	1			2									1.8
730.411A1B	raise Report of Felority	ATTEMPTS	2		1	l ′ ₁]	'												1.0
750.411A3A	False Report/Threat of Bomb/	4	3		<u>'</u>	1	2													1.5
	Harmful Device	ATTEMPTS				'	_													1.0
	Stalking a Minor	5	6		1	2	1			1				1						3.1
	3	ATTEMPTS	1			1														1.2
750.4111	Stalking - Aggravated	5	104	1	11	13	32	15	8	6	5		3	5	4			1		3.1
		ATTEMPTS	3			2	1													1.5
750.411I2B	Stalking a Minor - Aggravated	10	5				2	2	1											2.3
		ATTEMPTS																		
	Unlawful Posting Message w/	5	1										1							5.0
	Aggravating Circumstances	ATTEMPTS																		
	Gang Membership - Assoc/Member	20	6					1		2	1			2						4.2
	Commit/Attempt Felony	ATTEMPTS																		
	Motor Vehicle - Unlawful Drive	5	226		43	60	59	22	17	2	10	2	2	8					1	2.0
	Away	ATTEMPTS	6	4	2	3	1													1.2
750.414	Motor Vehicle - Unlawful Use	2	18	1	4	7	5		1											1.4
750.422 F	Perjury - Court Proceeding	ATTEMPTS LIFE	3					1					1					1		12.4
750.422	Perjury - Court Proceeding	ATTEMPTS	3										'					'		12.4
750.422-A	Perjury - Court Proceeding,	LIFE	5				1				1			1	1	1				9.0
	Capital Crime	ATTEMPTS	3				'				' l			'	'	'				7.0
	Perjury - Court Proceeding	15	6			1	4							1						2.7
		ATTEMPTS	1				1													1.9
750.424-B	Perjury - Subornation, Court	15	2						1				1							4.0
F	Proceeding	ATTEMPTS																		
750.4362A	Poisoning - Food/Drink/Medicine/	15	1											1						8.0
١	Water	ATTEMPTS																		
750.451-D	Prostitution - 3rd+ Offense	2	8	1	2	5														1.0
		ATTEMPTS																		
750.455 F	Prostitution - Pandering	20	2		1								1							2.9
750 455		ATTEMPTS																		
	Prostitution - Transport Female	20	3												2		1			18.0
	(perhaps compel) Human Trafficking - Recruit	ATTEMPTS 20	1											1						4.0
	Minor, Sexually Abusive Activity	ATTEMPTS	l l																	6.0
	Police Officer/Public Officer -	2	1			-			1											3.0
	Resist/Obstruct	ATTEMPTS	'						'											3.0
	100.57 ODSTI GOT	ATTENTION 15					Щ											\square		ш

2013 Total Prisoner Population by Minimum Term Distribution - All Offenses

Page 15 of 22

			TOTAL*	.5	1	1.5	2	2.5	3	3.5	4	4.5	5	10	15	20	25	>25	LIFE	AVG
	GRAND	TOTALS	43,704	253	1,994	2,993	5,205	1,639	2,429		1,571	808	2,267	7,367	4,003	2,430		2,306	5,160	9.0
	VIOL	ATIONS	42,394	201	1,837	2,836	5,047	1,607	2,401	826	1,565	802	2,251	7,333	3,978	2,410	1,870	2,294	5,136	9.1
	AT	TEMPTS	765	52	157	157	158	32	28	22	6	6	16	34	25	20	16	12	24	3.9
Compiled Laws	Offense Max.	Penalty																		
750.4792 Public	Officer - Assault/Obstruct	2	8		1	5		1		1										1.5
		ATTEMPTS																		
9 9	to Peace Officer -	2	1			1														1.3
	r or More Crime Investigation																			
9 9	to Peace Officer -	4	2				2													1.9
	nt Crime Investigation	ATTEMPTS																		
	Officer - Assault/Obstruct	4 ATTEMPTS	4			1	3													1.7
	e Injury c Officer - Assault/Obstruct	10	1								1									4.0
	e Serious Injury	ATTEMPTS	'								'									4.0
	Officer - Flee (Penal Code)	2	8			3	2	1	2											1.9
	egree	ATTEMPTS					_	·	_											
	Officer - Flee (Penal Code)	5	77		6	15	24	7	10	3	3	3	3	3						2.4
3rd D	egree	ATTEMPTS	2			2														1.2
750.479A4-A Police	Officer - Flee (Penal Code)	10	17			1	3	1		1	2		2	4	2	1				6.2
	Degree	ATTEMPTS																		
730.477713	Officer - Flee (Penal Code)	15	1												1					15.0
	us Injury	ATTEMPTS																		
750.479B2 Peace	Officer - Disarm Firearm	10	5			1			1				1		1				1	6.0
750 400A0D Lists of	Farmer of Colors Brown to Thomas	ATTEMPTS 10							1				1							2.7
	ere w/ Crime Report Threat /Injure	ATTEMPTS	6 2				2	2 1	'		1		'							2.7 3.2
	ere w/ Police Investigation	10	2							2	- '									3.2
	t to Kill/Injure	ATTEMPTS								_										3.5
	er w/ Evidence - Criminal Case	10	1											1						8.0
	>10 yr Term	ATTEMPTS	1				1													1.9
	als - Attend Fight	4	2		1		1													1.5
		ATTEMPTS																		
	als - Fighting, Possess	4	1				1													1.9
Equip		ATTEMPTS																		
750.505 Comn	non Law Offenses	5	2															2		35.0
750.505-A Obstr	untion of lustics	ATTEMPTS 5	9	1		5		1		1				1						2.0
/SU.SUS-A UDSTR	uction of Justice	5 ATTEMPTS	9)		'		'										2.0
750.505-B Acces	sory After the Fact to	5	19			3	6		2	2	3		2	1						2.9
Felon	•	ATTEMPTS	17											'						2./
	non Law Offenses	5	1			1														1.3
		ATTEMPTS																		

2013 Total Prisoner Population by Minimum Term Distribution - All Offenses

Page 16 of 22

			TOTAL*	.5	1	1.5	2	2.5	3	3.5	4	4.5	5	10	15	20	25	>25	LIFE	AVG
	GRAND	TOTALS	43,704	253	1,994	2,993	5,205	1,639	2,429	848	1,571	808	2,267	7,367	4,003	2,430	1,886	2,306	5,160	9.0
	VIO	LATIONS	42,394	201	1,837	2,836	5,047	1,607	2,401	826	1,565	802	2,251	7,333	3,978	2,410	1,870	2,294	5,136	9.1
	Αī	TEMPTS	765	52	157	157	158	32	28	22	6	6	16	34	25	20	16	12	24	3.9
Compiled Law	rs Offense Max	Penalty																		1 1
750.50B	Animals - Kill/Torture	4	8		1	3	4													1.6
700.002	7 II III II I	ATTEMPTS																		
750.520	Rape	LIFE	14															1	13	60.0
	•	ATTEMPTS																		1 1
750.520B	CSC - 1st Degree - Multiple	LIFE	952		1				1	2	2	3	8	102	179	132	120	224	178	23.0
	Variables	ATTEMPTS	5					1									2		2	17.4
750.520B1A	CSC - 1st Degree - Person	LIFE	1,411		2		6	6	10	5	12	8	29	279	401	245	195	144	69	16.9
	Under 13	ATTEMPTS	5				1							1		1	2			16.4
750.520B1B	CSC - 1st Degree - Relationship	LIFE	455				2	1	3	5	2	3	20	107	152	77	38	36	9	14.9
		ATTEMPTS	3				2									1				7.9
750.520B1C	CSC - 1st Degree - During Felony		140						1	1	1		1	10	27	23	13	50	13	
750 500010	000 1-t D A	ATTEMPTS	1											10	7		,	10		15.0
750.520B1D	CSC - 1st Degree - Accomplices	LIFE ATTEMPTS	48										2	12	′	9	6	10	2	19.6
750.520B1E	CSC - 1st Degree - Weapon Used	LIFE	174									1		15	34	30	24	45	25	23.3
750.520BTE	CSC - 1st Degree - Weapon Oseu	ATTEMPTS	2									'		15	34	30	1	1	25	27.5
750.520B1F	CSC - 1st Degree - Personal Injury	LIFE	243					2	1		1	2	2	28	58	41	47	48	13	21.0
700.020511	13t Degree Terserial Tryary	ATTEMPTS	2.10					_	· I		'	_	_	20		''	.,	10	10	- 10
750.520B1G	CSC - 1st Degree - Injury to	LIFE	8									1		2	2	1	1	1		17.5
	Incapacitated Victim	ATTEMPTS																		
750.520B1H	CSC - 1st Degree - Mentally	LIFE	14					1						5	2	3		3		15.5
	Disabled Relationship	ATTEMPTS																		1 1
750.520B2B	CSC - 1st Degree - Person <13,	LIFE	201				1		1				2	13	11	10	130	27	6	24.0
	Defendant 17+ yrs.	ATTEMPTS	1					1												2.5
750.520B2C	CSC - 1st Degree - Person <13,	LIFE	9												1				8	15.0
	Defendant 17+ yrs - 2nd Offense	ATTEMPTS																		
750.520C	CSC - 2nd Degree - Multiple	15	191		3	10	21	8	19	7	13	3	29	63	12	1	2			5.7
750 500014	Variables	ATTEMPTS	3			20	2	20	1	0.7		15	100	2/0	4.4	22				2.3
750.520C1A	CSC - 2nd Degree - Person Under 13	15 ATTEMPTS	753 14		8 1	30	76	39 1	69	27 1	58	15	103	260 1	44	22		2		5.9 2.2
750.520C1B	CSC - 2nd Degree - Relationship	15	143		2	7	6 19	4	14	4	9	1	26	51	4		1		1	5.1
750.520018	030 - Zhu Degree - Kelationship	ATTEMPTS	143		-	′	19	4	14	4	9	'	20	31	4		'		'	1.7
750.520C1C	CSC - 2nd Degree - During Felony	15	20		1	1	<u> </u>	1	2		2	2	2	8	1					5.4
, 30.320010	250 Zha Degree Daring Felony	ATTEMPTS	20		'	'		'							'					J.7
750.520C1D	CSC - 2nd Degree - Accomplices	15	11			1	1		2	1	2			4						4.3
	3 3 3 3 3 3 3 3 3 3 3 3 3 3 3 3 3 3 3 3	ATTEMPTS	1			1					[1.5
750.520C1E	CSC - 2nd Degree - Weapon Used	15	4							1				2		1				9.6
	- ·	ATTEMPTS																		
				-		-									-	-				

2013 Total Prisoner Population by Minimum Term Distribution - All Offenses

Page 17 of 22

					-															
			TOTAL*	.5	1	1.5	2	2.5	3	3.5	4	4.5	5	10	15	20	25	>25	LIFE	AVG
	GRAND	TOTALS	43,704	253	1,994	2,993	5,205	1,639	2,429	848	1,571	808	2,267	7,367	4,003	2,430	1,886	2,306	5,160	9.0
	VIOI	ATIONS	42,394	201	1,837	2,836	5,047	1,607	2,401	826	1,565	802	2,251	7,333	3,978	2,410	1,870	2,294	5,136	9.1
	ΓA	TEMPTS	765	52	157	157	158	32	28	22	6	6	16	34	25	I	16	12	24	3.9
Compiled Law	rs Offense Max	Penalty																		
750.520C1F	CSC - 2nd Degree - Personal Injury	15	61			2	6	6	6		9	3	8	15	2	3		1		5.9
730.320011	250 Zha Begree Tersonal Trjary	ATTEMPTS	3			1						3		1	1					6.8
750.520C1G	CSC - 2nd Degree - Injury to	15	9			1	3	1	1				1	2	<u> </u>					3.4
	Incapacitated Victim	ATTEMPTS																		
750.520C1H	CSC - 2nd Degree - Mentally	15	14			2	3	1	1	1	1		2	2	1					4.3
	Disabled Relationship	ATTEMPTS																		
750.520C1I	CSC - 2nd Degree - State Prisoner	15	1											1						5.4
		ATTEMPTS																		
750.520C2B	CSC - 2nd Degree - Person <13,	15	214		8	9	18	14	13	11	18	5	39	66	8	3	1		1	5.4
	Defendant 17+ yrs.	ATTEMPTS	6			3	2		1											1.8
750.520D	CSC - 3rd Degree - Multiple	15	331		10	4	14	11	23	5	18	10	32	156	35	6	3	3	1	7.4
	Variables	ATTEMPTS	7				7													1.9
750.520D1A	CSC - 3rd Degree - Person 13-15	15	796		19	28	53	33	66	33	47	29	93	320	46	22	5	1	1	6.2
750 500010		ATTEMPTS	50		3	15	18	6	4	2	1	- 10		1						2.1
750.520D1B	CSC - 3rd Degree - Force/	15	366		1	5	14	8	17	8	18	13	47	172	39	14	6	4		8.1
750 520D1C	Coercion CSC - 3rd Degree - Incapacitated	ATTEMPTS	10		2	3	3	7		1		3		23	4	1	1			2.4
750.520D1C	Victim	15 ATTEMPTS	67 3		3	2	6 2	/	6	'	5	3	5	23 1	4	1	ı			5.9 3.6
750.520D1D	CSC - 3rd Degree - Incest	15	101		1	2	4	1	5	6	4	4	10	62	2					6.6
750.520010	CSC - Sid Degree - Incest	ATTEMPTS	2		'		2	'	5	0	4	4	10	02	~					1.9
750.520D1E	CSC - 3rd Degree - Student	15	10						1	2	2		2	3						5.2
700.020512	ooo ora bogree oragem	ATTEMPTS							·	-				O						0.2
750.520E	CSC - 4th Degree - Multiple	2	11		1	3	3	1			2			1						2.7
	Variables	ATTEMPTS																		
750.520E1A	CSC - 4th Degree - Force/	2	40	3	6	19	3	2	3	1	1			2						1.8
	Coercion	ATTEMPTS																		
750.520E1A-A	CSC - 4th Degree - Victim 13-16	2	26	1	5	12	3	1		1	2		1							1.7
		ATTEMPTS																		
750.520E1B	CSC - 4th Degree - Incapacitated	2	6			4				1	1									2.0
	Victim	ATTEMPTS																		
750.520E1F-A	CSC - 4th Degree - Student	2	2			2														1.3
		ATTEMPTS																		
750.520E1G	CSC - 4th Degree - Incest	2	4			1	2		1											1.9
750 5005	000 201 0611	ATTEMPTS																		0.0
750.520F	CSC - 2nd+ Offense	LIFE	14		1								5	4	2	2				9.2
750.520G1	CSC - Assault w/ Intent to Commit	ATTEMPTS 10	294		5	22	62	25	38	24	21	7	28	53	4		2	2		3.9
750.52001	Sexual Penetration	ATTEMPTS	6] 3	22	63 2	25 1	30	24 1	Z1	_ ′	20	53	4					2.1
	JUNUAL FELIELLALIUH	ALLEMETS	0					'					\Box		Ь					۷.۱

2013 Total Prisoner Population by Minimum Term Distribution - All Offenses

Page 18 of 22

			TOTAL*	.5	1	1.5	2	2.5	3	3.5	4	4.5	5	10	15	20	25	>25	LIFE	AVG
	GRANI	D TOTALS	43,704	253	1,994	2,993	5,205	1,639	2,429	848	1,571	808	2,267	7,367	4,003	2,430	1,886	2,306	5,160	9.0
	VIC	DLATIONS	42,394	201	1,837	2,836	5,047	1,607	2,401	826	1,565	802	2,251	7,333	3,978	2,410	1,870	2,294	5,136	9.1
	A	ATTEMPTS	765	52	157	157	158	32	28	22	6	6	16	34	25	20	16	12	24	3.9
Compiled Law	vs Offense Max	x. Penalty																		
750.520G2	CSC - 2nd Degree Assault	5	58		2	13	19	7	8	3	2		2	1					1	2.2
700.02002	211d Degree 713ddit	ATTEMPTS			_	'	' '	,			_ [_							
750.529	Robbery - Armed	LIFE	4,450		2	7	61	88	119	131	136	186	203	1,461	1,024	431	206	245	150	11.7
	3	ATTEMPTS	43				4	2	3			5		6	11	5	4	3		12.7
750.529A	Carjacking	LIFE	633				5	20	30	16	31	44	52	226	131	35	17	21	5	9.6
		ATTEMPTS	5									1	1	2	1					7.6
750.530	Robbery - Unarmed	15	957	1	28	39	128	77	150	34	98	35	112	197	35	12	2	4	5	4.7
		ATTEMPTS	18		4	5	2	1	1	2			1	2						2.8
750.531	Bank Robbery/Safe Breaking	LIFE	18					1	2			1		1	3	4	2	1	3	14.8
		ATTEMPTS																		
750.531-A	Bank Robbery	LIFE	141		2	4	9	4	10	5	13	2	10	49	11	11	5	4	2	8.4
		ATTEMPTS	2								1			1						6.0
750.531-B	Safe Breaking	LIFE	70			2	3	2	7	4	8	1	8	23	6	4		2		7.0
750 522	Cadvetian	ATTEMPTS						1												2.1
750.532	Seduction	5 ATTEMPTS	1					1												2.1
750.535	Stolen Prop Receive & Conceal	10	2												1			1		22.0
750.555	(Obsolete)	ATTEMPTS													'			'		22.0
750.535-A	Stolen Prop Receive & Conceal,	5	2			1			1											2.2
700.00071	>\$100 (Obsolete)	ATTEMPTS	_			'														
750.5352A	Stolen Prop Receive & Conceal,	10	15		2	1	6							5	1					4.4
	\$20K or More	ATTEMPTS																		
750.5352B	Stolen Prop Receive & Conceal,	10	4		1	1			1					1						2.8
	\$1K - <\$20K - 3rd+ Offense	ATTEMPTS																		
750.5353A	Stolen Prop Receive & Conceal,	5	125	3	27	32	33	14	10	1	4			1						1.8
	\$1K - <\$20K	ATTEMPTS	2		1					1										2.2
750.5353B	Stolen Prop Receive & Conceal,	5	5		2	1	2													1.4
	\$200 - <\$1K - 2nd+ Offense	ATTEMPTS																		
750.5357	Stolen Prop Receive & Conceal,	5	186	3	79	37	42	8	8	3	3	1		2						1.5
750 50540	Motor Vehicle	ATTEMPTS	2		1		1													1.4
750.535A2	Motor Vehicles - Operate	10	11		3	2	3		2					1						2.1
750.535B	Chop Shop Weapons - Firearms, Receive &	ATTEMPTS 10	1 44		1	8	20	3	9	1	1	1								1.0 2.1
/50.5358	veapons - Firearms, Receive & Conceal	ATTEMPTS	2		1 1	8	1	3	9	'	'	1								1.4
750.539J2A1	Surveil Unclothed Person	2	1					1												2.1
730.33732AT	Sai veli Gilelottica Fel SUII	ATTEMPTS	'					'												٠٠١ ا
750.539J2A2	Surveil Unclothed Person -	5	1										1							5.0
. 55.55,52,12	2nd Offense	ATTEMPTS	·																	5.5
					<u> </u>															

2013 Total Prisoner Population by Minimum Term Distribution - All Offenses

Page 19 of 22

			TOTAL*	.5	1	1.5	2	2.5	3	3.5	4	4.5	5	10	15	20	25	>25	LIFE	AVG
	GRAND	TOTALS	43,704	253	1,994	2,993	5,205	1,639	2,429	848	1,571	808	2,267	7,367	4,003	2,430	1,886	2,306	5,160	9.0
	VIO	LATIONS	42,394	201	1,837	2,836	5,047	1,607	2,401	826	1,565	802	2,251	7,333	3,978	2,410	1,870	2,294	5,136	9.1
	A ⁻	TTEMPTS	765	52	157	157	158	32	28	22	6	6	16	34	25	20	16	12	24	3.9
Compiled Lav	ws Offense Max	. Penalty																		
750.539J2B	Capture/Distribute Image of	5	9		1	2	3	1					2							2.4
	Unclothed Person	ATTEMPTS				_		-												
750.5405A	Interfere w/ Electronic	2	17		6	10							1							1.3
	Communications	ATTEMPTS																		
750.5405B	Interfere w/ Electronic	4	5		1	2	1				1									1.9
	Communications, Injury/Death	ATTEMPTS																		
750.543M	Terrorism - False Report or	20	8			1			1			1	1	3	1					6.5
	Threat	ATTEMPTS																		
750.543P	Terrorism - Use of Internet/	20	1											1						6.5
750.550	Telecomm. to Commit	ATTEMPTS																		
750.552c	Trespass Upon Key Facility	4 ATTEMPTS	1				1													2.0
750.72	Arson - Dwelling House/	20	13			1					1		3	6	1			1		8.5
730.72	Curtilage	ATTEMPTS	1			'	1				·		3	U	'			'		2.0
750.72-A	Arson - Dwelling House	20	153		5	6	7	7	6	4	7	5	23	60	16	6		1		6.8
	7.1.00.1. 2.1.01.1.1.g 1.101.00	ATTEMPTS	7		2	1	2	,		1		Ü		1						2.5
750.72-B	Arson - Dwelling House/	20	8				1				1	1		5						6.4
	Curtilage	ATTEMPTS																		
750.73	Arson - Real Property	10	56	1	3	7	12	4	4	5	2		7	6	2	2			1	4.1
		ATTEMPTS	2		1					1										2.1
750.731	Arson - Second Degree	20	4			1			1				1		1					6.0
		ATTEMPTS	1					1												2.4
750.74	Arson - Personal Property,	4	3		1	1								1						2.9
750.741C1	Over \$50 Arson - Personal Property,	ATTEMPTS 5	- 8		1	5			1					1						2.2
750.74101	\$1K - <\$20K	ATTEMPTS	0		!)			'					Į.						2.2
750.741D1	Arson - Personal Property,	10	3			1	1		1											2.1
700171121	\$20K or More	ATTEMPTS					·													
750.75	Arson - Insured Property	10	7		1		1				4		1							3.4
	. ,	ATTEMPTS																		
750.751	Fourth Degree Arson	5	2		1	1														1.1
		ATTEMPTS																		
750.771C1	Arson - Preparation to Burn Property,		5			1	2	1	1											2.1
	\$1K - <\$20K	ATTEMPTS																		
750.771D1	Arson - Preparation to Burn Property,		6			2	1				2				1					4.1
750.014	\$20K or More	ATTEMPTS	201	2	25	/7	40	15	17	5	9			- 1						1.0
750.814	Domestic Violence - 3rd Offense	2 ATTEMPTS	201 2		35	67 1	48 1	15	17	5	9		2	1						1.8 1.5
		ATTEIVIF 13														<u> </u>				1.3

2013 Total Prisoner Population by Minimum Term Distribution - All Offenses

Page 20 of 22

				TOTAL*	.5	1	1.5	2	2.5	3	3.5	4	4.5	5	10	15	20	25	>25	LIFE	AVG
		GRANI	D TOTALS	43,704	253	1,994	2,993	5,205	1,639	2,429	848	1,571	808	2,267	7,367	4,003	2,430	1,886	2,306	5,160	9.0
		VIC	DLATIONS	42,394	201	1,837	2,836	5,047	1,607	2,401	826	1,565	802	2,251	7,333	3,978	2,410	1,870	2,294	5,136	9.1
		A	ATTEMPTS	765	52	157	157	158	32	28	22	6	6	16	34	25		16	12	24	3.9
Co	mpiled Laws	s Offense Max	x. Penalty																		
750	0.81A	Assault - Aggravated	1	1		1															1.0
750	0.0170	Assuare Aggravated	ATTEMPTS			·															1.0
750	0.81A3	Domestic Violence, Aggravated -		21		3	7	5	3	2		1									1.8
		2nd Offense	ATTEMPTS																		
750	0.81D1	Police Officer - Assault/Resist/	2	287	4	53	121	53	22	13	4	11	2	1	3						1.7
		Obstruct	ATTEMPTS	1			1														1.2
750	0.81D2	Police Officer - Assault/Resist/	4	43	2	12	9	9	2	4	2			3							1.8
		Obstruct, Causing Injury	ATTEMPTS																		
750	0.81D3	Police Officer - Assault/Resist/	15	9				2				2			2	1	2				8.9
		Obstruct, Serious Impairment	ATTEMPTS																		
750	0.82	Felonious Assault	4	433	8	54	112	150	46	36	3	14	1	7	2						1.9
			ATTEMPTS	14		4	10														1.1
750	0.83	Assault w/ Intent to Murder	LIFE	1,430				3	3	9	4	7	13	15	303	337	227	167	216	126	18.2
			ATTEMPTS	15			10	100	1	110		100			3	5	3	3			15.3
750	0.84	Assault w/ Intent to do Great	10	1,080	3	22	18	122	73	140	63	102	25	141	294	51	10	4	3	9	5.0
750	0.041D	Bodily Harm Less Than Murder	ATTEMPTS	34 18		3	9	9	3	3	4	1		1	3						2.4
/50	0.841B	Assault by Strangulation	10 ATTEMPTS	18		2	2	5 4	1	ı	ı	3		1	3						3.1 1.6
750	0.85	Torture	LIFE	55			<u> </u>	4	- 1	1		2			6	19	15	2	9	1	18.1
/30	0.65	ioi ture	ATTEMPTS	33						'					U	17	13		7	'	10.1
750	0.86	Assault w/ Intent to Maim	10	5				1		1				1	2						4.5
, 00	0.00	Assault W. Thent to Main	ATTEMPTS					·		· ·					-						1.0
750	0.87	Assault w/ Intent to Commit	10	4							1				2	1					8.6
		Felony	ATTEMPTS																		
750	0.88	Assault w/ Intent to Rob	15	98	1	3	5	16	5	15	3	8	4	11	16	8	1		2		5.4
		While Unarmed	ATTEMPTS	2			1							1							3.2
750	0.89	Assault w/ Intent to Rob	LIFE	571		1	3	5	12	11	22	13	23	28	170	146	60	26	27	24	11.7
		While Armed	ATTEMPTS	4							1				1		1			1	10.5
750	0.90A	Assault - Pregnant Individual,	LIFE	1													1				20.0
		Miscarriage/Stillbirth w/ Intent	ATTEMPTS																		
750	0.90DA	Pregnant Indiv Oper. Under Infl.,	15	2										1		1					7.7
		Miscarriage/Stillbirth	ATTEMPTS																		4= -
750	0.91	Homicide - Attempted Murder	LIFE	23											5	8	3	4	1	2	
75	2 1004	Organizad Datail Colors	ATTEMPTS		- 4				- 1							1					10.5
/52	2.1084	Organized Retail Crime	5	5	1	2	1		1												1.2
751	2.541	Riot	ATTEMPTS 10	1				1													1.6
/52	2.341	NIOL	ATTEMPTS	.				'													1.0
			ALLIVIFIS					\Box											\Box		

2013 Total Prisoner Population by Minimum Term Distribution - All Offenses

Page 21 of 22

			TOTAL*	.5	1	1.5	2	2.5	3	3.5	4	4.5	5	10	15	20	25	>25	LIFE	AVG
	GRAND	TOTALS	43,704	253	1,994	2,993	5,205	1,639	2,429	848	1,571	808	2,267	7,367	4,003	2,430	1,886	2,306	5,160	9.0
	VIOL	ATIONS	42,394	201	1,837	2,836	5,047	1,607	2,401	826	1,565	802	2,251	7,333	3,978	2,410	1,870	2,294	5,136	9.1
	AT	TEMPTS	765	52	157	157	158	32	28	22	6	6	16	34	25	20	16	12	24	3.9
Compiled La	iws Offense Max.	Penalty																		
752.542A	Prisons - Riots	10	6								1		1	3	1					7.7
		ATTEMPTS																		i I
752.7973C	Computers - Use to Commit Crime	4	3		1		1		1											1.9
	Max 2 yrs - <4 yrs	ATTEMPTS																		i I
752.7973D	Computers - Use to Commit Crime		48			7	14	5	6	3	2	1	8	1	1					3.0
	Max 4 yrs - <10 yrs	ATTEMPTS	2				2													1.9
752.7973E	Computers - Use to Commit Crime	10	4				1						1	2						4.7
	Max 10 yrs - <20 yrs	ATTEMPTS	1			1														1.1
752.7973F	Computers - Use to Commit Crime	20	11								2	1	2	4	2					6.9
752.0114	Max 20 yrs or More	ATTEMPTS 3	5		1		2													1.5
752.811A	Breaking & Entering - Coin Operated Device	ATTEMPTS	5		'	2	2													1.5
752.811B	Breaking & Entering - Possess Tool	3	1		1															1.0
732.0110	to Open Coin-Operated Device	ATTEMPTS	· '		'															1.0
752.861	Weapons - Firearms, Careless	2	1						1											2.7
	Use Cause Injury/Death	ATTEMPTS																		i
767.61A	Offense by Sexually	LIFE	1				1													2.0
	Delinquent	ATTEMPTS																		i
767A.91B	Prosecutor's Investigative	LIFE	9				1	2	1		1		1	2	1					5.5
	Subpoena - Perjury	ATTEMPTS																		
769.12	Habitual Offender - 4th Offense	LIFE	4																4	i I
	5	ATTEMPTS																		
800.2811	Prisons - Furnish Contraband	5	4		3		1													1.2
800.2813	to Prisoner in Prison Prisons - Bring Contraband	ATTEMPTS 5	1		1		1													1.0 2.0
600.2613	Into Prison	ATTEMPTS	'				'													2.0
800.2814	Prisons - Prisoner Possessing	5	24		9	5	9				1									1.5
000.2011	Contraband	ATTEMPTS	5	2	2		'													.7
800.2831	Prisons - Furnishing Weapon to	5	1					1												2.5
	Prisoner in Prison	ATTEMPTS																		i I
800.2833	Prisons - Bring Weapon into	5	1			1														1.3
		ATTEMPTS																		
800.2834	Prisons - Prisoner Possessing	5	140	2	30	51	41	3	7		1		1	1	2	1				1.8
	Weapon	ATTEMPTS	35	17	15	3														.7
800.283A	Prisons - Furnish Cellphone	5	1				1													1.6
001.2/214	to Prisoner	ATTEMPTS																		1.0
801.2621A	Jails - Bring Weapon Into	5 ATTEMPTS	1			1														1.2
		ALLEMINIS				Щ					\Box							\Box	\Box	

2013 Total Prisoner Population by Minimum Term Distribution - All Offenses

Page 22 of 22

			TOTAL	* .5	1	1.5	2	2.5	3	3.5	4	4.5	5	10	15	20	25	>25	LIFE	AVG
		GRAND TOTALS	43,70	4 253	1,994	2,993	5,205	1,639	2,429	848	1,571	808	2,267	7,367	4,003	2,430	1,886	2,306	5,160	9.0
		VIOLATIONS	42,39	4 201	1,837	2,836	5,047	1,607	2,401	826	1,565	802	2,251	7,333	3,978	2,410	1,870	2,294	5,136	9.1
		ATTEMPTS	76	5 52	157	157	158	32	28	22	6	6	16	34	25	20	16	12	24	3.9
Compiled Lav	ws Offense	Max. Penalty																		
801.2622	Jails - Prisoner Possess	5	8			3	3	1						1						2.3
	Weapon	ATTEMPTS																		
801.262A2	Jails - Prisoner Possessing	5					1													2.0
	a Cell Phone	ATTEMPTS																		
801.2631	Jails - Furnish Contraband	5	í			3	1					1								1.9
	to Prisoner	ATTEMPTS																		
801.2632	Jails - Prisoner Possessing	5	(1	4	2		2			·								1.7
	Contraband	ATTEMPTS																		

NOTES: Be sure to check for related offense codes when examining a particular type of crime. They may or may not be in sequential order or even on the same page.

Largest minimum term is reported for prisoners with multiple offenses.

When minimum terms exceed maximum penalties, that may be due to anomalies in criminal justice practices, habitualized offenses, database errors, etc.

Each minimum term category is rounded up from the preceding category (for example, the ten-year category includes all minimums longer than five years up to exactly ten years)

Minimum term averages are based on the raw data figures within the categories above (with life sentences excluded from the calculations).

SOURCE: Corrections Management Information System (CMIS)

C - 35

^{*} Sentences with Insufficient Information = 545

C - 36

C1a 2013 Total Prisoner Population by Minimum Term Distribution - Non-Assaultive Offenses Page 1 of 10

					1	i														
			TOTAL	.5		1.5	2	2.5	3	3.5	4	4.5	5	10	15		25	>25	LIFE	
	GRAND	TOTALS	9,569	153	1,128	1,562	3,152	663	852	202	463	70	620	539	89	1 1	13	17	24	2.7
	VIOI	LATIONS	9,332	122	1,058	1,501	3,102	656	847	200	462	70	612	537	89	22	13	17	24	2.7
	ΓA	TEMPTS	237	31	70	61	50	7	5	2	1		8	2						1.5
Compiled Lav	vs Offense Max	Penalty																		
28.2931	State ID Card - False Application	5	2		1	1														1.2
		ATTEMPTS																		
28.2951B-A	State ID Card - Alter/Forge/Use	5	2		1	1														1.2
	to Commit Felony or Misdemeanor	ATTEMPTS																		
28.2952-A	State ID Card - Alter/Forge Intent to	5	1	1																.5
	Deliver/Possess 2 or More	ATTEMPTS																		
28.729	Sex Offender - Fail to Register	4 ATTEMPTS	170	5	48 1	67	29	11	3	2	5									1.4
28.7291A	Sex Offender - Fail to Register	4	3	1	'	1	1				1									2.4
20.7271A	Sex Offerider - Fair to Register	ATTEMPTS	1		1	'	'				'									.6
28.7291B	Sex Offender - Fail to Register,	7	36	1	6	12	11	1	2		3									1.7
	2nd Offense	ATTEMPTS					'		_											
28.7291C	Sex Offender - Fail to Register,	10	9		2	2	4	1												1.6
	3rd Offense	ATTEMPTS																		
28.7292	Sex Offenders - Failure to Comply	MISD	34		17	11	4	1	1											1.3
	w/ Duties	ATTEMPTS																		
28.7292C	Sex Offender - Fail to Report,	4	2		2															1.0
057.00047	3rd Offense	ATTEMPTS																		1.0
257.233A6	Motor Vehicles - Odometer	5 ATTEMPTS	1			1														1.2
257.254	Tampering Motor Vehicle Code - Intent to	10	4		2	1	\vdash	1								\vdash				1.5
257.254	Pass False Title	ATTEMPTS	4			'		'												1.5
257.257	License Documents/Plates -	5	4			2			1	1										2.1
	Forgery	ATTEMPTS				_														
257.62510C	Operating Vehicle Intoxicated -	1	1				1													1.9
	3rd Offense	ATTEMPTS																		
257.6256	Operating Vehicle Intoxicated,	5	1								1									4.0
	Impaired - 3rd Felony	ATTEMPTS																		
257.6256D	Operating Vehicle Intoxicated,	5	829	11	116	222	249	76	93	20	33		5	4						1.9
257 (25742	Contr. Sub 3rd Offense	ATTEMPTS	1						1				4							3.0
257.6257A2	Operating Vehicle Intoxicated, w/ Occupant <16 - 2nd+ Offense	5 ATTEMPTS	9			5	2				1		1							2.2
257.903	W/ Occupant < 16 - 2nd + Oπense Motor Vehicle Code, False	5	3		2	1										\vdash				1.1
237.703	Certification	ATTEMPTS	3			'														'-'
400.601-B	Fraud - Welfare, Over \$500	4	1				1													1.9
	7 2 2 2 2 2 2 2 2 2 2 2 2 2 2 2 2 2 2 2	ATTEMPTS																		1
400.602-B	Fraud - Welfare, Failure to	4	1			1														1.2
	Inform, Over \$500	ATTEMPTS																		

C1a 2013 Total Prisoner Population by Minimum Term Distribution - Non-Assaultive Offenses Page 2 of 10

											ı								
		TOTAL	.5	_	1.5	2	2.5	3	3.5	4	4.5	5	10	15		25	>25	LIFE	_
G	RAND TOTALS	9,569	153	1 '	I '	3,152	663	852	202	463	70	620	539	89		13	17	24	2.7
	VIOLATIONS	9,332	122	1	ı	3,102	656	847	200	462	70	612	537	89	22	13	17	24	2.7
Constitution Office	ATTEMPTS	237	31	70	61	50	7	5	2	1		8	2						1.5
Compiled Laws Offense	Max. Penalty																		
445.4082 Second Hand Dealer - Buy/S	ell 5 ATTEMPTS	1			1														1.5
Stolen Scrap Metal 445.4332 Buy/Sell Stolen Non Ferrous		6		1	2	3									\vdash				1.6
Metals - 1st Offense	ATTEMPTS			'	_														1.0
445.65 Identity Theft	5	58	3	11	15	19	4	4	1	1									1.6
	ATTEMPTS																		
445.65A Identity Theft - Second Offe		2		1		1													1.3
445.65B Identity Theft - Third Offens	ATTEMPTS 15	1				1													2.0
445.65B Taentity Thert - Third Offens	ATTEMPTS	'				'													2.0
445.67 Identity Theft - Obtain/Poss		5	1		2	1		1											1.5
Transfer ID w/ Intent	ATTEMPTS																		
500.45112 Insurance Fraud - Conspirac		1			1														1.5
	ATTEMPTS																		
750.110 Breaking & Entering - Bldg. w/ Intent	15 ATTEMPTS	810 48	11 1	68 14	126 16	210 11	82 3	118 1	32	47 1	8	29	59 1	7	5	2	4	2	3.0 1.6
w/ Intent 750.110-A Breaking & Entering - Unocc		1	'	14	10	- ' '	3	- 1		- 1			'			1			25.0
Bldg. w/ Intent	ATTEMPTS	2			1	1													1.6
750.110-B Breaking & Entering - Occup		6	1										2				3		16.6
Bldg. w/ Intent	ATTEMPTS	1		1															1.0
750.110A3 Home Invasion - 2nd Degre	e 15 ATTEMPTS	1,671	10	64	97	279	171	261	63	197	38	167	276	37	7	2	1	1	3.9
750.110A4 Home Invasion - 3rd Degree		146	1 2	11	10 41	9 47	1 16	3 12	6	6		4	1						2.0 1.9
750.110A4 Home mivasion - Sid Degree	ATTEMPTS	140	_	10	41	4/	10	12	0	0									1.9
750.111 Breaking & Entering - Entry		60	6	16	12	14	5	2	1	3		1							1.6
Breaking, w/ Intent	ATTEMPTS	1				1													1.7
750.116 Burglar's Tools - Possess	10	55	2	8	18	12	2	1	1	4	1	1	2		1	1		1	2.7
750 117 Dublic Officer Bribary	ATTEMPTS	1		1				-1							\vdash				1.0
750.117 Public Officer - Bribery	4 ATTEMPTS							1											2.7
750.1227A Witness - Bribe/Intimidate/	4	15		4	4	2	1		2	1			1		\vdash				2.3
Interfere	ATTEMPTS																		
750.1313C Check - Non-Sufficient Fund	,	3				2	1												2.1
\$500 or more	ATTEMPTS				ļ .														
750.131A1 Check - No Account	2 ATTEMPTS	11			6	3	2												1.6
750.131A2 Check - Non-Sufficient Fund		3				3													1.8
Three w/in 10 days	ATTEMPTS																		

C - 38

C1a 2013 Total Prisoner Population by Minimum Term Distribution - Non-Assaultive Offenses Page 3 of 10

						i		- 1												
			TOTAL	.5	1	1.5	2	2.5	3	3.5	4	4.5	5	10	15		25	>25	LIFE	
	GRAND	TOTALS	9,569	153	1,128	1,562	3,152	663	852	202	463	70	620	539	89	22	13	17	24	2.7
	VIO	LATIONS	9,332	122	1,058	1,501	3,102	656	847	200	462	70	612	537	89	22	13	17	24	2.7
	A	TTEMPTS	237	31	70	61	50	7	5	2	1		8	2						1.5
Compiled Laws	Offense Max	. Penalty																		
750.145P1 \	Vulnerable Adult - Caregiver	2	1			1														1.2
	Commingle Funds/Obstruct Inv.	ATTEMPTS																		
750.157A (Compounding Offenses	5	5				1								2				2	9.6
		ATTEMPTS																		
750.157N1 F	Financial Transaction Device -	4	56	1	18	19	13	3	1		1									1.4
	Steal/Retain w/o Consent	ATTEMPTS																		
	Financial Transaction Device -	4	2		1	1														1.2
	Possess Fraudulent One	ATTEMPTS																		
	Financial Transaction Device -	4 ATTEMPTS	5		1	1	2		1											1.7
	Possess w/ Intent to Use/Sell						_	1												—
	Financial Transaction Device -	4 ATTEMPTS	14	1	2	5	5	1												1.4
	Illegal Sale/Use Financial Transaction Device -	4	3				2		1											2.1
	False ID	ATTEMPTS	3						'											2.1
	Financial Trans. Device - Fraud	5	3			2	1													1.5
,	Withdraw/Transfer, \$1K - <\$20K	ATTEMPTS				_	'													
	Criminal Enterprise - Conduct	20	126			1	4	2	10	4	4	9	20	46	16	6	4			7.7
	•	ATTEMPTS	1			1														1.2
750.15912 (Criminal Enterprise - Acquire/	20	3								1			2						5.2
P	Maintain	ATTEMPTS																		
750.15913	Criminal Enterprise -	20	4							1			1	1	1					7.5
F	Racketeering Proceeds	ATTEMPTS																		
750.159I4-A (Criminal Enterprise -	20	4						1			1		2						6.8
	Conspiracy	ATTEMPTS																		
	Dead Bodies - Disinterment	10	2				1		1											2.5
	and Mutilation	ATTEMPTS			10	0.4	47	-												1.0
750.165	Child Support - Fail to Pay	4 ATTEMPTS	66		10	24 1	17	7	4	2	2									1.8 1.3
750.1744A E	Embezzle - Agent or Trustee,	5	15		3	3	7	1	1											1.3
	\$1K - <\$20K	ATTEMPTS	15		3	3	'	'	'											'./
	Embezzle - Agent or Trustee,	5	1			1	\vdash									 				1.5
	\$200 - <\$1K - 2nd+ Offense	ATTEMPTS	· ·			'														
	Embezzle - Agent or Trustee,	10	8		1		1		1		2			3						4.0
	\$20K - <\$50K	ATTEMPTS																		
750.1746 E	Embezzle - \$50K - <\$100K	15	10		1		3	3	2	1										2.3
		ATTEMPTS																		
750.1747 E	Embezzlement - \$100K or More	15	31			2	2	5	5		4	2	4	5	2	ıΠ				4.4
		ATTEMPTS																		

C1a 2013 Total Prisoner Population by Minimum Term Distribution - Non-Assaultive Offenses Page 4 of 10

				TOTAL	.5		1.5	2	2.5	3	_	4	4.5	5	10	15		25	>25	LIFE	AVG
			TOTALS	9,569		l ' -	l '	I ' I	663	852	202	463	70		539	89	1 1	13	17	24	2.7
			LATIONS	9,332	122	I '	Ι΄.	3,102	656	847	200	462	70	612	537	89	22	13	17	24	2.7
			TTEMPTS	237	31	70	61	50	7	5	2	1		8	2						1.5
Comp	oiled Law	s Offense Max	. Penalty																		
750.1	74A4A	Embezzlement - From Vulnerable	5	5		1	2	2													1.5
		Adult, \$1K - <\$20K	ATTEMPTS																		
750.1	74A5A	Embezzlement - From Vulnerable		3				1			1				1						4.1
750.1	90	Adult, \$20K or More Embezzle - Financial Institutions	ATTEMPTS 20	1										1							5.0
750.1	80	Embezzie - Financiai institutions	ATTEMPTS	'										'							5.0
750.1	814A	Embezzle - Jointly Held Property,	5	1						1											3.0
		\$1K - <\$20K	ATTEMPTS																		
750.1	83-A	Escape - Aiding Prisoner - Felony	7	1											1						10.0
			ATTEMPTS																		
750.1	86A	Escape - Juvenile Facility	4	3			2	1													1.4
750.1	02	Facens Driver	ATTEMPTS 5	1 11		3		3				2		1							.8 2.1
750.1	93	Escape - Prison	ATTEMPTS	11		3	2	3						'							2.1
750.1	952	Escape - From Felony Jail	4	9		1	3		2	2	1										2.1
		Sentence	ATTEMPTS						_	_											
750.1	971	Escape - Awaiting Trial for	2	1			1														1.1
		Misdemeanor	ATTEMPTS																		
750.1	972	Escape - Awaiting Trial for	4	7			1	3		2		1									2.4
750.1	004	Felony Bond - Abscond or Forfeit	ATTEMPTS 4	12		2	3	6		1											1.6
750.1	99A	Boria - Abscoria di Fortett	ATTEMPTS	12		2	3			'											1.0
750.2	2153	Impersonate Peace Officer to	4	1		1															1.0
		Commit Crime	ATTEMPTS																		
750.2	18-B	False Pretenses - Over \$100	10	3			1				1								1		11.6
			ATTEMPTS																		
750.2	184A	False Pretenses - \$1K - <\$20K	5	33		3	9	9	1	5		5		1							2.2
750.0	1040	Falsa Dystanasa (†200	ATTEMPTS 5	1				1													2.0
750.2	1646	False Pretenses - \$200 - <\$1K - 2nd+ Offense	ATTEMPTS	'				'													2.0
750.2	185A	False Pretenses - \$20K or More	10	19	1	2		2	1	3	2	3		2	3						3.6
, 55.2		\$250 S. MOIO	ATTEMPTS	1	'	1		-			-			-							1.0
750.2	241-A	Weapons - Dangerous Weapon,	5	2			1		1												2.0
		Misc.	ATTEMPTS																		
750.2	24A	Weapons - Taser, Possession or Sale	4	3		1	1		1												1.6
750.0	12.4D	Taser	ATTEMPTS 5				1				1										1 7
750.2	.Z4B	Weapons - Firearms, Short-Barrel Shotgun/Rifle	5 ATTEMPTS	6		2	1	2			1										1.7
		Shotgan/Kine	7.17 EIVII 13					\Box			\Box						\sqcup				

C1a 2013 Total Prisoner Population by Minimum Term Distribution - Non-Assaultive Offenses Page 5 of 10

			TOTAL	.5	1	1.5	2	2.5	3	3.5	4	4.5	5	10	15		25	>25	LIFE	AVG
		TOTALS	9,569	153			3,152	663	852	202	463	70		539	89		13	17	24	2.7
		LATIONS	9,332	122	ı	ı	3,102	656	847	200	462	70	612	537	89	22	13	17	24	2.7
		TTEMPTS	237	31	70	61	50	7	5	2	1		8	2						1.5
Compiled Law		c. Penalty																		
750.224F	Weapons - Firearms, Possession by Felon	5 ATTEMPTS	406	2	41	39	95	34	86	21	33	1	14	23	8		3	3	3	3.4
750.226	Weapons - Dangerous Weapon, Carry w/ Unlawful Intent	5 ATTEMPTS	23		1	5	7	3	2		1		2					1	1	5.4
750.227	Weapons - Carry Concealed	5 ATTEMPTS	185 8	6 2	36 1	48 4	53	16 1	10	6	6			3					1	1.8 1.1
750.227B	Weapons - Felony Firearm	10 ATTEMPTS	1				1													2.0
750.227B-A	Weapons - Felony Firearm	2 ATTEMPTS	1,269 15				1,260 15						1	1					7	2.0
750.227B-B	Weapons - Felony Firearm -	5	309				15						308							4.9
700.2275 5	2nd Offense	ATTEMPTS	4										4							5.0
750.227B-C	Weapons - Felony Firearm - 3rd Offense	10 ATTEMPTS	28				1							27						9.7
750.227C	Weapons - Firearms, Possess Loaded in Vehicle	2 ATTEMPTS	1																1	
750.248	Forgery	14 ATTEMPTS	38		5	7	14	2	4			1	1	2	1	1				3.1 1.9
750.248A	Financial Transaction Device - Utter & Publish	4 ATTEMPTS	2		1	1														1.2
750.249	Utter & Publish	14 ATTEMPTS	271	7 2	49	68 2	79	20	22		9		5	10	2					2.1
750.251	Forge Bank Bills/Promissory	7 ATTEMPTS	1				1													1.9
750.253	Notes Utter & Publish - Counterfeit	5 ATTEMPTS	3		1		2													1.6
750.255	Bills/Notes Counterfeiting - Possess Tools	10 ATTEMPTS	1					1												2.5
750.260	Counterfeiting - Coins/Possess	LIFE ATTEMPTS	2	1			1													1.2
750.261	5 or more Counterfeiting - Coins/Possess	10	1			1														1.2
750.282B	Less than 5 Public Utility - Fraudulent Use,	ATTEMPTS 4	1						1											2.8
750.356	Over \$500 Larceny	ATTEMPTS 10	1												1					12.0
750.3562A	Larceny - \$20K or More	ATTEMPTS 10	12		2	3	5		2											1.7
		ATTEMPTS																		

C1a 2013 Total Prisoner Population by Minimum Term Distribution - Non-Assaultive Offenses Page 6 of 10

			TOTAL	.5	1	1.5	2	2.5	3	3.5	4	4.5	5	10	15		25	>25	LIFE	AVG
	GRAND	TOTALS	9,569	153	1,128	1,562	3,152	663	852	202	463	70	620	539	89	22	13	17	24	2.7
	VIO	LATIONS	9,332	122	1,058	1,501	3,102	656	847	200	462	70	612	537	89	22	13	17	24	2.7
	A	TTEMPTS	237	31	70	61	50	7	5	2	1		8	2						1.5
Compiled L	aws Offense Max	. Penalty																		
750.3563A	Larceny - \$1K - <\$20K	5	72	1	14	23	16	5	10		2		1							1.8
		ATTEMPTS	1			1														1.1
750.3563B	Larceny - \$200 - <\$1K -	5	5		1		1		3											2.3
	2nd+ Offense	ATTEMPTS																		
750.356A	Larceny - From Motor Vehicle	10	1		1															1.0
		ATTEMPTS -	1	_	1															1.0
750.356A1	Larceny - From Motor Vehicle	5 ATTEMPTS	78	3	24	24	14	6	4		3									1.5
750.356A20	1 Breaking & Entering - Vehicle/Semi-	5	3 8		1 2	1	1 4	1	1											1.3
750.356A20	Trailer/House Trailer, \$1K - <\$20K	ATTEMPTS	8				4	'	'											1.0
750.356A3	Breaking & Entering - Vehicle Semi-	5	44	1	15	7	9	3	6		3									1.7
	Trailer/House Trailer, w/ Damage	ATTEMPTS	1			1			-		- 1									1.5
750.356B	Breaking & Entering - Coin	4	1		1															1.0
	Telephone	ATTEMPTS																		
750.356C	Retail Fraud - 1st Degree	5	515	18	120	128	127	43	40	6	29		4							1.7
		ATTEMPTS	9	1	6	1	1													1.0
750.356D	Retail Fraud - 2nd Degree	1 ATTEMPTS	1										1							5.0
750.357	Larceny from Person	10	211	4	20	39	54	23	24	4	10	1	14	18						2.6
750.357	Larcerry from Person	ATTEMPTS	12	1 1	1	7	2	23 1	24	4	10	'	14	10						1.4
750.357B	Weapons - Firearms - Larceny	5	19	<u>'</u>	3	4	7		3				1	1						2.4
700.0072	rreapene rinearine zaneerig	ATTEMPTS				·			ŭ											
750.360	Larceny in Building	4	230	7	39	76	63	24	13		3		2	3						1.7
		ATTEMPTS	5		1	4														1.2
750.3622A	Larceny by Conversion,	10	4		1				1		1		1							3.2
	\$20K or More	ATTEMPTS																		
750.3623A	Larceny by Conversion,	5 ATTEMPTS	20		5	6	2	1	1	3	1			1						2.1
750.362A	\$1K - <\$20K Fail to Return Rented Property	10	1				1								1					1.7 15.0
750.362A	Over \$100 (obsolete)	ATTEMPTS	'												'					15.0
750.362A2A	· ,	10	1				1													2.0
, 55.552/12/	\$20K or More	ATTEMPTS																		
750.362A3A	Fail to Return Rented Property,	5	4		1	1	2													1.6
	\$1K - <\$20K	ATTEMPTS																		
750.3633A	Larceny by False Personation,	5	1			1		T			I		T						T	1.5
	\$1K - <\$20K	ATTEMPTS																		
750.377A1 <i>A</i>		10	1												1					12.0
	\$20K Or More	ATTEMPTS					oxdot									\Box				

C1a 2013 Total Prisoner Population by Minimum Term Distribution - Non-Assaultive Offenses Page 7 of 10

				ı	ı														
		TOTAL	.5	_	1.5	2	2.5	3	3.5	4	4.5	5	10	15		25	>25		_
	D TOTALS	9,569	153	1 '		3,152	663	852	202	463	70		539	89		13	17	24	2.7
	DLATIONS	9,332	122	1	l	3,102	656	847	200	462	70	612	537	89	22	13	17	24	2.7
	ATTEMPTS	237	31	70	61	50	7	5	2	1		8	2						1.5
Compiled Laws Offense Ma	x. Penalty																		
750.377A1B1 Malicious Destruction Pers. Prop.,	5	39	2	7	6	10	7	2	2	1		2							2.0
\$1K - <\$20K	ATTEMPTS	3	1		1	1													1.1
750.377A1B2 Malicious Destruction Pers. Prop., \$200 - <\$1K - 2nd+ Offense	5 ATTEMPTS	1				1													2.0
750.3802A Malicious Destruction of Bldg.,	10	1			1														1.1
\$20K or More	ATTEMPTS	· '																	l ''' l
750.3803A Malicious Destruction of Bldg.,	5	16		6	5	4							1						1.7
\$1K - <\$20K	ATTEMPTS	1	1																.3
750.3804A Malicious Destruction of Bldg.,	1																		
\$200 - <\$1K	ATTEMPTS	1	1																.5
750.380A Malicious Destruction of Bldg.,	4 ATTEMPTS	1				1													2.0
Over \$100 (Obsolete) 750.3821C1 Mal. Destr. Trees/Shrubs/etc.	5	2				2													1.9
\$1K - <\$20K	ATTEMPTS																		1.9
750.383A Malicious Destruction of Prop.,	4	5	1		2	2													1.4
Utility Prop.	ATTEMPTS	1		1															1.0
750.411A1B False Report of Felony	4	16		3	7	3	1			2									1.8
	ATTEMPTS	2		1	1														1.0
750.411A3A False Report/Threat of Bomb/ Harmful Device	4 ATTEMPTS	3			1	2													1.5
750.411U Gang Membership - Assoc/Membe	r 20	6					1		2	1			2						4.2
Commit/Attempt Felony	ATTEMPTS																		
750.413 Motor Vehicle - Unlawful Drive	5	226		43	60	59	22	17	2	10	2	2	8					1	2.0
Away	ATTEMPTS	6		2	3	1													1.2
750.414 Motor Vehicle - Unlawful Use	2 ATTEMPTS	18	1	4	7	5		1											1.4
750.422 Perjury - Court Proceeding	LIFE	3					1					1					1		12.4
	ATTEMPTS																		
750.422-A Perjury - Court Proceeding,	LIFE	5				1				1			1	1	1				9.0
Capital Crime	ATTEMPTS																		
750.422-B Perjury - Court Proceeding	15 ATTEMPTS	6			1	4							1						2.7
750.424-B Perjury - Subornation, Court	15	1 2		-		1		1				1							1.9 4.0
Proceeding	ATTEMPTS							'				'							4.0
750.451-D Prostitution - 3rd+ Offense	2	8	1	2	5														1.0
	ATTEMPTS																		
750.4792C2 Lying to Peace Officer - 4 Year o		1			1														1.3
More Crime Investigation	ATTEMPTS					$oxed{oxed}$													oxdot

C - 43

C1a 2013 Total Prisoner Population by Minimum Term Distribution - Non-Assaultive Offenses Page 8 of 10

			TOTAL	.5	1	1.5	2	2.5	3	3.5	4	4.5	5	10	15		25	>25	LIFE	AVG
	GRAND	TOTALS	9,569	153	1,128	1,562	3,152	663	852	202	463	70	620	539	89	22	13	17	24	2.7
	VIOI	LATIONS	9,332	122	1,058	1,501	3,102	656	847	200	462	70	612	537	89	22	13	17	24	2.7
	Α٦	TEMPTS	237	31	70	61	50	7	5	2	1		8	2						1.5
Compiled Laws	Offense Max	Penalty																		
750.4792D2 Lyin	ng to Peace Officer -	4	2				2													1.9
Viol	lent Crime Investigation	ATTEMPTS																		
	nper w/ Evidence - Criminal Case	10	1											1						8.0
	x >10 yr Term	ATTEMPTS	1				1													1.9
750.49-B Anir	imals - Attend Fight	4	2		1		1													1.5
750 40 C Ani:	in a Fighting Dance	ATTEMPTS 4	1				1													1.0
	imals - Fighting, Possess	4 ATTEMPTS	'				'													1.9
	uipment mmon Law Offenses	5	2															2		35.0
750.505	Tillion Law Offerises	ATTEMPTS	_																	33.0
750.505-A Obs	struction of Justice	5	9	1		5		1		1				1						2.0
		ATTEMPTS																		
750.505-B Acc	cessory After the Fact to	5	19			3	6		2	2	3		2	1						2.9
Felc	<u> </u>	ATTEMPTS																		
750.505-C Con	mmon Law Offenses	5	1			1														1.3
7EO EOD Anie		ATTEMPTS																		
750.50B Anir	imals - Kill/Torture	4 ATTEMPTS	8		1	3	4													1.6
750.535 Stol	olen Prop Receive & Conceal	10	2												1			1		22.0
	osolete)	ATTEMPTS													'			۱'		22.0
(olen Prop Receive & Conceal,	5	2			1			1											2.2
	100 (Obsolete)	ATTEMPTS																		1
750.5352A Stol	olen Prop Receive & Conceal,	10	15		2	1	6							5	1					4.4
	OK or More	ATTEMPTS																		
	olen Prop Receive & Conceal,	10	4		1	1			1					1						2.8
	K - <\$20K - 3rd+ Offense	ATTEMPTS																		
	olen Prop Receive & Conceal,	5 ATTEMPTS	125	3	27	32	33	14	10	1	4			1						1.8
	K - <\$20K Dlen Prop Receive & Conceal,	5 ATTEMPTS	<u>2</u> 5		1 2	1	2			1										2.2 1.4
	00 - <\$1K - 2nd+ Offense	ATTEMPTS	5		2	'														1.4
	olen Prop Receive & Conceal,	5	186	3	79	37	42	8	8	3	3	1		2		\vdash				1.5
	tor Vehicle	ATTEMPTS	2		1	"	1				٦	Ė		-						1.4
	tor Vehicles - Operate	10	11		3	2	3		2					1						2.1
	op Shop	ATTEMPTS	1		1															1.0
	apons - Firearms, Receive &	10	44		1	8	20	3	9	1	1	1						T		2.1
	nceal	ATTEMPTS	2		1		1													1.4
	erfere w/ Electronic	2	17		6	10							1							1.3
Con	mmunications	ATTEMPTS								\Box						\Box				

C - 44

C1a 2013 Total Prisoner Population by Minimum Term Distribution - Non-Assaultive Offenses Page 9 of 10

_			1		ı		1			1		1					- 1		
		TOTAL		_	1.5	2	2.5	3	3.5	4	4.5	5	10	15		25	>25	LIFE	AVG
	GRAND TOTA	LS 9,569	153	1,128	1,562	3,152	663	852	202	463	70	620	539	89	1 1	13	17	24	2.7
	VIOLATION			1 '	1,501	3,102	656	847	200	462	70	612	537	89	22	13	17	24	2.7
	ATTEMP'	TS 23	31	70	61	50	7	5	2	1		8	2						1.5
Compiled Laws Offense	Max. Pena	lty																	
750.543M Terrorism - False		20 8			1			1			1	1	3	1					6.5
Threat		MPTS																	
750.552c Trespass Upon K		4 1				1													2.0
		MPTS	<u> </u>	<u> </u>															
752.1084 Organized Retail		5 MPTS	1	2	1		1												1.2
752.7973C Computers - Use		4 3	-	1		1		1											1.9
Max 2 yrs - <4 y		MPTS		'		'		'											1.9
752.7973D Computers - Use		7 48			7	14	5	6	3	2	1	8	1	1					3.0
Max 4 yrs - <10		MPTS 2				2	-	-		_		- 1		•					1.9
752.7973E Computers - Use		10 4				1						1	2						4.7
Max 10 yrs - <20	0 yrs ATTE	MPTS 1			1														1.1
752.7973F Computers - Use		20 11								2	1	2	4	2					6.9
Max 20 yrs or Mo	51.0	MPTS																	
752.811A Breaking & Enter		3 5		1	2	2													1.5
Operated Device		MPTS																	
752.811B Breaking & Enter		3 1 MPTS 1		1															1.0
to Open Coin-Op 767A.91B Prosecutor's Inve			1	-		1	2	1		1		1	2	1					5.5
Subpoena - Perju	•	MPTS				'		'		'		۱'		'					5.5
769.12 Habitual Offende	u. J																	4	
		MPTS																	
800.2811 Prisons - Furnish	Contraband	5 4		3		1													1.2
to Prisoner in Pri	son ATTE	MPTS 1		1															1.0
800.2813 Prisons - Bring C		5 1				1													2.0
Into Prison		MPTS	1	ļ															
800.2814 Prisons - Prisone		5 24 MPTS F		9	5	9				1									1.5
Contraband 800.2831 Prisons - Furnish		MPTS 5	2	2	1		1												.7 2.5
Prisons - Furnish Prisoner in Prison		MPTS					'												2.5
800.2833 Prisons - Bring W	•	5 1	+		1										\vdash				1.3
230.2000 Trisons Billig V		MPTS			'														
800.2834 Prisons - Prisone	r Possessing	5 140	2	30	51	41	3	7		1		1	1	2	1				1.8
Weapon		MPTS 35	17	15	3														.7
800.283A Prisons - Furnish		5 1				1													1.6
to Prisoner		MPTS	1																
801.2621A Jails - Bring Wea		5 1			1														1.2
	ALLE	MPTS		<u> </u>		\Box			\Box						\Box				

C_{1a}

2013 Total Prisoner Population by Minimum Term Distribution - Non-Assaultive Offenses

Page 10 of 10

		GRAND TOTALS
		VIOLATIONS
		ATTEMPTS
Compiled Law	vs Offense	Max. Penalty
801.2622	Jails - Prisoner Possess	5
	Weapon	ATTEMPTS
801.262A2	Jails - Prisoner Possessing	5
	a Cell Phone	ATTEMPTS
801.2631	Jails - Furnish Contraband	5
	to Prisoner	ATTEMPTS
801.2632	Jails - Prisoner Possessing	5
	Contraband	ATTEMPTS

TOTAL	.5	1	1.5	2	2.5	3	3.5	4	4.5	5	10	15	20	25	>25	LIFE	AVG
9,569	153	1,128	1,562	3,152	663	852	202	463	70	620	539	89	22	13	17	24	2.7
9,332	122	1,058	1,501	3,102	656	847	200	462	70	612	537	89	22	13	17	24	2.7
237	31	70	61	50	7	5	2	1		8	2						1.5
8			3	3	1						1						2.3
1				1													2.0
5			3	1					1								1.9
9		1	4	2		2											1.7

NOTES: Be sure to check for related offense codes when examining a particular type of crime. They may or may not be in sequential order or even on the same page.

Largest minimum term is reported for prisoners with multiple offenses.

When minimum terms exceed maximum penalties, that may be due to anomalies in criminal justice practices, habitualized offenses, database errors, etc. Each minimum term category is rounded up from the preceding category (for example, the ten-year category includes all minimums longer than five years up to ex-

Each minimum term category is rounded up from the preceding category (for example, the ten-year category includes all minimums longer than five years up to exactly ten years).

Minimum term averages are based on the raw data figures within the categories above (with life sentences excluded from the calculations).

SOURCE: Corrections Management Information System (CMIS)

C - 45

C1b 2013 Total Prisoner Population by Minimum Term Distribution - Drug Offenses Page 1 of 3

							1						1			ı				
			TOTAL	.5	1	1.5	2	2.5	3	3.5	4	4.5	5	10	15	20	25	>25	LIFE	_
		TOTALS	3,351	52	334	443	541	168	345	86	158	138	168	626	133	63	18	13	65	1 1
		ATIONS	3,260 91	41	293	431	526	167 1	343	86	157 1	138	166 2	623 3	133	61	18	12 1	65	"-
Compiled Law		TEMPTS	91	11	41	12	15	'	2		'		2	3		2		'		2.3
· ·		Penalty																		\vdash
333.17766C1	Contr. Sub Ephedrine/Pseudo- ephedrinePosses >12 grams	2 ATTEMPTS	1			1														1.3
333.73413	Contr. Sub Imitation Mfg/ Distribution	2 ATTEMPTS	10	2	2	2	1	2	1											1.5
333.74012A1	Contr. Sub Del/Mfg 1,000+	LIFE	149										2	22	32	27	11	11	44	16.3
	Grams (Narc. or Cocaine)	ATTEMPTS	3													2		1		26.2
333.74012A2	Contr. Sub Del/Mfg 450 - 999 Grams (Narc. or Cocaine)	30 ATTEMPTS	81						1		2	1	2	25	24	23	3			13.2
333.74012A3	Contr. Sub Del/Mfg 50 - 449 Grams (Narc. or Cocaine)	20 ATTEMPTS	370 3			3 1	11	4	12	6	20	19	30	223	31	5	2		4	7.5 1.7
333.74012A4	Contr. Sub Del/Mfg Under 50	20	873	13	112	172	223	75	108	30	45	5	27	51	9	1	2			2.5
	Grams (Narc. or Cocaine)	ATTEMPTS	56	5	38	4	7				1			1						1.2
333.74012B-A	Contr. Sub Del/Mfg (Sched. 1-3),	7 ATTEMPTS	62 1		12	19	19	4	7 1	1										1.7 3.0
333.74012B1	Except Marijuana Contr. Sub Del/Mfg Meth/Ecstasy	20	222			3	11	4	29	9	17	34	24	79	11	1				5.3
	Soria. Sab. Downing Metric Estably	ATTEMPTS	2			Ĭ			- /		.,	01	1	1		<u> </u>				6.4
333.74012C-A	Contr. Sub Del/Mfg (Sched. 4)	4 ATTEMPTS	8		1	2	5													1.7
333.74012D1	Contr. Sub Del/Mfg 45 or More	15	8				1	4	2					1						2.8
	Kilograms Marijuana	ATTEMPTS	2		1			1												1.7
333.74012D2	Contr. Sub Del/Mfg 5 to <45 Kilograms Marijuana	7 ATTEMPTS	15		1	3	6	3					1	1						2.3
333.74012D3	Contr. Sub Del/Mfg Marijuana	4 ATTEMPTS	165 4	3 2	42	54 1	43 1	7	10	3	3									1.6 .9
333.74012F	Prescription Forms - Del/Mfg/	7 ATTEMPTS	1		1		- '													1.0
333.7401C2A	Intent Contr. Sub Operate/Maintain Lab	10	26			3	6	2	2	5	1		3	3	1					3.5
333.7401C2B	Contr. Sub Operate/Maintain Lab	ATTEMPTS 20	19						2	1	2	1	3	8	2					4.
333.7401C2B	Near Minor	ATTEMPTS	19							'		'	3							6.6
333.7401C2C	Contr. Sub Operate/Maintain Lab Involving Hazardous Waste	20 ATTEMPTS	44				3	1	10	1	6	6	4	12		1				4.7
333.7401C2D	Contr. Sub Operate/Maintain Lab Near Specified Places	20 ATTEMPTS	16						2		1	1	2	9	1					6.5
333.7401C2E	Contr. Sub Operate/Maintain Lab Involving Firearm	25 ATTEMPTS	9				1		1	1	3			3						4.8

C1b 2013 Total Prisoner Population by Minimum Term Distribution - Drug Offenses Page 2 of 3

		TOTAL	.5	1	1.5	2	2.5	3	3.5	4	4.5	5	10	15	20	25	>25	LIFE	AVG
GRAN	D TOTALS	3,351	52	334	443	541	168	345	86	158	138	168	626	133	63	18	13	65	4.3
	DLATIONS	3,260	41	293	431	526	167	343	86	157	138	166	623	133	61	18	12	65	4.3
	ATTEMPTS	91	11	41	12	15	1	2		1		2	3		2		1		2.3
	x. Penalty																		
333.7401C2F Contr. Sub Operate/Maintain Lab Involving Meth	20 ATTEMPTS	482 4		1	8 1	34 1	16	95 1	17	36	65	56	143 1	11					4.6 3.1
333.74022B Contr. Sub Create/Del./Intent Counterfeit (Sched. 1-3)	5 ATTEMPTS	2						1				1							4.0
333.74022C Contr. Sub Create/Del./Counterfeit Sub. (Sched. 4)	4 ATTEMPTS	1			1														1.2
333.74022E Contr. Sub Create/Deliver Analogue	15 ATTEMPTS	7				1	1	2	1	1		1							3.2
333.74032A1 Contr. Sub Possess 1,000+ Grams (Narcotic)	LIFE ATTEMPTS	22											4	2				16	10.6
333.74032A2 Contr. Sub Possess 450 - 999 Grams (Narcotic)	30 ATTEMPTS	11										1	4	4	1		1		13.1
333.74032A3 Contr. Sub Possess 50 - 449 Grams (Narcotic)	20 ATTEMPTS	52				2	3	4		4	4	4	25	3	2			1	6.8
333.74032A4 Contr. Sub Possess 25 - 49 Grams (Narcotic)	4 ATTEMPTS	4		1		1	1	1											2.1
333.74032A5 Contr. Sub Possess < 25 Grams (Narcotic)	4 ATTEMPTS	313 6	20 4	78 2	104	64	20	21	1	4			1						1.5 .5
333.74032B-A Contr. Sub Possess Analogues/Sched. 1-4	2 ATTEMPTS	32		12	10	8	1	1											1.4
333.74032B1 Contr. Sub Possess Methamphetamine	10 ATTEMPTS	198 8		17	35 3	69 4	18	27	10	10	2	5 1	5						2.3 2.1
333.74032D Contr. Sub Possess Marijuana	1 ATTEMPTS	11	2	4	5														1.0
333.7405D Contr. Sub Maintain Drug House	2 ATTEMPTS	10		4	3	3													1.2
333.74071C Contr. Sub Obtain by Fraud	4 ATTEMPTS	15 2	1	4	2	7		1											1.5 1.4
333.7407A1-A Contr. Sub Attempt Felony	LIFE ATTEMPTS	1											1						10.0
333.74101-A Contr. Sub Deliver to Minor <50 Grams (Narcotic/Cocaine)	40 ATTEMPTS	4											2	2					11.5
333.74101-D Contr. Sub Delivery to Minor, Sched. 4 and Marijuana	8 ATTEMPTS	5				2	1	1		1									2.6
333.74102-A Contr. Sub Deliver <50 Grams School Prop. (Narc/Cocaine)	, 60 ATTEMPTS	8		1	1	2		2		1			1						2.9

2013 Total Prisoner Population by Minimum Term Distribution - Drug Offenses

Page 3 of 3

		GRAND	TOTALS
		VIOL	ATIONS
		AT	TEMPTS
Compiled Laws	Offense	Max.	Penalty
	ontr. Sub Intent [40 ATTEMPTS
<	:50 Grams, School F	Prop (Narc.)	ATTEMPTS

ı				l						l							,	
	TOTAL	.5	1	1.5	2	2.5	3	3.5	4	4.5	5	10	15	20	25	>25	LIFE	AVG
	3,351	52	334	443	541	168	345	86	158	138	168	626	133	63	18	13	65	4.3
	3,260	41	293	431	526	167	343	86	157	138	166	623	133	61	18	12	65	4.3
	91	11	41	12	15	1	2		1		2	3		2		1		2.3
	3				3													2.0

NOTES: Be sure to check for related offense codes when examining a particular type of crime. They may or may not be in sequential order or even on the same page.

Largest minimum term is reported for prisoners with multiple offenses.

When minimum terms exceed maximum penalties, that may be due to anomalies in criminal justice practices, habitualized offenses, database errors, etc. Each minimum term category is rounded up from the preceding category (for example, the ten-year category includes all minimums longer than five years up to exactly ten years).

Minimum term averages are based on the raw data figures within the categories above (with life sentences excluded from the calculations).

C1c 2013 Total Prisoner Population by Minimum Term Distribution - Assaultive Offenses Page 1 of 11

															ı	1				
			TOTAL	.5	1	1.5	2	2.5	3	3.5	4	4.5	5		15		25	>25		AVG
	GRAND	TOTALS	30,239	48	532	988	1,512		1,232	560	950					2,345		2,276		11.9
	VIOL	ATIONS	29,802	38	486	904	1,419	784	1,211	540	946	594	1,473	6,173	3,756	2,327	1,839	2,265	5,047	12.0
	AT	TEMPTS	437	10	46	84	93	24	21	20	4	6	6	29	25	18	16	11	24	5.6
Compiled Laws	Offense Max.	Penalty																		
257.602A2 Police	e Officer - Flee - 4th Degree	2	37		7	21	7				1			1						1.6
(Vehi	icle Code)	ATTEMPTS																		
257.602A3-A Police	e Officer - Flee - 3rd Degree	5	258	4	61	64	69	22	18	5	4	2	2	6		1				1.9
· ·	icle Code)	ATTEMPTS	2	1	1															.7
	e Officer - Flee - Serious	4	1								1									4.0
	y Injury (Vehicle Code)	ATTEMPTS							- 10					- 10						
	e Officer - Flee - 2nd Degree	10 ATTEMPTS	110	3	6	7	24	11	19	4	9	2	6	18					1	3.2
	icle Code) e Officer - Flee - 1st Degree	15	3									2		1						6.1
	icle Code)	ATTEMPTS	3									2								0.1
	o Stop at Accident - Serious	5	16			4	5	2	3	1				1						2.3
	nirment/Death	ATTEMPTS	1			1		_	_											1.2
257.6173 Fail to	o Stop at Accident - At Fault	15	11				1	1	1	1		1	1	4	1					5.6
Death	h Result	ATTEMPTS																		
257.6254 Opera	ating Vehicle Intoxicated,	15	168		1		7	8	16		22	1	30	68	11	2		1	1	6.2
	ing Death	ATTEMPTS	1			1														1.5
	ating Vehicle Intoxicated,	15 ATTEMPTS	5					1	1				1	2						4.5
	ing Death	ATTEMPTS 5	- / -	1	4	10	19	8	10	1			2	4	2					2.0
	ating Vehicle Intoxicated, ing Serious Injury	ATTEMPTS	65 1	'	4	10 1	19	ŏ	12	'	2		2	4	-					2.8 1.3
	ng - Reckless - Causing Serious	5	3		1	'		1			1									2.4
	airment of Body Function	ATTEMPTS			·						<u>'</u>									2.4
	ng - Reckless - Causing Death	15	14				1	2	1	1	2		1	5	1					4.8
		ATTEMPTS																		
257.9044 Opera	ate - License Susp./Rev./Denied,	15	22			1	1	1	5	1	3	1	2	4	2	1				5.5
	ing Death	ATTEMPTS	1				1													1.9
·	ate - License Susp./Rev./Denied,	5	9			2	4	1	1		1									2.2
	ing Serious Injury	ATTEMPTS					1													2.0
	gerous Animal, ing Death	15 ATTEMPTS	1				1													2.0
	gerous Animal,	4	1										1							5.0
	ing Serious Injury	ATTEMPTS	.										'							3.0
	ne Safety, Operating Under	15	1											1						8.3
	ence, Death	ATTEMPTS								<u> </u>										
333.5210 AIDS	- Sexual Penetration w/	4	6		1	3			1		1									2.0
	formed Partner	ATTEMPTS																		
	r. Sub Delivery to Commit	20	1													1				20.0
Crimi	inal Sexual Conduct	ATTEMPTS																		<u> </u>

C1c 2013 Total Prisoner Population by Minimum Term Distribution - Assaultive Offenses Page 2 of 11

				ı		1								ı	1				
		TOTAL	.5	1	1.5	2	2.5	3	3.5	4	4.5	5	10	15	_	25	>25		AVG
	TOTALS	30,239	48	532		1,512		1,232	560	950					2,345				11.9
	LATIONS	29,802	38	486		1,419		1,211	540	946				ı	2,327				12.0
	TTEMPTS	437	10	46	84	93	24	21	20	4	6	6	29	25	18	16	11	24	5.6
	. Penalty																		
436.17012 Alcohol - Sell/Furnish to Minor,	10 ATTEMPTS	1				1													2.0
Causing Death 722.675 Distribute Obscene Matter to	2	5		1		1	2			1									2.3
Children	ATTEMPTS	5		'		'	_			'									2.3
750.10A Sexually Delinquent Person	LIFE	8	1					2				1	3	1					6.4
	ATTEMPTS																		
750.110A2 Home Invasion - 1st Degree	20	1,661		16	27	65	41	123	24	82	95	141	739	207	68	19	13	1	7.5
	ATTEMPTS	32	1	2	3	11	2	4	1			2	3	1	2				4.1
750.1227B Witness - Bribe/Intimidate/	10 ATTEMPTS	6				1				2		3	1						4.8
Interfere 750.1227C Witness - Intimidate/Threaten	15	12				- 1	1		1	1		1	7	1					1.7 6.3
to Kill or Injure	ATTEMPTS	2					'	1		'		'	,	'					3.0
750.1228 Witness - Retaliate Against	10	6			1		1	4											2.5
	ATTEMPTS																		
750.13 Entice Female Under 16 for	10	1				1													1.9
Immoral Purposes 750 134P3 Child Abuse 1st Dograd	ATTEMPTS	100						- 10						- 40					
750.136B2 Child Abuse - 1st Degree	15 ATTEMPTS	108 2			4	4	2	10	1	3	2	7	55	10	3	4	2	1	8.6 2.6
750.136B3 Child Abuse - 2nd Degree	4	34		4	9	7	4	2	1	3		1	3						2.6
700.100B0 Offina Albaso Zha Bogreo	ATTEMPTS	2			2	´		_		Ĭ			Ü						1.3
750.136B4 Child Abuse - 3rd Degree	2	13		1	5	2	3	1		1									1.9
	ATTEMPTS																		
750.145A Accost/Solicit Child for Immoral	1	1						1											3.0
Purposes	ATTEMPTS 4	24				1/	,	4				1							2.0
750.145A-A Children - Accost for Immoral Purposes	ATTEMPTS	36 2		2	7 2	16	6	4				1							2.0 1.3
750.145C Child Sexually Abusive Activity	20	3								1	1			1					7.1
The second secon	ATTEMPTS										•								
750.145C2 Child Sexually Abusive Activity	20	170				2	4	11		8	4	15	75	42	7	2			8.8
	ATTEMPTS	2			2														1.4
750.145C3 Child Sexually Abusive Activity,	7	8			2		1	3				2							2.9
Promote or Distribute 750.145C4-A Child Sexually Abusive Material,	ATTEMPTS 4	38		5	7	16	6	4											1.8
750.145C4-A Child Sexually Abusive Material, Possess	ATTEMPTS	38		5	′	10	О	4											ι.δ
750.145D2B Computer/Internet - Plan Crime	2	1						1											2.8
w/ Other, Max 1 - <2 yrs	ATTEMPTS																		
750.145D2D Computer/Internet - Plan Crime	10	13			3	5		1	1	2		1							2.5
w/ Other, Max 4 - <10 yrs	ATTEMPTS																		

C1c 2013 Total Prisoner Population by Minimum Term Distribution - Assaultive Offenses Page 3 of 11

			TOTAL	.5	1	1.5	2	2.5	3	3.5	4	4.5	5	10	15	20	25	>25	LIFE	AVG
	GRAND	TOTALS	30,239	48	532	988	1,512		1,232	560	950					2,345		2,276		11.9
		_ATIONS	29,802	38	486	904	1,419		1,211	540	946					2,327				12.0
		TEMPTS	437	10	46	84	93	24	21	20	4	6	6	29	25	I .	16	11	24	5.6
Compiled Laws		Penalty																		
750.145D2F	Computer/Internet - Plan Crime	20	20		3	4	2	1				1	3	6						4.2
700.110021	w/ Other, Max 15+ yrs	ATTEMPTS	20											Ü						
750.145N1	Vulnerable Adult Abuse -	15	2				1							1						3.8
	1st Degree	ATTEMPTS																		
750.157B	Homicide - Solicitation of	LIFE	7												2			4	1	27.8
750 45700	Murder	ATTEMPTS																		10.0
750.157B2	Homicide - Solicitation of Murder	LIFE ATTEMPTS	25 2		1		1		1					8	4	3	2	5	2	19.3 2.0
750.157C	Minors - Induce to Commit Felony	VAR	1						- 1										1	2.0
700.1070	Williams Triduce to commit relarly	ATTEMPTS	· ·																	'
750.158	Sodomy	15	5		1	1		1		1			1							2.6
		ATTEMPTS																		
750.197C	Escape - From Jail Through Violence	4	12		1	2	3	2	1		1			2						3.1
750 4070 4	or Assault Prison Employee	ATTEMPTS	4	1	2	1	47	0.7		7										.9
750.197C-A	Assault of Prison Employee	4 ATTEMPTS	164 29	1 7	23 16	37 5	47 1	27	9	/	5	1	5	2						2.0
750.204A	Explosives - Send w/ Intent to	5	1	/	10	5	1													2.0
700.2017	Frighten	ATTEMPTS	·				·													2.0
750.207	Explosives - Place Near Property	LIFE	2																2	
750 00705		ATTEMPTS													1					100
750.2072B	Explosives - Place Near Property Cause Property Damage	20 ATTEMPTS	2											1	1					10.8
750.208	Explosives - Aid/Abet Placement	15	2													1		1		26.5
700.200	Explosives / lid// lbet / lacement	ATTEMPTS	_													·				20.0
750.2091B	Explosives - Place w/ Intent to	20	2						1				1							4.0
	Injure, Cause Prop. Damage	ATTEMPTS																		
750.2102C	Explosives - Possess Bomb w/ 25	1												1					14.3	
750 011404	Unlawful Intent, Cause Physical Injury										1		1	4						/ 7
750.211A2A	Explosives - Mfg/Possess Explosive/ Other w/ Malicious Intent	15 ATTEMPTS	6								'		1	4						6.7
750.211A2A-A	Explosives - Mfg/Possess Molotov	4	1			1														1.1
. 33.2717.27171	Cocktail	ATTEMPTS																		
750.211A2B	Explosives - Mfg/Possess Molotov	20	6								1		1	4						6.2
	Cocktail/Other w/ Prop. Damage																			
750.211A2C	Explosives - Mfg/Possess Molotov	25	2												2					14.5
750 242	Cocktail/Other w/ Physical Injury	ATTEMPTS	4.4				4					- 1		4.0		-	4			10.7
750.213	Extortion	20 ATTEMPTS	44		1		1		3	"	2	1	4	19	3	7	1	2		10.7 5.3
		, tr i Livii 13	<u> </u>																	0.3

C - 52

C1c 2013 Total Prisoner Population by Minimum Term Distribution - Assaultive Offenses

Page 4	of	1	1
raye 4	UI	1	1

			TOTAL	.5	1	1.5	2	2.5	3	3.5	4	4.5	5	10	15	20	25	>25	LIFE	AVG
	GRAND	TOTALS	30,239	48	532	988	1,512	808	1,232	560	950	600	1,479	6,202	3,781	2,345	1,855	2,276	5,071	11.9
	VIO	_ATIONS	29,802	38	486	904	1,419	784	1,211	540	946	594	1,473	6,173	3,756	2,327	1,839	2,265	5,047	12.0
	A	TEMPTS	437	10	46	84	93	24	21	20	4	6	6	29	25	18	16	11	24	5.6
Compiled Lav	vs Offense Max	Penalty																		
750.234B	Weapons - Firearms, Discharge	4	7		1	1	4				1									2.0
	in/at Bldg.	ATTEMPTS																		
750.2374	Weapons - Firearms, Discharge	15	1															1		33.0
	OUIL Cause Death	ATTEMPTS																		
750.240	Willfully Raise False Fire Alarm	1 ATTEMPTS	1					1												2.5
750.316	Homicide	LIFE	1,605												1			1	1,603	22.5
750.516	Homiciae	ATTEMPTS	1,605												'			'	11	22.5
750.316-A	Homicide - Murder 1st Degree,	LIFE	1,109				1											1	1,107	16.0
	Premeditated	ATTEMPTS	3																3	
750.316-B	Homicide - Felony Murder	LIFE	729													1		1	727	30.0
		ATTEMPTS																		
750.316-C	Homicide - Open Murder,	LIFE	244													3	4	9	228	31.1
750 217 D	Statutory Short Form	ATTEMPTS	1																1	
750.316-D	Homicide - Murder of Peace/ Corrections Officer	LIFE ATTEMPTS	'																	
750.317	Homicide - Murder 2nd Degree	LIFE	3,671										6	142	445	683	739	1.019	637	25.6
755.517		ATTEMPTS	24											1	2	5	4	6	6	25.1
750.317A	Deliver Controlled Substance	LIFE	25				2			1	1		3	7	6	3		2		11.6
	Cause Death	ATTEMPTS																		
750.321	Homicide - Manslaughter	15	60				3		3	3	4	1	7	29	2	5		3		9.6
750,004,4		ATTEMPTS	4/0							4	4.0		- 00		0.7	,				0.7
750.321-A	Homicide - Manslaughter, Statutory Short Form	15 ATTEMPTS	169 2				3	2	5 1	1	12	4	23	83 1	27	6		3		8.7 4.4
750.321-C	Homicide - Manslaughter,	15	115		1	2	5	4	5	3	5	4	23	48	9	4	1		1	6.8
700.021 0	Involuntary	ATTEMPTS	2		·	-	1				Ĭ		1		 	'				3.4
750.321-E	Homicide - Manslaughter w/	15	44					2	2		3	1	6	23	4	3				8.2
	Motor Vehicle	ATTEMPTS																		
750.322	Homicide - Willful Killing of Unborn	15	1													1				20.0
750,004	Child	ATTEMPTS																		
750.324	Homicide - Negligent Homicide	2 ATTEMPTS	2			1			1											2.1
750.329	Homicide - Manslaughter, Death	15	16						2	1	1		4	7	1					5.8
750.527	w/ Weapon, Aim w/o Malice	ATTEMPTS	10							'	'		-	′	'					5.0
750.335A	Indecent Exposure (Sexually	1	9	1			2							6						5.4
	Delinquent Person)	ATTEMPTS																		
750.335A2B	Aggravated Indecent Exposure	2	14		3	7	1		1				1		1					2.5
		ATTEMPTS																		

C - 53

C1c 2013 Total Prisoner Population by Minimum Term Distribution - Assaultive Offenses Page 5 of 11

			TOTAL	.5	1	1.5	2	2.5	3	3.5	4	4.5	_	10			25			_
		TOTALS	30,239	48	532	988	1,512		1,232	560	950					2,345				11.9
		LATIONS	29,802	38	486	904	1,419		1,211	540	946				ı	2,327				12.0
Commiled Law		TEMPTS	437	10	46	84	93	24	21	20	4	6	6	29	25	18	16	11	24	5.6
Compiled Lav		Penalty																		
750.335A2C	Indecent Exposure by Sexually Delinquent Person	LIFE ATTEMPTS	37		1	4	1	2		3		2	5	12	6		1			6.8
750.338	Gross Indecency Between Males, Commit/Procure	5 ATTEMPTS	5		2		1	1						1						2.5
750.338B	Gross Indecency Between	5	10			4	1	2	1		1				1					3.1
	Male & Female, Commit/Procure	ATTEMPTS	1				1													1.7
750.349	Kidnapping	LIFE	280						1	1	2		4	26	57	46	33	51	59	22.0
750.349	Kidnapping - Involuntary Servitude	ATTEMPTS LIFE	2											1	1			1		21.0 6.8
		ATTEMPTS												'						
750.349A	Prisoner Taking Hostage	LIFE ATTEMPTS	5												1			2	2	41.6
750.349B	Unlawful Imprisonment	15	97			2	2	6	10	5	10	7	8	33	9	3		1	1	7.1
		ATTEMPTS	8			1	2		1	4							_			2.6
750.350	Kidnapping - Child Enticement	LIFE ATTEMPTS	20 2		1		1		1			2	2	2	2	4	2	3	1	16.4 1.4
750.377B	Malicious Destruction Fire/	4	45		10	14	12	4	1		4									1.7
	Police Property	ATTEMPTS	2			1		1												1.8
750.3942C	Throw Objects at Trains/Cars, Causing Injury	4 ATTEMPTS	1			1														1.3
750.397	Mayhem	10 ATTEMPTS	1				1													2.0
750.397A	Food - Place Harmful Objects In	10	1					1												2.4
750.411H2B	Stalking a Minor	ATTEMPTS 5	6		1	2	1			1				1						3.1
750.411628	Staiking a Willion	ATTEMPTS	1		'	1	'			'				'						1.2
750.4111	Stalking - Aggravated	5	104	1	11	13	32	15	8	6	5		3	5	4			1		3.1
		ATTEMPTS	3			2	1													1.5
750.411I2B	Stalking a Minor - Aggravated	10 ATTEMPTS	5				2	2	1											2.3
750.411S2B	Unlawful Posting Message w/ Aggravating Circumstances	5 ATTEMPTS	1										1							5.0
750.4362A	Poisoning - Food/Drink/Medicine/	15	1											1						8.0
	Water	ATTEMPTS																		
750.455	Prostitution - Pandering	20 ATTEMPTS	2		1								1							2.9
750.459	Prostitution - Transport Female	20	3												2		1			18.0
	(perhaps compel)	ATTEMPTS								$oxed{oxed}$										

C1c 2013 Total Prisoner Population by Minimum Term Distribution - Assaultive Offenses Page 6 of 11

										ı						ı				ı
			TOTAL	.5	1	1.5	2	2.5	3	3.5	4	4.5	5	10	15	_	25	>25		AVG
	GRAND	TOTALS	30,239	48	532	988	1,512	808	1,232	560	950	600	1,479	6,202	3,781	2,345	1,855	2,276	5,071	11.9
	VIO	LATIONS	29,802	38	486	904	1,419	784	1,211	540	946	594	1,473	6,173	3,756	2,327	1,839	2,265	5,047	12.0
	ΑT	TEMPTS	437	10	46	84	93	24	21	20	4	6	6	29	25	18	16	11	24	5.6
Compiled Law	vs Offense Max	Penalty																		
750.462G	Human Trafficking - Recruit	20	1											1						6.0
	Minor, Sexually Abusive Activity	ATTEMPTS																		
750.479-B	Police Officer/Public Officer -	2	1						1											3.0
	Resist/Obstruct	ATTEMPTS																		
750.4792	Public Officer - Assault/Obstruct	2	8		1	5		1		1										1.5
		ATTEMPTS																		
750.4793	Public Officer - Assault/Obstruct	4	4			1	3													1.7
	Cause Injury	ATTEMPTS																		
750.4794	Public Officer - Assault/Obstruct	10 ATTEMPTS	1								1									4.0
750.479A2	Cause Serious Injury	2	8			3	2	1	2											1.9
75U.479A2	Police Officer - Flee (Penal Code) 4th Degree	ATTEMPTS	8			3	2	'	2											1.9
750.479A3	Police Officer - Flee (Penal Code)	5	77		6	15	24	7	10	3	3	3	3	3						2.4
750.477A5	3rd Degree	ATTEMPTS	2			2		,	10		ا ا	5	3	3						1.2
750.479A4-A	Police Officer - Flee (Penal Code)	10	17			1	3	1		1	2		2	4	2	1				6.2
	2nd Degree	ATTEMPTS																		
750.479A5	Police Officer - Flee (Penal Code)	15	1												1					15.0
	Serious Injury	ATTEMPTS																		
750.479B2	Peace Officer - Disarm Firearm	10	5			1			1				1		1				1	6.0
		ATTEMPTS																		
750.483A2B	Interfere w/ Crime Report Threat	10	6				2	2	1				1							2.7
750 4004 40	to Kill/Injure	ATTEMPTS	2					1			1									3.2
750.483A4B	Interfere w/ Police Investigation	10 ATTEMPTS	2							2										3.3
750.520	Threat to Kill/Injure Rape	LIFE	14															1	13	60.0
750.520	каре	ATTEMPTS	14															'	13	00.0
750.520B	CSC - 1st Degree - Multiple	LIFE	952		1				1	2	2	3	8	102	179	132	120	224	178	23.0
	Variables	ATTEMPTS	5					1		_	_						2		2	17.4
750.520B1A	CSC - 1st Degree - Person	LIFE	1,411		2		6	6	10	5	12	8	29	279	401	245	195	144	69	16.9
	Under 13	ATTEMPTS	5				1							1		1	2			16.4
750.520B1B	CSC - 1st Degree - Relationship	LIFE	455				2	1	3	5	2	3	20	107	152	77	38	36	9	14.9
		ATTEMPTS	3				2									1				7.9
750.520B1C	CSC - 1st Degree - During Felony	LIFE	140						1	1	1		1	10	27	23	13	50	13	24.5
750 5000:5		ATTEMPTS	1											4.5	1	_				15.0
750.520B1D	CSC - 1st Degree - Accomplices	LIFE ATTEMPTS	48										2	12	7	9	6	10	2	19.6
750.520B1E	CSC - 1st Degree - Weapon Used	LIFE	174									1		15	34	30	24	45	25	23.3
/5U.52UBTE	CSC - 1st Degree - weapon Used	ATTEMPTS	1/4									1		15	54	30	24	45	25	27.5
		ATTEME TO					\Box													27.5

C - 55

C1c 2013 Total Prisoner Population by Minimum Term Distribution - Assaultive Offenses Page 7 of 11

		TOTAL	.5	1	1.5	2	2.5	3	3.5	4	4.5	5	10	15	20	25	>25	LIFE	AVG
GRAND T	OTALS	30,239	48	532	988	1,512	808	1,232	560	950	600	1,479	6,202	3,781	2,345	1,855	2,276	5,071	11.9
VIOLA	TIONS	29,802	38	486	904	1,419	784	1,211	540	946	594	1,473	6,173	3,756	2,327	1,839	2,265	5,047	12.0
ATTI	EMPTS	437	10	46	84	93	24	21	20	4	6	6	29	25	18	16	11	24	5.6
Compiled Laws Offense Max. P	Penalty																		
750.520B1F CSC - 1st Degree - Personal Injury	LIFE	243					2	1		1	2	2	28	58	41	47	48	13	21.0
	ATTEMPTS																		
750.520B1G CSC - 1st Degree - Injury to	LIFE	8									1		2	2	1	1	1		17.5
modpasitated vistim	ATTEMPTS																		
750.520B1H CSC - 1st Degree - Mentally	LIFE	14					1						5	2	3		3		15.5
Biodeliou Holationio	ATTEMPTS	201				- 1							10	11	10	120	27	,	24.0
750.520B2B	LIFE ATTEMPTS	201				1	1	1				2	13	11	10	130	27	6	24.0
750.520B2C	LIFE	9	-				- '							1				8	15.0
	ATTEMPTS	/												'				U	13.0
750.520C CSC - 2nd Degree - Multiple	15	191		3	10	21	8	19	7	13	3	29	63	12	1	2			5.7
Variables	ATTEMPTS	3				2		1											2.3
750.520C1A CSC - 2nd Degree - Person	15	753		8	30	76	39	69	27	58	15	103	260	44	22		2		5.9
Under 13	ATTEMPTS	14		1	4	6	1		1				1						2.2
750.520C1B CSC - 2nd Degree - Relationship	15	143		2	7	19	4	14	4	9	1	26	51	4		1		1	5.1
	ATTEMPTS	1				1													1.7
750.5200 TC CSC - 2Hd Degree - During reiony	15 ATTEMPTS	20		1	1		1	2		2	2	2	8	1					5.4
750.520C1D CSC - 2nd Degree - Accomplices	15	11			1	1		2	1	2			4						4.3
	ATTEMPTS	1			1														1.5
750.520C1E CSC - 2nd Degree - Weapon Used	15 ATTEMPTS	4							1				2		1				9.6
750.520C1F CSC - 2nd Degree - Personal Injury	15	61			2	6	6	6		9	3	8	15	2	3		1		5.9
	ATTEMPTS	3			1								1	1					6.8
modpasitated vistim	15 ATTEMPTS	9			1	3	1	1				1	2						3.4
750.520C1H CSC - 2nd Degree - Mentally Disabled Relationship	15 ATTEMPTS	14			2	3	1	1	1	1		2	2	1					4.3
750.520C1I CSC - 2nd Degree - State Prisoner	15	1											1						5.4
	ATTEMPTS																		
750.520C2B CSC - 2nd Degree - Person <13,	15 ATTEMPTS	214		8	9	18	14	13	11	18	5	39	66	8	3	1		1	5.4
Defendant 17+ yrs. 750.520D CSC - 3rd Degree - Multiple	15	331		10	3	2 14	11	1 23	5	18	10	32	156	35	6	3	3	1	1.8 7.4
	ATTEMPTS	7		10	4	7	- ' '	23	5	10	10	<u>3</u> ∠	100	ა ე	°	3	3	ı	1.9
750.520D1A CSC - 3rd Degree - Person 13-15	15	796		19	28	53	33	66	33	47	29	93	320	46	22	5	1	1	6.2
	ATTEMPTS	50		3	15	18	6	4	2	1		~	1						2.1
750.520D1B CSC - 3rd Degree - Force/	15	366		1	5	14	8	17	8	18	13	47	172	39	14	6	4		8.1
Coercion	ATTEMPTS	10		2	3	3	1						1						2.4

C1c 2013 Total Prisoner Population by Minimum Term Distribution - Assaultive Offenses Page 8 of 11

																ı					
				TOTAL	.5	1	1.5	2	2.5	3	3.5	4	4.5	5	10	15		25	>25		_
			TOTALS	30,239	48 38	532	988	I ' I		1,232	560	950					2,345				11.9
			LATIONS FTEMPTS	29,802 437	38 10	486 46	904 84	1,419 93	784 24	1,211 21	540 20	946 4	594	1,4/3	6,173 29	3,756 25	2,327 18	1,839	11	24	12.0 5.6
	Compiled Laws		. Penalty	437	10	40	04	73	24	2.1	20	7	U		27	23	10	10	''	24	3.0
	750.520D1C	CSC - 3rd Degree - Incapacitated	15	67		3	2	6	7	6	1	5	3	5	23	4	1	1			5.9
	750.520DTC	Victim	ATTEMPTS	3		3	2	2	,	0	'	5	3	5	23 1	4	'	'			3.6
	750.520D1D	CSC - 3rd Degree - Incest	15	101		1	2	4	1	5	6	4	4	10	62	2					6.6
			ATTEMPTS	2				2													1.9
	750.520D1E	CSC - 3rd Degree - Student	15	10						1	2	2		2	3						5.2
	750.520E	CSC - 4th Degree - Multiple	ATTEMPTS 2	11		1	3	3	1			2			1						2.7
	730.320L	Variables	ATTEMPTS	''		'	3	ا	'												2.7
	750.520E1A	CSC - 4th Degree - Force/	2	40	3	6	19	3	2	3	1	1			2						1.8
		Coercion	ATTEMPTS																		
	750.520E1A-A	CSC - 4th Degree - Victim 13-16	2 ATTEMPTS	26	1	5	12	3	1		1	2		1							1.7
	750.520E1B	CSC - 4th Degree - Incapacitated	2	6			4				1	1									2.0
		Victim	ATTEMPTS																		
	750.520E1F-A	CSC - 4th Degree - Student	2	2			2														1.3
!	750.520E1G	CSC - 4th Degree - Incest	ATTEMPTS 2	4			1	2		1											1.9
	750.520E1G	CSC - 4th Degree - Incest	ATTEMPTS	4			I	2		'											1.9
	750.520F	CSC - 2nd+ Offense	LIFE	14		1								5	4	2	2				9.2
			ATTEMPTS																		
	750.520G1	CSC - Assault w/ Intent to Commit	10 ATTEMPTS	294		5	22	63	25	38	24	21	7	28	53	4		2	2		3.9
	750.520G2	Sexual Penetration CSC - 2nd Degree Assault	5 5	58		2	13	2 19	7	8	3	2		2	1					1	2.1
	750.52002	211d Degree Assault	ATTEMPTS	30			15	'/	,	0		-									2.2
	750.529	Robbery - Armed	LIFE	4,450		2	7	61	88	119	131	136	186	203	1,461	1,024	431	206	245	150	11.7
			ATTEMPTS	43				4	2	3			5		6	11	5	4	3		12.7
	750.529A	Carjacking	LIFE ATTEMPTS	633 5				5	20	30	16	31	44 1	52 1	226 2	131 1	35	17	21	5	9.6 7.6
	750.530	Robbery - Unarmed	15	957	1	28	39	128	77	150	34	98	35	112	197	35	12	2	4	5	4.7
			ATTEMPTS	18		4	5	2	1	1	2			1	2						2.8
	750.531	Bank Robbery/Safe Breaking	LIFE	18					1	2			1		1	3	4	2	1	3	14.8
	750 524 4	Dank Dahlam	ATTEMPTS	444		2	4	9	4	40	_	- 40		4.0	40		11	5		2	0.4
	750.531-A	Bank Robbery	LIFE ATTEMPTS	141		2	4	9	4	10	5	13 1	2	10	49 1	11	11	5	4	2	8.4 6.0
	750.531-B	Safe Breaking	LIFE	70			2	3	2	7	4	8	1	8	23	6	4		2		7.0
			ATTEMPTS																		
	750.532	Seduction	5	1					1												2.1
			ATTEMPTS			\Box		\Box			\Box						ш				$oldsymbol{oldsymbol{\sqcup}}$

C1c 2013 Total Prisoner Population by Minimum Term Distribution - Assaultive Offenses Page 9 of 11

			TOTAL	.5	1	1.5	2	2.5	3	3.5	4	4.5	_		15		25		LIFE	-
		TOTALS	30,239	48	532		l ' I		1,232	560	950					2,345				11.9
		LATIONS	29,802	38	486		1,419		1,211	540	946		1,473			2,327				12.0
		TTEMPTS	437	10	46	84	93	24	21	20	4	6	6	29	25	18	16	11	24	5.6
Compiled Lav	ws Offense Max	c. Penalty																		\square
750.539J2A1	Surveil Unclothed Person	2	1					1												2.1
		ATTEMPTS																		
750.539J2A2	Surveil Unclothed Person -	5 ATTEMPTS	1										1							5.0
750.539J2B	2nd Offense	5 ATTEMPTS	9		1	2	3	1					2							2.4
/50.539J2B	Capture/Distribute Image of Unclothed Person	ATTEMPTS	9			2	3	'												2.4
750.5405B	Interfere w/ Electronic	4	5		1	2	1				1									1.9
700.01002	Communications, Injury/Death	ATTEMPTS			·	-	·				<u> </u>									'''
750.543P	Terrorism - Use of Internet/	20	1											1						6.5
	Telecomm. to Commit	ATTEMPTS																		
750.72	Arson - Dwelling House/	20	13			1					1		3	6	1			1		8.5
	Curtilage	ATTEMPTS	1				1													2.0
750.72-A	Arson - Dwelling House	20 ATTEMPTS	153		5	6 1	7	7	6	4	7	5	23	60	16	6		1		6.8
750.72-B	Arson - Dwelling House/	20	7 8		2	1	2			1	1	1		1 5						2.5 6.4
	Curtilage	ATTEMPTS	0				'				'	ı		5						0.4
750.73	Arson - Real Property	10	56	1	3	7	12	4	4	5	2		7	6	2	2			1	4.1
	, ,	ATTEMPTS	2		1					1										2.1
750.731	Arson - Second Degree	20	4			1			1				1		1					6.0
		ATTEMPTS	1					1												2.4
750.74	Arson - Personal Property,	4	3		1	1								1						2.9
750.741C1	Over \$50 Arson - Personal Property,	ATTEMPTS 5	8		1	5			1					1						
750.74101	\$1K - <\$20K	ATTEMPTS	8		'	5			ı					ı						2.2
750.741D1	Arson - Personal Property,	10	3			1	1		1											2.1
700171121	\$20K or More	ATTEMPTS					'		·											
750.75	Arson - Insured Property	10	7		1		1				4		1							3.4
		ATTEMPTS																		
750.751	Fourth Degree Arson	5	2		1	1														1.1
750 7716		ATTEMPTS																		
750.771C1	Arson - Preparation to Burn Property	, 5 ATTEMPTS	5			1	2	1	1											2.1
750.771D1	\$1K - <\$20K Arson - Preparation to Burn Property		6			2	1				2				1					4.1
750.77101	\$20K or More	ATTEMPTS	0			_	'								'					4.1
750.814	Domestic Violence - 3rd Offense	2	201	2	35	67	48	15	17	5	9		2	1						1.8
		ATTEMPTS	2			1	1													1.5
750.81A	Assault - Aggravated	1	1		1															1.0
		ATTEMPTS																		oxed

C - 58

C1c 2013 Total Prisoner Population by Minimum Term Distribution - Assaultive Offenses Page 10 of 11

											1									
			TOTAL	.5	1	1.5	2	2.5	3	3.5	4	4.5	5	10	15	_	25	>25		AVG
		TOTALS	30,239	48	532	988	1,512		1,232	560	950				ı	2,345				11.9
	VIOI	LATIONS	29,802	38	486	904	1,419	784	1,211	540	946	594	1,473	6,173	3,756	2,327	1,839	2,265	5,047	12.0
	AT	TEMPTS	437	10	46	84	93	24	21	20	4	6	6	29	25	18	16	11	24	5.6
Compiled La	aws Offense Max	Penalty																		
750.81A3	Domestic Violence, Aggravated -	2	21		3	7	5	3	2		1									1.8
	2nd Offense	ATTEMPTS																		
750.81D1	Police Officer - Assault/Resist/	2	287	4	53	121	53	22	13	4	11	2	1	3						1.7
	Obstruct	ATTEMPTS	1			1														1.2
750.81D2	Police Officer - Assault/Resist/	4 ATTEMPTS	43	2	12	9	9	2	4	2			3							1.8
750.81D3	Obstruct, Causing Injury Police Officer - Assault/Resist/	15	9				2				2			2	1	2				8.9
750.6103	Obstruct, Serious Impairment	ATTEMPTS	9											2	'					0.9
750.82	Felonious Assault	4	433	8	54	112	150	46	36	3	14	1	7	2						1.9
		ATTEMPTS	14		4	10						·		_						1.1
750.83	Assault w/ Intent to Murder	LIFE	1,430				3	3	9	4	7	13	15	303	337	227	167	216	126	18.2
		ATTEMPTS	15					1						3	5	3	3			15.3
750.84	Assault w/ Intent to do Great	10	1,080	3	22	18	122	73	140	63	102	25	141	294	51	10	4	3	9	5.0
	Bodily Harm Less Than Murder	ATTEMPTS	34		3	9	9	3	3	4	1			2						2.4
750.841B	Assault by Strangulation	10 ATTEMPTS	18			2	5	2	1	1	3		1	3						3.1
750.85	Torture	LIFE	8 55		2	1	4	1	1		2			6	19	15	2	9	1	1.6 18.1
750.65	Torture	ATTEMPTS	55						'		2			0	19	15	2	9	'	10.1
750.86	Assault w/ Intent to Maim	10 ATTEMPTS	5				1		1				1	2						4.5
750.87	Assault w/ Intent to Commit Felony	10 ATTEMPTS	4							1				2	1					8.6
750.88	Assault w/ Intent to Rob	15	98	1	3	5	16	5	15	3	8	4	11	16	8	1		2		5.4
	While Unarmed	ATTEMPTS	2			1							1							3.2
750.89	Assault w/ Intent to Rob	LIFE	571		1	3	5	12	11	22	13	23	28	170	146	60	26	27	24	11.7
750.004	While Armed Assault - Pregnant Individual,	ATTEMPTS LIFE	4							1				1		1			1	10.5
750.90A	Miscarriage/Stillbirth w/ Intent	ATTEMPTS	'													'				20.0
750.90DA	Pregnant Indiv Oper. Under Infl.,	15	2										1		1					7.7
, 33., 35.	Miscarriage/Stillbirth	ATTEMPTS																		'''
750.91	Homicide - Attempted Murder	LIFE ATTEMPTS	23											5	8	3	4	1	2	15.8 10.5
752.541	Riot	10	1				1								 '					1.6
, 32.311		ATTEMPTS	·				'													'
752.542A	Prisons - Riots	10	6								1		1	3	1					7.7
		ATTEMPTS																		
752.861	Weapons - Firearms, Careless	2	1						1											2.7
	Use Cause Injury/Death	ATTEMPTS																		

C1c 2013 Total Prisoner Population by Minimum Term Distribution - Assaultive Offenses

	TOTAL	.5	1	1.5	2	2.5	3	3.5	4	4.5	5	10	15	20	25	>25	LIFE	AVG
GRAND TOTALS	30,239	48	532	988	1,512	808	1,232	560	950	600	1,479	6,202	3,781	2,345	1,855	2,276	5,071	11.9
VIOLATIONS	29,802	38	486	904	1,419	784	1,211	540	946	594	1,473	6,173	3,756	2,327	1,839	2,265	5,047	12.0
ATTEMPTS	437	10	46	84	93	24	21	20	4	6	6	29	25	18	16	11	24	5.6
Compiled Laws Offense Max. Penalty																		
767.61A Offense by Sexually LIFE	1				1													2.0
Delinquent ATTEMPTS																		

NOTES: Be sure to check for related offense codes when examining a particular type of crime. They may or may not be in sequential order or even on the same page.

Largest minimum term is reported for prisoners with multiple offenses.

When minimum terms exceed maximum penalties, that may be due to anomalies in criminal justice practices, habitualized offenses, database errors, etc. Each minimum term category is rounded up from the preceding category (for example, the ten-year category includes all minimums longer than five years up to exactly ten years).

Minimum term averages are based on the raw data figures within the categories above (with life sentences excluded from the calculations).

Page 1 of 10

GRAND TOTALS VIOLATIONS ATTEMPTS Compiled Laws Offense Max. Penalty 28.2951B-A State ID Card - Alter/Forge/Use 5 to Commit Felony or Misdemeanor ATTEM 28.2952-A State ID Card - Alter/Forge Intent to 5	PTS
VIOLATIONS ATTEMPTS Compiled Laws Offense Max. Penalty 28.2951B-A State ID Card - Alter/Forge/Use to Commit Felony or Misdemeanor ATTEM 28.2952-A State ID Card - Alter/Forge Intent to 5	PTS
VIOLATIONS ATTEMPTS Compiled Laws Offense Max. Penalty 28.2951B-A State ID Card - Alter/Forge/Use to Commit Felony or Misdemeanor ATTEM 28.2952-A State ID Card - Alter/Forge Intent to 5	PTS
Compiled Laws Offense Max. Penalty 28.2951B-A State ID Card - Alter/Forge/Use to Commit Felony or Misdemeanor ATTEM 28.2952-A State ID Card - Alter/Forge Intent to 5	PTS
Compiled Laws Offense Max. Penalty 28.2951B-A State ID Card - Alter/Forge/Use to Commit Felony or Misdemeanor ATTEM 28.2952-A State ID Card - Alter/Forge Intent to 5	PTS
28.2951B-A State ID Card - Alter/Forge/Use to Commit Felony or Misdemeanor ATTEM 28.2952-A State ID Card - Alter/Forge Intent to 5	PTS
to Commit Felony or Misdemeanor ATTEM 28.2952-A State ID Card - Alter/Forge Intent to 5	
28.2952-A State ID Card - Alter/Forge Intent to 5	
	PTS
	PTS
Deliver/Possess 2 or More ATTEM	
28.729 Sex Offender - Fail to Register 4	
ATTEM	PTS
257.602A3-A Police Officer - Flee - 3rd Degree 5	
(Vehicle Code) ATTEM	
257.602A4-A Police Officer - Flee - 2nd Degree 10	
(Vehicle Code) ATTEM	PTS
257.617 Fail to Stop at Accident - Serious 5	D.T.O.
Impairment/Death ATTEM	PIS
257.6173 Fail to Stop at Accident - At Fault 15	DTO
Death Result ATTEM	PIS
257.6254 Operating Vehicle Intoxicated, 15	DTO
Causing Death ATTEM	P15
257.6254A Operating Vehicle Intoxicated, 15	DTC
Causing Death ATTEM	P15
257.6255-A Operating Vehicle Intoxicated, 5 Causing Serious Injury ATTEM	DTC
causing content injury	F13
,	PTS
Contr. Sub 3rd Offense ATTEM 257.6257A2 Operating Vehicle Intoxicated, 5	13
w/ Occupant <16 - 2nd+ Offense ATTEM	PTS
257.6263 Driving - Reckless - Causing Serious 5	
Impairment of Body Function ATTEM	PTS
257.6264 Driving - Reckless - Causing Death 15	
ATTEM	PTS
257.903 Motor Vehicle Code, False 5	
Certification ATTEM	PTS
257.9044 Operate - License Susp./Rev./ 15	
Denied, Causing Death ATTEM	PTS
257.9045 Operate - License Susp./Rev./ 5	
Denied, Causing Serious Injury ATTEM	PTS
333.5210 AIDS - Sexual Penetration w/ 4	
Uninformed Partner ATTEM	PTS
333.74012A1 Contr. Sub Del/Mfg 1,000+ LIFE	
Grams (Narc. or Cocaine) ATTEM	PTS

TOTAL*	.5	1	1.5	2	2.5	3	3.5	4	4.5	5	10	15	20	25	>25	LIFE	AVG
2,059	29	136	241	319	96	139	43	82	39	86	303	126	92	62	48	197	6.3
2,008	28	129	231	310	96	138	42	82	39	86	303	126	92	62	48	196	6.4
30	1	7	10	9		1	1									1	1.5
1		1															1.0
1	1																.5
1					1												2.3
3			2	1													1.6
3		1									2						5.3
4			1	2			1										2.0
1				1													1.6
23				2	1	3		1		3	12	1					5.8
2					1						1						4.3
8	1	1	2	2	2												1.5
34	2	8	10	9		2	1	2									1.6
2			2														1.5
2		1						1									2.4
1											1						6.0
1			1														1.5
3						2			1								3.4
2			1					1									2.7
1			1														1.4
4											1	1	2				15.7
				\Box													

C2

2013 Prisoner Population by Minimum Term Distribution for Women - All Offenses

Page 2 of 10

	GRAN	ID TOTALS
	VI	OLATIONS
		ATTEMPTS
Compiled Laws	s Offense Ma	ax. Penalty
333.74012A2	Contr. Sub Del/Mfg 450 - 999	30
	Grams (Narc. or Cocaine)	ATTEMPTS
333.74012A3	Contr. Sub Del/Mfg 50 - 449	20
	Grams (Narc. or Cocaine)	ATTEMPTS
333.74012A4	Contr. Sub Del/Mfg Under 50	20
	Grams (Narc. or Cocaine)	ATTEMPTS
333.74012B-A	Contr. Sub Del/Mfg (Sched. 1-3), 7
	Except Marijuana	ATTEMPTS
333.74012B1	Contr. Sub Del/Mfg Meth/Ecstas	y 20 ATTEMPTS
333.74012C-A	Contr. Sub Del/Mfg (Sched. 4) 4
		ATTEMPTS
333.74012D3	Contr. Sub Del/Mfg Marijuana	4 ATTEMPTS
333.7401C2A	Contr. Sub Operate/Maintain La	b 10 ATTEMPTS
333.7401C2B	Contr. Sub Operate/Maintain La	
333.740102B	Near Minor	ATTEMPTS
333.7401C2C	Contr. Sub Operate/Maintain La	b 20
	Involving Hazardous Waste	ATTEMPTS
333.7401C2E	Contr. Sub Operate/Maintain La	b 25
	Involving Firearm	ATTEMPTS
333.7401C2F	Contr. Sub Operate/Maintain La	
	Involving Meth	ATTEMPTS
333.74022E	Contr. Sub Create/Deliver	15
000 7400040	Analogue	ATTEMPTS
333.74032A3	Contr. Sub Possess 50 - 449	20 ATTEMPTS
333.74032A5	Grams (Narcotic) Contr. Sub Possess < 25 Gram	
333.74U3ZA3	(Narcotic)	ATTEMPTS
333.74032B-A	Contr. Sub Possess	2
555.7 1002D A	Analogues/Sched. 1-4	ATTEMPTS
333.74032B1	Contr. Sub Possess	10
	Methamphetamine	ATTEMPTS
333.74032D	Contr. Sub Possess Marijuana	1
		ATTEMPTS
333.74071C	Contr. Sub Obtain by Fraud	4
		ATTEMPTS

_												,					
TOTAL*	.5	1	1.5	2	2.5	3	3.5	4	4.5	5	10	15	20	25	>25	LIFE	AVG
2,059	29	136	241	319	96	139	43	82	39	86	303	126	92	62	48	197	6.3
2,008	28	129	231	310	96	138	42	82	39	86	303	126	92	62	48	196	6.4
30	1	7	10	9		1	1									1	1.5
2											1		1				14.8
11				1						1	9						7.1
''				'						'	9						7.1
32		3	7	10	3	3	4	2									2.1
2		2															1.0
5			1	3		1											1.9
17				2		5		1	3	1	4	1					4.6
17						5		'	3	'	4	'					4.0
2			1	1													1.7
1		1															1.0
4				1		1				1	1	-					3.9
1				'		'				'	<u>'</u>						3.7
5						1	1		1	1	1						5.0
8				2		2		2	1		1						3.5
2						1		1									3.5
_								•									0.0
59			2	15	5	12	1	2	8	2	12						3.6
1			1														1.1
1						1											3.0
2									1	1							4.6
42	1	11	17	9	2		1				1						1.7
1	1																.3
2		1		1													1.4
19			5	7	1	3		1		1	1						2.5
3			1	2													1.7
2			2									T					1.3
																	4.7
5 2			1 2	4													1.7 1.4
																	1.4

Page 3 of 10

	GRA	ND TOTALS
	V	IOLATIONS
		ATTEMPTS
Compiled Laws	offense M	lax. Penalty
333.74101-A	Contr. Sub Deliver to Minor	40
	<50 Grams (Narcotic/Cocaine)	ATTEMPTS
400.601-B	Fraud - Welfare, Over \$500	4
		ATTEMPTS
445.65	Identity Theft	5
		ATTEMPTS
445.65B	Identity Theft - Third Offense	15
		ATTEMPTS
445.67	Identity Theft - Obtain/Possess	
	Transfer ID w/ Intent	ATTEMPTS
750.110	Breaking & Entering - Bldg.	15
750 440 4	w/ Intent	ATTEMPTS
750.110-A	Breaking & Entering - Unoccup	ied 10 ATTEMPTS
750.110A2	Bldg. w/ Intent Home Invasion - 1st Degree	20
750.110A2	nome mvasion - 1st Degree	ATTEMPTS
750.110A3	Home Invasion - 2nd Degree	15
		ATTEMPTS
750.110A4	Home Invasion - 3rd Degree	5
		ATTEMPTS
750.111	Breaking & Entering - Entry w/	
750.447	Breaking, w/ Intent	ATTEMPTS
750.116	Burglar's Tools - Possess	10 ATTEMPTS
750.131A1	Check - No Account	2
750.151A1	CHECK - NO ACCOUNT	ATTEMPTS
750.131A2	Check - Non-Sufficient Funds,	2
	Three w/in 10 days	ATTEMPTS
750.136B2	Child Abuse - 1st Degree	15
		ATTEMPTS
750.136B3	Child Abuse - 2nd Degree	4
		ATTEMPTS
750.136B4	Child Abuse - 3rd Degree	2
7504454		ATTEMPTS
750.145A-A	Children - Accost for Immoral	4 ATTEMPTS
750.145C2	Purposes Child Soxually Abusiya Activity	
730.14362	Child Sexually Abusive Activity	ATTEMPTS
		ALI LIVII. 13

TOTAL*	.5	1	1.5	2	2.5	3	3.5	4	4.5	5	10	15	20	25	>25	LIFE	AVG
2,059	29	136	241	319	96	139	43	82	39	86	303	126	92	62	48	197	6.3
2,008	28	129	231	310	96	138	42	82	39	86	303	126	92	62	48	196	6.4
30	1	7	10	9		1	1									1	1.5
1												1					15.0
1				1													1.9
25	1	5	8	10		1											1.5
1				1													2.0
2			1			1											2.0
17	2	3	4	2	2		1			3							2.1
2		1	1														1.1
1				1 2		,		7	,		20	2	2	1			1.7 6.3
71 1			2	1	2	6	2	7	6	8	30	3	2	'			1.9
81	1	5	7	20	12	9		12	3	2	10						2.9
2				2													1.9
6	1	1	1	1		1	1										1.8
1					1												2.3
1	1																.4
2				1	1												2.0
1				1													1.8
16			1	1		1				2	10		1				7.3
6		1	3	1	1												1.6
1						1											2.8
1			1														1.2
3						1		1			1						4.9

Page 4 of 10

	GRANI	TOTALS
		LATIONS
		TTEMPTS
0 " 1	•	
Compiled Law		. Penalty
750.145D2F	Computer/Internet - Plan Crime w/ Other, Max 15+ yrs	20 ATTEMPTS
750.157A	Compounding Offenses	5 ATTEMPTS
750.157B2	Homicide - Solicitation of Murder	LIFE ATTEMPTS
750.157N1	Financial Transaction Device -	4
7001107111	Steal/Retain w/o Consent	ATTEMPTS
750.157N2	Financial Transaction Device -	4
	Possess Fraudulent One	ATTEMPTS
750.157P	Financial Transaction Device -	4
	Possess w/ Intent to Use/Sell	ATTEMPTS
750.157Q	Financial Transaction Device -	4
	Illegal Sale/Use	ATTEMPTS
750.157V	Financial Transaction Device - False ID	4 ATTEMPTS
750.157W1C1	Financial Trans. Device - Fraud	5
700.107	Withdraw/Transfer, \$1K - <\$20K	ATTEMPTS
750.15911	Criminal Enterprise - Conduct	20 ATTEMPTS
750.15912	Criminal Enterprise - Acquire/	20 ATTEMPTS
750.15913	Maintain	
750.15913	Criminal Enterprise -	20 ATTEMPTS
750.159I4-A	Racketeering Proceeds Criminal Enterprise -	20
750.15914-A	Conspiracy	ATTEMPTS
750.165	Child Support - Fail to Pay	4 ATTEMPTS
750.1744A	Embezzle - Agent or Trustee,	5
750.1744A	\$1K - <\$20K	ATTEMPTS
750.1745A	Embezzle - Agent or Trustee,	10
	\$20K - <\$50K	ATTEMPTS
750.1746	Embezzle - \$50K - <\$100K	15 ATTEMPTS
750.1747	Embezzlement - \$100K or More	15
750.1747	ETHOCZZICITICITE - \$ 100K OF WOLG	ATTEMPTS
750.174A4A	Embezzlement - From Vulnerable	5
	Adult, \$1K - <\$20K	ATTEMPTS

2,059																		
2,008 28 129 231 310 96 138 42 82 39 86 303 126 92 62 48 196 6 1 <	TOTAL*	.5	1	1.5	2	2.5	3	3.5	4	4.5	5	10	15	20	25	>25	LIFE	AVG
30 1 7 10 9 1 1 1 9 1 1 9 1 1 9 1 1 9 1 1 9 1 1 1 9 1	2,059	29	136	241	319	96	139	43	82	39	86	303	126	92	62	48	197	6.3
1 0	2,008	28	129	231	310	96	138	42	82	39	86	303	126	92	62	48	196	6.4
1 1	30	1	7	10	9		1	1									1	1.5
1 1																		
6 1	1											1						9.5
1 1	1																1	
12 1 1 5 4 1	6				1							3		1		1		12.5
1 1																		1.0
2	12	1		5	4		1											1.5
5 1 1 3 1 1 1 1 1 1 2 2 1 1 1 1 1 1 1 2 2 1 1 1 3 1 1 1 3 3 1 1 1 3	1		1															1.0
2 2 1 1 1 2 1 1 1 1 2 2 1 1 1 3 1 1 1 1 3 5 1 5 5 1 5 5 1 3	2				1		1											2.2
1 1 1 3 1 1 1 3 5 1 5 1 1 1 1 3 5 1 5 3 1 1 1 1 1 10 10 2 1 1 1 1 1 1 2 2 2 1 1 1 3 3 5 2 1 1 1 1 1 3 3 5 2 1 1 1 1 1 3 3 4 1 1 1 1 1 3 3 3 4 3 2 4 2 2 3 3 3 4	5	1	1	3														1.0
16 1 3 1 1 3 5 1 5 1 1 1 3 1 1 3 3 3 1 1 1 1 1 10 10 2 1 1 1 1 1 1 2 2 2 1 1 3 3 5 2 1 1 1 1 3 3 13 2 4 2 2 3 4	2				2													1.8
1 1 1 3. 1 1 1 10. 2 1 1 1 1. 2 2 1 1 1 3. 4 1 1 1 1 3. 5 2 1 1 1 3. 5 2 1 1 1 2. 13 2 4 2 2 3 4.	1				1													2.0
1 1 1 1 10. 2 1 1 1 1 1. 2 2 1 1 1 3. 4 1 1 1 1 3. 5 2 1 1 1 2. 13 2 4 2 2 3 4.	16			1			3	1	1	1	3	5	1					5.2
1 1 1 1 10. 2 1 1 1 1 1. 2 2 1 1 1 3. 4 1 1 1 1 3. 5 2 1 1 1 2. 13 2 4 2 2 3 4.	1								1									3.8
1 1 1 10. 2 1 1 1 1. 2 2 1 1 1 3. 4 1 1 1 1 3. 5 2 1 1 1 2. 13 2 4 2 2 3 4.	· '								'									3.0
2 1 1 1 2 2 1 1 1 4 1 1 1 1 5 2 1 1 1 13 2 4 2 2 3	1							1										3.3
2 2 4 1 5 2 1 1 1 1 2 4 2 4 3 2 4 4 4 4 5 2 1 1 2 4 2 3 4 4	1											1						10.0
4 1 1 1 1 1 3. 5 2 1 1 1 2. 13 2 4 2 2 3 4.	2		1	1														1.2
5 2 1 1 1 2 2 3 4	2				2													1.8
13 2 4 2 2 3 4.	4				1		1		1			1						3.9
	5				2	1	1	1										2.4
2 2 1.	13				2	4	2				2	3						4.0
	2				2													1.9

Page 5 of 10

	GRAN	D TOTALS
	VIC	DLATIONS
	A	ATTEMPTS
Compiled Laws	o Offense Ma	x. Penalty
750.174A5A	Embezzlement - From Vulnerable	e 10
	Adult, \$20K or More	ATTEMPTS
750.186A	Escape - Juvenile Facility	4
		ATTEMPTS
750.1952	Escape - From Felony Jail	4
	Sentence	ATTEMPTS
750.1972	Escape - Awaiting Trial for	4 ATTEMPTS
750.197C-A	Felony Assault of Prison Employee	4
750.197C-A	Assault of Prison Employee	ATTEMPTS
750.199A	Bond - Abscond or Forfeit	4
		ATTEMPTS
750.213	Extortion	20 ATTEMPTS
750.2184A	False Pretenses - \$1K - <\$20K	5
		ATTEMPTS
750.2185A	False Pretenses - \$20K or More	10 ATTEMPTS
750.224F	Weapons - Firearms, Possession	5
	by Felon	ATTEMPTS
750.226	Weapons - Dangerous Weapon,	5 ATTEMPTS
750 007	Carry w/ Unlawful Intent	ATTEMPTS
750.227	Weapons - Carry Concealed	5 ATTEMPTS
750.227B-A	Weapons - Felony Firearm	2
		ATTEMPTS
750.248	Forgery	14 ATTEMPTS
750.248A	Financial Transaction Device -	4
	Utter & Publish	ATTEMPTS
750.249	Utter & Publish	14
750.050		ATTEMPTS
750.253	Utter & Publish - Counterfeit	5 ATTEMPTS
750.316	Bills/Notes Homicide	LIFE
750.510	HOHICIAE	ATTEMPTS
750.316-A	Homicide - Murder 1st Degree,	LIFE
	Premeditated	ATTEMPTS

TOTAL*	.5	1	1.5	2	2.5	3	3.5	4	4.5	5	10	15	20	25	>25	LIFE	AVG
2,059	29	136	241	319	96	139	43	82	39	86	303	126	92	62	48	197	6.3
2,008	28	129	231	310	96	138	42	82	39	86	303	126	92	62	48	196	6.4
30	1	7	10	9		1	1									1	1.5
2				1			1										2.7
1			1														1.2
1					1												2.3
1						1											3.0
10	1	3	1	4	1												1.4
3			2	1													1.5
1								1									3.8
2			1			1											2.1
3				1				1		1							3.6
4		1	1	2													1.5
1					1												2.4
4	1		2		1												1.4
28				27												1	2.0
10		1	3	3		1				1	1						2.8
1			1														1.5
52	1	11	15	15	1	3		1		1	4						2.1
2			2														1.5
1				1													2.0
42																42	
1																1	
53																53	

Page 6 of 10

	(GRAND	TOTALS
		VIOL	ATIONS
		AT	TEMPTS
Compiled Laws	offense Offense	Max.	Penalty
750.316-B	Homicide - Felony Murder		LIFE
730.310 B	Tiornicide Telony Marder		ATTEMPTS
750.316-C	Homicide - Open Murder,		LIFE
	Statutory Short Form		ATTEMPTS
750.317	Homicide - Murder 2nd Deg	gree	LIFE
			ATTEMPTS
750.317A	Deliver Controlled Substan	се	LIFE
	Cause Death		ATTEMPTS
750.321	Homicide - Manslaughter		15
			ATTEMPTS
750.321-A	Homicide - Manslaughter,		15
	Statutory Short Form		ATTEMPTS
750.321-C	Homicide - Manslaughter,		15
	Involuntary		ATTEMPTS
750.321-E	Homicide - Manslaughter w	//	15
	Motor Vehicle		ATTEMPTS
750.329	Homicide - Manslaughter, [15
	w/ Weapon, Aim w/o Malice	9	ATTEMPTS
750.349	Kidnapping		LIFE
			ATTEMPTS
750.349B	Unlawful Imprisonment		15
750.050			ATTEMPTS
750.350	Kidnapping - Child Enticem	ent	LIFE ATTEMPTS
750.3562A	Larceny - \$20K or More		10
750.3562A	Larceny - \$20k or More		ATTEMPTS
750.3563A	Larceny - \$1K - <\$20K		5
700.000071	Largery with tweeth		ATTEMPTS
750.356A1	Larceny - From Motor Vehic	cle	5
			ATTEMPTS
750.356C	Retail Fraud - 1st Degree		5
			ATTEMPTS
750.357	Larceny from Person		10
			ATTEMPTS
750.357B	Weapons - Firearms - Larce	eny	5
			ATTEMPTS
750.360	Larceny in Building		4
			ATTEMPTS

TOTAL*	.5	1	1.5	2	2.5	3	3.5	4	4.5	5	10	15	20	25	>25	LIFE	AVG
2,059	29	136	241	319	96	139	43	82	39	86	303	126	92	62	48	197	6.3
2,008	28	129	231	310	96	138	42	82	39	86	303	126	92	62	48	196	6.4
30	1	7	10	9		1	1									1	1.5
48																48	
18													1	1		16	21.2
261										2	24	57	66	48	38	26	20.1
201											24	37	00	40	30	20	20.1
5								1		1	2	1					8.1
10				2		1	1	2		1	3						5.3
18				1		5		1		2	8	1					5.9
22		1	2		1	1	1	2	1	4	9						5.0
			_							7	1						3.0
3											3						7.4
3										2	1						5.3
						- 1				- 1					- 1		117
8						1				1		2			1	3	14.7
3						2					1						4.3
2				1		_	1				·						2.6
1		1															.9
2				2													1.7
6	1		1	1	1	2											1.9
	'		'	'	'	2											1.7
2		1			1												1.7
139	4	27	31	42	9	13	3	9		1							1.8
1				1													1.7
18		2	4	5	3		1			2	1						2.4
3		2									1						4.0
3											'						4.0
34	2	5	12	9	2	3		1									1.6
1			1														1.3

Page 7 of 10

	GRAND	TOTALS
	VIOL	ATIONS
	AT	TEMPTS
Compiled Law		Penalty
· · · · · · · · · · · · · · · · · · ·		
750.3622A	Larceny by Conversion,	10 ATTEMPTS
750.3623A	\$20K or More Larceny by Conversion,	5
750.5025A	\$1K - <\$20K	ATTEMPTS
750.377B	Malicious Destruction Fire/	4
700.0772	Police Property	ATTEMPTS
750.3803A	Malicious Destruction of Bldg.,	5
	\$1K - <\$20K	ATTEMPTS
750.411A1B	False Report of Felony	4
		ATTEMPTS
750.4111	Stalking - Aggravated	5
		ATTEMPTS
750.413	Motor Vehicle - Unlawful Drive	5
	Away	ATTEMPTS
750.414	Motor Vehicle - Unlawful Use	2 ATTEMPTS
750.422-B	Perjury - Court Proceeding	15
750.422-B	reijury - Court Proceeding	ATTEMPTS
750.424-B	Perjury - Subornation, Court	15
	Proceeding	ATTEMPTS
750.4362A	Poisoning - Food/Drink/Medicine/	15
750 451 D	Water	ATTEMPTS
750.451-D	Prostitution - 3rd+ Offense	2 ATTEMPTS
750.4792	Public Officer - Assault/Obstruct	2
700.1772	Tablic Citicol Tissaalt/Obstract	ATTEMPTS
750.4792D2	Lying to Peace Officer -	4
	Violent Crime Investigation	ATTEMPTS
750.479A3	Police Officer - Flee (Penal Code)	5 ATTEMPTS
750.505-A	3rd Degree Obstruction of Justice	
750.505-A	Obstruction of Justice	5 ATTEMPTS
750.505-B	Accessory After the Fact to	5
	Felony	ATTEMPTS
750.520B	CSC - 1st Degree - Multiple	LIFE
	Variables	ATTEMPTS
750.520B1A	CSC - 1st Degree - Person	LIFE
	Under 13	ATTEMPTS

TOTAL*	.5	1	1.5	2	2.5	3	3.5	4	4.5	5	10	15	20	25	>25	LIFE	AVG
2,059	29	136	241	319	96	139	43	82	39	86	303	126	92	62	48	197	6.3
2,008	28	129	231	310	96	138	42	82	39	86	303	126	92	62	48		6.4
30	1	7	10	9		1	1									1	1.5
2								1		1							4.5
2		1		1													1.4
1			1														1.2
																	1.2
2		2															.8
3			2		1												1.7
7		2		3		1					1						2.4
'				٥		'					'						2.4
16		3	6	5	1			1									1.6
1		1															1.0
2		2															1.0
																	0.1
3				2							1						3.6
1										1							5.0
1											1						8.0
7	1	2	4														1.0
1					1												2.2
·					'												2.2
1				1													1.9
2					1	1											2.6
	1		2		1						1						2.3
5	1				1						1						∠.≾
1				1													1.9
10									1	1	1	1		2	1	3	16.0
																	45.
17										1	3	6	3	2	1	1	15.3

C2

2013 Prisoner Population by Minimum Term Distribution for Women - All Offenses

Page 8 of 10

		GRAND	TOTALS
		VIOL	ATIONS
		AT	TEMPTS
	Compiled Law	s Offense Max.	Penalty
	750.520B1B	CSC - 1st Degree - Relationship	LIFE
		3	ATTEMPTS
	750.520B1D	CSC - 1st Degree - Accomplices	LIFE
			ATTEMPTS
	750.520B2B	CSC - 1st Degree - Person <13,	LIFE
-		Defendant 17+ yrs.	ATTEMPTS
	750.520C	CSC - 2nd Degree - Multiple	15
-	750 500044	Variables	ATTEMPTS
	750.520C1A	CSC - 2nd Degree - Person	15 ATTEMPTS
	750.520C1B	Under 13 CSC - 2nd Degree - Relationship	15
	/50.520C1B	CSC - 2nd Degree - Relationship	ATTEMPTS
	750.520C2B	CSC - 2nd Degree - Person <13,	15
		Defendant 17+ yrs.	ATTEMPTS
	750.520D	CSC - 3rd Degree - Multiple	15
		Variables	ATTEMPTS
	750.520D1A	CSC - 3rd Degree - Person 13-15	15 ATTEMPTS
	750.520D1B	CSC - 3rd Degree - Force/	15
		Coercion	ATTEMPTS
	750.520D1C	CSC - 3rd Degree - Incapacitated	15
		Victim	ATTEMPTS
	750.520D1E	CSC - 3rd Degree - Student	15
			ATTEMPTS
	750.520E1A	CSC - 4th Degree - Force/	2
		Coercion	ATTEMPTS
	750.520G1	CSC - Assault w/ Intent to Commit	10
	750 500	Sexual Penetration	ATTEMPTS
	750.529	Robbery - Armed	LIFE ATTEMPTS
	750.529A	Carjacking	LIFE
			ATTEMPTS
	750.530	Robbery - Unarmed	15
			ATTEMPTS
	750.531-A	Bank Robbery	LIFE
			ATTEMPTS
	750.5352A	Stolen Prop Receive & Conceal,	10
		\$20K or More	ATTEMPTS

2,059	_																	
2,008 28 129 231 310 96 138 42 82 39 86 303 126 92 62 48 196 6. 9 1 1 1 1 1 1 1 1 10.5 3 1 1 1 1 1 1 1 1 10.5 3 1 1 2 1 1 1 1 1 1 1 10.5 3 1 1 2 1 1 1 1 1 1 1 1 1 1 1 10.5 3 1 1 2 1	TOTAL*	.5	1	1.5	2	2.5	3	3.5	4	4.5	5	10	15	20	25	>25	LIFE	AVG
30 1 7 10 9 1 1 1 1 10.5 2 1 1 1 1 1 1 10.5 3 2 1 1 1 1 1 1 10.5 4 1 2 1		29	136	241	319	96	139	43	82	39	86	303	126	92	62	48	197	6.3
9						96			82	39	86	303	126	92	62	48		6.4
2 1 1 1 1 1 10.5 3 1 1 1 1 1 3 25.0 1 1 1 1 1 1 1 3.3 6 1 2 1 1 1 1 1.7 4 1 1 1 2 4.4 8 1 1 2 1 1 2 3.5 15 1 1 1 1 2 4.7 2.0 2 1 1 1 2 4 1 4.7 2.0 2 1 1 1 1 1 4.3 4.4 4.4 4.4 4.4 4.4 4.4	30	1	7	10	9		1	1									1	1.5
2 1 1 1 1 1 10.5 3 1 1 1 1 1 3 25.0 1 1 1 1 1 1 1 3.3 6 1 2 1 1 1 1 1.7 4 1 1 1 2 4.4 8 1 1 2 1 1 2 3.5 15 1 1 1 1 2 4.7 2.0 2 1 1 1 2 4 1 4.7 2.0 2 1 1 1 1 1 4.3 4.4 4.4 4.4 4.4 4.4 4.4																		
3 1 1 1 3 25.0 1 1 1 1 1 3 25.0 6 1 2 1 4 4 4 4 4 4 4 4 4 4 4 4 7 2 2 2 3 3 3 3 5 5 9 2 2 2 3 <td< td=""><td>9</td><td></td><td></td><td></td><td>1</td><td></td><td></td><td></td><td></td><td></td><td></td><td>4</td><td>3</td><td>1</td><td></td><td></td><td></td><td>10.5</td></td<>	9				1							4	3	1				10.5
1 1 1 1 1 1 3.0 6 1 2 1 1 1 1 1.7 4 1 1 1 1 2 4.4 8 1 1 2 1 1 2 3.5 15 1 1 1 1 2 4 1 4.7 3 1 1 1 1 2 4 1 4.3 1 1 1 1 1 1 4.3 1 1 1 1 1 4.3 2 2 2 2 1 1 1 5.0 2 2 2 2 1 1 1 1 5.0 2 2 2 2 1 1 1 1 5.9 2 2 2 2 3 3 3 3 3 3 3 3 3 3 3 3 3 3 <t< td=""><td>2</td><td></td><td></td><td></td><td></td><td></td><td></td><td></td><td></td><td></td><td></td><td>1</td><td>1</td><td></td><td></td><td></td><td></td><td>10.5</td></t<>	2											1	1					10.5
6	3														3			25.0
1 1 1 1 1 1 1.7 4 1 1 1 1 2 4.4 8 1 1 2 1 1 2 4 1 4.7 3 1 1 1 1 2 4 1 4.7 2.0 2 1 1 1 1 1 4.3 4.3 1 1 1 1 1 4.3 4.3 1 1 1 1 1 5.0 2 2 2 2 1 1 1 5.0 2 2 2 3 1 1 1 1 5.0 2 2 2 2 3 1.3 3.3 <t< td=""><td>1</td><td></td><td></td><td></td><td></td><td></td><td>1</td><td></td><td></td><td></td><td></td><td></td><td></td><td></td><td></td><td></td><td></td><td>3.0</td></t<>	1						1											3.0
4 1 1 1 1 2 4.4 8 1 1 2 1 1 2 4 1 4.4 15 1 1 1 1 2 4 1 4.7 2.0 2 1 1 1 1 1 4.3 4.3 1 1 1 1 1 5.0 5.0 5.0 2 2 2 1 1 1 1 5.0 5.0 2 2 2 1 1 1 1 5.0 5.0 2 2 2 1 1 1 1 5.0 5.0 2 2 2 2 1 1 1 1 1 5.0 5.0 2 2 2 3 3 3 3 3 3 3 3 3 3 3 3 3 3 3 3 3 4 4 10 6 8 12 <td>6</td> <td></td> <td></td> <td>1</td> <td>2</td> <td>1</td> <td></td> <td></td> <td></td> <td></td> <td>1</td> <td>1</td> <td></td> <td></td> <td></td> <td></td> <td></td> <td>3.3</td>	6			1	2	1					1	1						3.3
8 1 1 2 1 1 1 2 3.5 15 1 1 1 1 2 4 1 4.7 3 1 1 1 2 4 1 4.3 2 1 1 1 1 5.0 2 2 2 1 1 1 5.9 2 2 2 3 1 1 1 3 3.3 130 2 5 4 4 10 6 8 12 48 19 6 2 2 2 7.8 18 3 1 2 7 2 1 1 1 10.5 56 2 7 8 3 11 5 6 2 5 6 1 3.8 1 1 1 1 1 1 1 1 1.2 3 1 1 1 1 1 1 1 1.2 <tr< td=""><td>1</td><td></td><td></td><td></td><td>1</td><td></td><td></td><td></td><td></td><td></td><td></td><td></td><td></td><td></td><td></td><td></td><td></td><td>1.7</td></tr<>	1				1													1.7
15 1 1 1 1 1 2 4 1 4.7 2.0 2 1 1 1 1 1 4.3 1 1 1 1 1 5.0 2 2 2 1 1 1 5.9 2 2 2 3 3 3 3.3 130 2 5 4 4 10 6 8 12 48 19 6 2 2 2 7.8 18 3 1 2 7 2 1 1 1 10.5 56 2 7 8 3 11 5 6 2 5 6 1 3.4 1 1 1 1 1 1 1 1 1 3.8	4			1		1						2						4.4
15 1 1 1 1 1 2 4 1 4.7 2.0 2 1 1 1 1 1 4.3 1 1 1 1 1 5.0 2 2 2 1 1 1 5.9 2 2 2 3 3 3 3.3 130 2 5 4 4 10 6 8 12 48 19 6 2 2 2 7.8 18 3 1 2 7 2 1 1 1 10.5 56 2 7 8 3 11 5 6 2 5 6 1 3.4 1 1 1 1 1 1 1 1 1 3.8			4						- 1									0.5
3 1 1 1 1 20 2 1 1 1 1 1 5.0 2 2 1 1 1 1 5.0 2 2 2 1 1 1 1 5.9 2 2 2 3 1 1 3 3.3 130 2 5 4 4 10 6 8 12 48 19 6 2 2 2 7.8 18 3 1 2 7 2 1 1 1 10.5 56 2 7 8 3 11 5 6 2 5 6 1 1.2 1 1 1 1.2 3.8 3 1 1 1 1 1 1 1 1 3.8 3.8 3.8 3.8 3.8 3.8 3.8 3.8 3.8 3.8 3.8 3.8 3.8 3.8 3.8 3.8 3.8 <t< td=""><td></td><td></td><td></td><td></td><td></td><td></td><td></td><td></td><td></td><td></td><td></td><td></td><td></td><td></td><td></td><td></td><td></td><td></td></t<>																		
2 1 1 1 4.3 1 1 1 5.0 2 2 1 1 1 5.9 2 2 2 3.3 1 1 1 3.3 130 2 5 4 4 10 6 8 12 48 19 6 2 2 2 7.8 18 3 1 2 7 2 1 1 1 10.5 56 2 7 8 3 11 5 6 2 5 6 1 3.4 1 1 1 1 1 1 3.8			1			3			1		2	4	1					
1 1 1 1 5.0 2 2 1 1 1 5.9 2 2 2 3 1 1 1 1 3.3 130 2 5 4 4 10 6 8 12 48 19 6 2 2 2 7.8 18 3 1 2 7 2 1 1 1 10.5 56 2 7 8 3 11 5 6 2 5 6 1 1.2 1 1 1.2 3 1 1 1 1 1 1 1 3.8	2			!	- '							1						
2 1 1 1 1 5.9 2 2 2 3 1 1 1 1 3.3 130 2 5 4 4 10 6 8 12 48 19 6 2 2 2 7.8 18 3 1 2 7 2 1 1 1 10.5 56 2 7 8 3 11 5 6 2 5 6 1 3.4 1 1 1 1 1 1 3.8																		1.0
2 2 1 1 1 1 1 3 3.3 130 2 5 4 4 10 6 8 12 48 19 6 2 2 2 7.8 18 3 1 2 7 2 1 1 1 10.5 56 2 7 8 3 11 5 6 2 5 6 1 1.2 3 1 1 1 1 1 1 3.8	1										1							5.0
3 1 1 1 1 1 1 3 3.3 130 2 5 4 4 10 6 8 12 48 19 6 2 2 2 7.8 18 3 1 2 7 2 1 1 1 10.5 56 2 7 8 3 11 5 6 2 5 6 1 3.4 1 1 1 1 1 1 3.8	2								1			1						5.9
130 2 5 4 4 10 6 8 12 48 19 6 2 2 2 7.8 18 3 1 2 7 2 1 1 1 10.5 56 2 7 8 3 11 5 6 2 5 6 1 3.4 1 1 1 1 1 1 3.8	2			2														1.3
18 3 1 2 7 2 1 1 1 10.5 56 2 7 8 3 11 5 6 2 5 6 1 3.4 1 1 1 1 1 1 3.8 3 1 1 1 1 3.8	3				1				1	1								3.3
56 2 7 8 3 11 5 6 2 5 6 1 3.4 1 1 1 1 1 1 3.8	130			2	5	4	4	10	6	8	12	48	19	6	2	2	2	7.8
1 1 3 1 1 1 3.8	18						3		1		2	7	2	1	1	1		10.5
3 1 1 1 3.8			2		8	3	11	5	6	2	5	6	1					3.4
				1	4							- 4						
1 1 1 1 1 1 1 1.5	3				I				ı									
	1			1														1.5

Page 9 of 10

	GRAND	TOTALS
		_ATIONS
		TEMPTS
Compiled Law		Penalty
· ·		
750.5353A	Stolen Prop Receive & Conceal, \$1K - <\$20K	5 ATTEMPTS
750.5357	Stolen Prop Receive & Conceal, Motor Vehicle	5 ATTEMPTS
750.72	Arson - Dwelling House/ Curtilage	20 ATTEMPTS
750.72-A	Arson - Dwelling House	20 ATTEMPTS
750.73	Arson - Real Property	10 ATTEMPTS
750.731	Arson - Second Degree	20 ATTEMPTS
750.75	Arson - Insured Property	10 ATTEMPTS
750.771D1	Arson - Preparation to Burn Property, \$20K or More	10 ATTEMPTS
750.814	Domestic Violence - 3rd Offense	2 ATTEMPTS
750.81A3	Domestic Violence, Aggravated - 2nd Offense	2 ATTEMPTS
750.81D1	Police Officer - Assault/Resist/ Obstruct	2 ATTEMPTS
750.81D2	Police Officer - Assault/Resist/ Obstruct, Causing Injury	4 ATTEMPTS
750.82	Felonious Assault	4 ATTEMPTS
750.83	Assault w/ Intent to Murder	LIFE ATTEMPTS
750.84	Assault w/ Intent to do Great Bodily Harm Less Than Murder	10 ATTEMPTS
750.85	Torture	LIFE ATTEMPTS
750.86	Assault w/ Intent to Maim	10 ATTEMPTS
750.88	Assault w/ Intent to Rob While Unarmed	15 ATTEMPTS
750.89	Assault w/ Intent to Rob While Armed	LIFE ATTEMPTS

TOTAL*	.5	1	1.5	2	2.5	3	3.5	4	4.5	5	10	15	20	25	>25	LIFE	AVG
2,059	29	136	241	319	96	139	43	82	39	86	303	126	92	62	48	197	6.3
2,008	28	129	231	310	96	138	42	82	39	86	303	126	92	62	48	196	6.4
30	1	7	10	9		1	1									1	1.5
4				2	1	1											2.3
5		2	1	2													1.3
1			1														1.5
17		1	1	1	3					2	9						5.2
1		1															1.0
4			3	1													1.5
1												1					15.0
1								1									4.0
2			1					1									2.4
2			2														1.4
1					1												2.5
8		1	6		1												1.3
2		1				1											2.0
27	2	3	9	7	3	3											1.7
36				1	1				1		16	8	4	2	3		12.7
47	1	3	1	8	5	7	3	4		7	7	1					3.5
8											1	5	2				14.4
1											1						6.0
5				2		1					1	1					5.5
19					2		1				10	6					8.9

C2

2013 Prisoner Population by Minimum Term Distribution for Women - All Offenses

Page 10 of 10

Compiled Lav		D TOTALS x. Penalty
750.91	Homicide - Attempted Murder	LIFE ATTEMPTS
752.7973D	Computers - Use to Commit Crime Max 4 yrs - <10 yrs	7 ATTEMPTS
801.2631	Jails - Furnish Contraband to Prisoner	5 ATTEMPTS
801.2632	Jails - Prisoner Possessing Contraband	5 ATTEMPTS

TOTAL*	.5	1	1.5	2	2.5	3	3.5	4	4.5	5	10	15	20	25	>25	LIFE	AVG
2,059	29	136	241	319	96	139	43	82	39	86	303	126	92	62	48	197	6.3
2,008	28	129	231	310	96	138	42	82	39	86	303	126	92	62	48	196	6.4
30	1	7	10	9		1	1									1	1.5
3											1	1	1				12.0
1				1													1.9
3			2	1													1.4
3		1	2														1.2

NOTES: Be sure to check for related offense codes when examining a particular type of crime. They may or may not be in sequential order or even on the same page.

Largest minimum term is reported for prisoners with multiple offenses.

When minimum terms exceed maximum penalties, that may be due to anomalies in criminal justice practices, habitualized offenses, database errors, etc.

Each minimum term category is rounded up from the preceding category (for example, the ten-year category includes all minimums longer than five years up to exactly ten years).

Minimum term averages are based on the raw data figures within the categories above (with life sentences excluded from the calculations).

^{*} Sentences with Insufficient Information = 21

2013 Age Breakdown of Prisoner Population by Location

Page 1 of 2

INSTITUTION	< 20	20-24	25-29	30-34	35-39	40-44	45-49	50-54	55-59	60-64	65-69	70-74	75-79	+08	MED AGE	AVG AGE	COUNT
Alger Corr. Fac. (LMF)	16	197	197	136	106	75		42	25	15	7	2	0	0	31	33	879
	1.8%	22.4%	22.4%	15.5%	12.1%	8.5%	6.9%	4.8%	2.8%	1.7%	.8%	.2%	0.0%	0.0%			
Baraga Max. Corr. Fac. (AMF)	6	152	195	145	118	92	64	53	26	16	8	1	0	0	33	35	876
Pollomy Crook Corr Foo (IDC)	.7% 61	17.4% 377	22.3% 342	16.6% 272	13.5% 215	10.5% 180	7.3% 173	6.1% 95	3.0% 79	1.8% 37	.9% 19	.1%	0.0%	0.0%	32	35	1,857
Bellamy Creek Corr. Fac. (IBC)	3.3%	20.3%	18.4%	14.6%		9.7%	9.3%	5.1%	4.3%	2.0%	1.0%	.3%	0.0%	.1%	32	35	1,857
Brooks, Earnest C. Corr. Fac. (LRF)	18	170	171	173	148	138	127	111	78	57	24	10	5	1	37	39	1,231
Brooks, Edinest C. Golf. Fdc. (ERT)	1.5%	13.8%	13.9%	14.1%		11.2%	l	9.0%	6.3%	4.6%	1.9%	.8%	.4%	.1%	0,		1,201
Carson City Corr. Fac. (DRF)	29	247	314	336	269	292	266	250	147	72	46	17	8	3	39	40	2,296
	1.3%	10.8%	13.7%	14.6%	11.7%	12.7%	11.6%	10.9%	6.4%	3.1%	2.0%	.7%	.3%	.1%			
Central Michigan Corr. Fac. (STF)	21	227	332	378	328	346	291	221	130	70	35	11	0	1	38	39	2,391
	.9%	9.5%	13.9%	15.8%	13.7%	14.5%	12.2%	9.2%	5.4%	2.9%	1.5%	.5%	0.0%	.0%			
Chippewa Corr. Fac. (URF)	25	267	337	319	286	227	230	154	114	64	22	11	3	0	36	38	2,059
	1.2%	13.0%	16.4%	15.5%		11.0%		7.5%	5.5%	3.1%	1.1%	.5%	.1%	0.0%			
Cooper Street Corr. Fac. (JCS)	38	217	274	274	218	219	188	153	93	41	20	6	4	2	36	38	1,747
Cotton, G. Robert Corr. Fac. (JCF)	2.2%	12.4% 301	15.7% 243	15.7% 247	12.5% 227	12.5% 226	10.8% 235	8.8% 164	5.3% 118	2.3%	1.1% 55	.3%	.2%	.1%	38	39	1.959
Cotton, G. Robert Con. Fac. (JCF)	2.0%	15.4%	12.4%	12.6%		11.5%		8.4%	6.0%	3.5%	2.8%	1.0%	.5%	.4%	38	39	1,959
Egeler, C.E. Reception & Guidance (RGC)	45	191	191	178	140	109	99	83	44	27	19	1.0%	.5%	.470	34	36	1,154
Egolor, C.E. Reception & Guidance (RGC)	3.9%	16.6%	16.6%	15.4%		9.4%	8.6%	7.2%	3.8%	2.3%	1.6%	1.5%	.6%	.3%] 54		1,154
Handlon, Richard A. Corr. Fac. (MTU)	37	164	161	168	141	158	145	124	82	42	23	14	4	0	38	39	1,263
,	2.9%	13.0%	12.7%	13.3%	11.2%	12.5%	l	9.8%	6.5%	3.3%	1.8%	1.1%	.3%	0.0%			
Harrison, Gus Corr. Fac. (ARF)	33	214	335	309	312	305	265	261	140	82	33	22	9	2	39	40	2,322
	1.4%	9.2%	14.4%	13.3%	13.4%	13.1%	11.4%	11.2%	6.0%	3.5%	1.4%	.9%	.4%	.1%			
Intensive Reentry Prog Female (IRF)	0	6	0	2	0	0	0	0	0	0	0	0	0	0	22.5	24	8
	0.0%	75.0%	0.0%	25.0%	0.0%	0.0%	0.0%	0.0%	0.0%	0.0%	0.0%	0.0%	0.0%	0.0%			
Intensive Reentry Prog Male (IRM)	10	118	59	20	8	1	2	0	0	0	0	0	0	0	24	25	218
	4.6%	54.1%	27.1%	9.2%	3.7%	.5%	.9%	0.0%	0.0%	0.0%	0.0%	0.0%	0.0%	0.0%	0.4	0,	(70
Ionia Max Corr. Fac. (ICF)	10	126	127	84	67	92	46	43	35	28	1 00/	4	100	0	34	36	670
Kinross Corr. Fac. (KCF)	1.5% 14	18.8% 145	19.0%	12.5% 245	10.0% 295	13.7% 285	6.9% 221	6.4%	5.2% 120	4.2% 80	1.0%	.6%	.1%	0.0%	40	41	1,861
KIIII OSS COIT. Fac. (NCF)	.8%	7.8%	10.9%	13.2%		15.3%	l	10.4%	6.4%	4.3%	2.6%	.4%	.3%	0.0%	40	41	1,601
Lakeland Corr. Fac. (LCF)	12	88	133	13.270	15.770	181	175	141	167	115	87	37	19	14	45	46	1,457
24.0.4.1.4.0.1 (2017)	.8%	6.0%	9.1%	9.4%	10.4%	12.4%	12.0%	9.7%	11.5%	7.9%	6.0%	2.5%	1.3%	1.0%			.,
Macomb Corr. Fac. (MRF)	24	183	172	207	175	224	158	112	69	38	18	6	3	0	37	38	1,389
	1.7%	13.2%	12.4%	14.9%	12.6%	16.1%	11.4%	8.1%	5.0%	2.7%	1.3%	.4%	.2%	0.0%			
Marquette Branch Prison (MBP)	13	159	181	160	135	138	114	91	51	25	10	4	3	0	35	37	1,084
	1.2%	14.7%	16.7%	14.8%	12.5%	12.7%		8.4%	4.7%	2.3%	.9%	.4%	.3%	0.0%			
Michigan Reformatory (RMI)	44	252	183	184	149	143	103	95	53	31	19	8	1	0	34	36	1,265
	3.5%	19.9%	14.5%	14.5%	11.8%	11.3%	8.1%	7.5%	4.2%	2.5%	1.5%	.6%	.1%	0.0%			
Muskegon Corr. Fac. (MCF)	6	84	119	189	176	181	175	142	113	66	33	15	3	1	42	42	1,303
Newherm Com For (NCF)	.5%	6.4%	9.1%	14.5%	13.5%	13.9%		10.9%	8.7%	5.1%	2.5%	1.2%	.2%	.1%	27.5	20	1 100
Newberry Corr. Fac. (NCF)	.8%	120 10.9%	158 14.3%	171	141 12.8%	158 14.3%	129	97	69	29	13	5	.3%	0.0%	37.5	39	1,102
Oaks Corr. Fac. (ECF)	.8%	211	211	15.5% 194	12.8%	14.3%	11.7% 90	8.8% 69	6.3%	2.6% 17	1.2%	.5%	.3%	0.0%	32	35	1,116
oaks con. rac. (Lot)	2.0%	18.9%	18.9%	17.4%		9.3%		6.2%	3.7%	1.5%	1.3%	.4%	0.0%	0.0%	۵۷		1,110
	2.070	10.770	10.770	17.470	12.570	7.570	0.170	0.270	3.170	1.570	1.570	. + /0	0.076	0.076			(

C3

2013 Age Breakdown of Prisoner Population by Location

Page 2 of 2

INSTITUTION	< 20	20-24	25-29	30-34	35-39	40-44	45-49	50-54	55-59	60-64	65-69	70-74	75-79	80+	MED AGE	AVG AGE	COUNT
Ojibway Corr. Fac. (OCF)	16	126	183	192	180	161	114	86	64	32	8	6	0	0	36	38	1,168
	1.4%	10.8%	15.7%	16.4%	15.4%	13.8%	9.8%	7.4%	5.5%	2.7%	.7%	.5%	0.0%	0.0%			
Parnall Corr. Fac. (SMT)	28	146	201	237	211	257	223	154	122	56	24	13	5	2	40	40	1,679
	1.7%	8.7%		14.1%		15.3%	13.3%	9.2%	7.3%	3.3%	1.4%	.8%	.3%	.1%			
Pugsley Corr. Fac. (MPF)	10	108	158	194	192	178	188	152	73	40	24	11	2	1	40	40	1,331
	.8%	8.1%	11.9%	14.6%	14.4%	13.4%	14.1%		5.5%	3.0%	1.8%	.8%	.2%	.1%			
Ryan Corr. Fac. (RRF)	0	0	3	1	6	7	12	20	8	11	6	3	1	1	52	52	79
	0.0%	0.0%		1.3%			15.2%		10.1%	13.9%		3.8%	1.3%	1.3%			
Saginaw Corr. Fac. (SRF)	40	264	225	233	201	145	121	114	69	42	12	11	2	0	34	36	1,479
	2.7%	17.8%		15.8%	13.6%	9.8%		7.7%	4.7%	2.8%	.8%	.7%	.1%	0.0%			
Special Alt. Incar. Fac Female (ZLW)	1	6	8	8	4	1	0	1	0	1	0	0	0	0	29.5	31	30
	3.3%	20.0%		26.7%	13.3%	3.3%	0.0%	3.3%	0.0%	3.3%	0.0%	0.0%	0.0%	0.0%			
Special Alt. Incar. Fac Male (ZLI)	18	63	27	16	7	10	7	4	0	0	0	0	0	0	24	27	152
	11.8%	41.4%		10.5%		6.6%		2.6%	0.0%	0.0%	0.0%	0.0%	0.0%	0.0%			
St. Louis Corr. Fac. (SLF)	55	367	242	132	96	90	63	46	35	15	8	3	1	0	27	31	1,153
	4.8%		21.0%	11.4%		7.8%		4.0%	3.0%	1.3%	.7%	.3%	.1%	0.0%			
Thumb Corr. Fac. (TCF)	111	64	43	83	99	89	84	74	69	56	31	14	2	1	40	40	820
	13.5%	7.8%		10.1%			10.2%	9.0%	8.4%	6.8%	3.8%	1.7%	.2%	.1%			
Virtual Prisons ¹	17	82	72	53	40	37	19	12	5	1	1	0	0	0	29	32	339
	5.0%		21.2%					3.5%	1.5%	.3%	.3%	0.0%	0.0%	0.0%			
West Shoreline Corr. Fac. (MTF)	15	110		190	166	192	161	111	79	46	27	10	5	0	39	40	1,277
	1.2%	8.6%		14.9%			12.6%	8.7%	6.2%	3.6%		.8%	.4%	0.0%			
Women's Huron Valley Corr. Fac. (WHV)	21	236	287	324	309	256	248	156	98	45	22	5	2	1	37	38	2,010
	1.0%	11.7%		16.1%			12.3%	7.8%	4.9%	2.2%		.2%	.1%	.0%			
Woodland Center Corr. Fac. (WCC)	4	25	41	51	51	37	36	26	27	15	9	4	1	1	39	41	328
	1.2%	7.6%		15.5%			11.0%	7.9%	8.2%	4.6%	2.7%	1.2%	.3%	.3%			
Total	868	5,813	, ,	6,242	5,506	5,334	· '	3,650	2,443	1,381	732	306	108	43	37	38	43,7042
	2.0%	13.4%	14.5%	14.4%	12.7%	12.3%	10.7%	8.4%	5.6%	3.2%	1.7%	.7%	.2%	.1%			

¹ Prisoners who are serving a bulk of their sentence in a county jail.

² 'Count' Total includes 352 cases with insufficient information to include in the counts and calculations above and to the left.

2013 Age Breakdown of White Prisoner Population by LocationPage 1 of 2

INSTITUTION	< 20	20-24	25-29	30-34	35-39	40-44	45-49	50-54	55-59	60-64	65-69	70-74	75-79	80+	MED AGE	AVG AGE	COUNT
Alger Corr. Fac. (LMF)	2	38	56	47	38	30	29	17	5	6	2	2	0	0	1 .	36	272
	.7%	14.0%		17.3%		11.0%		6.3%	1.8%	2.2%	.7%	.7%	0.0%	0.0%			
Baraga Max. Corr. Fac. (AMF)	2	27	55	44	35	32	16	18	10	6	4	1	0	0		36	250
Bellamy Creek Corr. Fac. (IBC)	.8% 18	10.8% 122	22.0% 151	17.6% 140	14.0% 94	12.8% 80	6.4%	7.2% 49	4.0%	2.4%	1.6%	.4%	0.0%	0.0%		36	816
Bellatify Creek Con. Fac. (IBC)	2.2%	15.0%		17.2%		9.8%		6.0%	4.4%	2.6%	1.6%	.2%	0.0%	0.0%		30	010
Brooks, Earnest C. Corr. Fac. (LRF)	2	57	65	86	70	61	54	54	36	33	19	5	4	0.070		41	546
	.4%	10.4%	11.9%	15.8%	12.8%	11.2%	9.9%	9.9%	6.6%	6.0%	3.5%	.9%	.7%	0.0%			
Carson City Corr. Fac. (DRF)	9	87	151	160	133	133	137	126	81	38	33	11	8	3	40	41	1,110
	.8%	7.8%		14.4%	12.0%	12.0%	12.3%	11.4%	7.3%	3.4%	3.0%	1.0%	.7%	.3%			
Central Michigan Corr. Fac. (STF)	5	75	143	185	134	167	140	103	74	35	24	8	0	1	40	40	1,094
Chippewa Corr. Fac. (URF)	.5%	6.9% 71	13.1% 111	16.9% 120	12.2% 81	15.3% 90	12.8% 71	9.4% 65	6.8%	3.2%	2.2%	.7%	0.0%	.1%		39	702
Chippewa Con. Fac. (ORF)	.7%	10.1%		17.1%		12.8%	10.1%	9.3%	5.6%	4.0%	1.7%	1.1%	.1%	0.0%	1	39	702
Cooper Street Corr. Fac. (JCS)	12	90	121	142	113	113	97	93	55	22	14	4	3	1	37	39	880
(,,,,	1.4%	10.2%	13.8%	16.1%	12.8%	12.8%	11.0%	10.6%	6.3%	2.5%	1.6%	.5%	.3%	.1%			
Cotton, G. Robert Corr. Fac. (JCF)	17	107	104	112	98	104	90	78	57	23	36	11	5	5	39	40	847
	2.0%	12.6%	12.3%	13.2%	11.6%	12.3%	10.6%	9.2%	6.7%	2.7%	4.3%	1.3%	.6%	.6%			
Egeler, C.E. Reception & Guidance (RGC)	11	68	100	108	64	64	53	44	23	12	10	12	5	3		38	577
	1.9%	11.8%		18.7%		11.1%	9.2%	7.6%	4.0%	2.1%	1.7%	2.1%	.9%	.5%			
Handlon, Richard A. Corr. Fac. (MTU)	13	66	69	77	49	63	79	73	43	18	14	9	3	0	1	41	576
Harrison, Gus Corr. Fac. (ARF)	2.3%	11.5% 102	12.0% 164	13.4% 148	8.5% 162	10.9% 172	13.7% 142	12.7% 142	7.5%	3.1%	2.4%	1.6%	.5%	0.0%		41	1,204
Harrison, Gus Com. Fac. (ART)	.8%	8.5%		12.3%	13.5%	14.3%	11.8%	11.8%	6.1%	3.6%	1.7%	1.4%	.5%	.2%	1	"	1,204
Intensive Reentry Prog Male (IRM)	1	37	16	6	4	0	0	0	0	0.070	0	0	0	0		25	64
, , ,	1.6%	57.8%	25.0%	9.4%	6.3%	0.0%	0.0%	0.0%	0.0%	0.0%	0.0%	0.0%	0.0%	0.0%			
Ionia Max Corr. Fac. (ICF)	2	32	46	31	28	37	18	20	20	8	3	2	0	0	36	38	247
	.8%	13.0%		12.6%	11.3%	15.0%	7.3%	8.1%	8.1%	3.2%	1.2%	.8%	0.0%	0.0%			
Kinross Corr. Fac. (KCF)	4	55	80	87	90	104	81	74	52	43	30	4	4	0		42	708
	.6%	7.8%		12.3%		14.7%	11.4%	10.5%	7.3%	6.1%	4.2%	.6%	.6%	0.0%			
Lakeland Corr. Fac. (LCF)	.5%	33 5.0%	58 8.9%	59 9.0%	68 10.4%	73 11.2%	71 10.9%	69 10.6%	71 10.9%	52 8.0%	44 6.7%	25 3.8%	16 2.4%	12 1.8%	1	47	654
Macomb Corr. Fac. (MRF)	.576	5.0 %	58	7.078	58	83	71	41	29	15	7	2.076	3	0		40	500
Wassing Sen. Fas. (With)	.8%	10.2%		15.6%		16.6%	14.2%	8.2%	5.8%	3.0%	1.4%	.4%	.6%	0.0%			
Marquette Branch Prison (MBP)	6	56	87	81	58	66	58	62	29	17	5	3	2	0		39	530
	1.1%	10.6%	16.4%	15.3%	10.9%	12.5%	10.9%	11.7%	5.5%	3.2%	.9%	.6%	.4%	0.0%			
Michigan Reformatory (RMI)	7	64	57	77	45	62	41	39	20	10	10	4	1	0	36	38	437
	1.6%	14.6%		17.6%		14.2%	9.4%	8.9%	4.6%	2.3%	2.3%	.9%	.2%	0.0%			
Muskegon Corr. Fac. (MCF)	2	32	40	70	60	52	63	45	37	24	15	9	1	1	42	42	451
Navykarny Cara Faa (NCF)	.4%	7.1%		15.5%	13.3%	11.5%	14.0%	10.0%	8.2%	5.3%	3.3%	2.0%	.2%	.2%		40	F20
Newberry Corr. Fac. (NCF)	.6%	51 9.5%	76 14.1%	76 14.1%	68 12.6%	80 14.9%	62 11.5%	46 8.6%	41 7.6%	18 3.3%	10 1.9%	.7%	.6%	0.0%		40	538
Oaks Corr. Fac. (ECF)	.0%	9.5%	14.1%	14.1%	12.6%	14.9%	38	37	7.6%	3.3%	1.9%	3	.6%	0.0%		37	468
Card Corr. Fac. (EOI)	1.1%	11.1%		21.6%	13.9%	7.9%	8.1%	7.9%	4.5%	1.9%	2.6%	.6%	0.0%	0.0%	1] 3,	700
Ojibway Corr. Fac. (OCF)	5	47	76	95	82	77	58	44	42	19	5	5	0	0		39	555
	.9%	8.5%	13.7%	17.1%	14.8%	13.9%	10.5%	7.9%	7.6%	3.4%	.9%	.9%	0.0%	0.0%			

2013 Age Breakdown of White Prisoner Population by LocationPage 2 of 2

INSTITUTION	< 20	20-24	25-29	30-34	35-39	40-44	45-49	50-54	55-59	60-64	65-69	70-74	75-79	+08	MED AGE	AVG AGE	COUNT
Parnall Corr. Fac. (SMT)	17	83	137	160	121	146	138	94	78	30	20	11	5	2	40	40	1,042
	1.6%	8.0%	13.1%	15.4%	11.6%	14.0%	13.2%	9.0%	7.5%	2.9%	1.9%	1.1%	.5%	.2%			
Pugsley Corr. Fac. (MPF)	5	41	81	114	84	97	99	94	39	24	15	11	2	1	41	41	707
	.7%	5.8%	11.5%	16.1%	11.9%	13.7%	14.0%	13.3%	5.5%	3.4%	2.1%	1.6%	.3%	.1%			
Ryan Corr. Fac. (RRF)	0	0	2	0	2	0	1	2	1	0	1	1	1	1	52	53	12
	0.0%	0.0%	16.7%	0.0%	16.7%	0.0%	8.3%	16.7%	8.3%	0.0%	8.3%	8.3%	8.3%	8.3%			
Saginaw Corr. Fac. (SRF)	10	79	90	115	88	64	52	59	35	23	7	8	2	0	36	38	632
	1.6%	12.5%	14.2%	18.2%	13.9%	10.1%	8.2%	9.3%	5.5%	3.6%	1.1%	1.3%	.3%	0.0%			
Special Alt. Incar. Fac Female (ZLW)	0	4	7	5	3	1	0	1	0	1	0	0	0	0	30	32	22
	0.0%		31.8%	22.7%	13.6%	4.5%	0.0%	4.5%	0.0%	4.5%	0.0%	0.0%	0.0%	0.0%			
Special Alt. Incar. Fac Male (ZLI)	9	40	23	13	7	8	4	3	0	0	0	0	0	0	26	28	107
	8.4%	37.4%	21.5%	12.1%	6.5%	7.5%	3.7%	2.8%	0.0%	0.0%	0.0%	0.0%	0.0%	0.0%			
St. Louis Corr. Fac. (SLF)	10	60	61	41	36	33	26	16	17	10	6	1	0	0	32	36	317
	3.2%	18.9%		12.9%		10.4%		5.0%	5.4%	3.2%	1.9%	.3%	0.0%	0.0%			
Thumb Corr. Fac. (TCF)	25	19	11	24	26	18	29	25	25	23	11	6	2	0	44	43	244
	10.2%	7.8%	4.5%	9.8%	10.7%	7.4%	11.9%	10.2%	10.2%	9.4%	4.5%	2.5%	.8%	0.0%			
Virtual Prisons ¹	4	12	14	12	8	9	5	5	2	1	0	0	0	0	31	34	72
	5.6%	16.7%	19.4%					6.9%	2.8%	1.4%		0.0%	0.0%	0.0%			
West Shoreline Corr. Fac. (MTF)	8	45	81	86	93	99	80	59	40	30	18	7	5	0	40	41	651
	1.2%	6.9%		13.2%			12.3%	9.1%		4.6%		1.1%	.8%	0.0%			
Women's Huron Valley Corr. Fac. (WHV)	9	112	181	221	165	156	130	81	52	26	13	3	2	1	36	38	1,152
	.8%	9.7%	15.7%	19.2%		13.5%	11.3%	7.0%	4.5%	2.3%	1.1%	.3%	.2%	.1%			
Woodland Center Corr. Fac. (WCC)	2	9	21	25	22	19	20	16	17	2	5	4	0	1	41	42	163
	1.2%	5.5%		15.3%			12.3%	9.8%		1.2%		2.5%	0.0%	.6%			
Total	247	1,924	2,681	2,946	2,352	2,430	,	1,794	1,201	670	438	203	84	34	38	37	19,147
	1.3%	10.0%	14.0%	15.4%	12.3%	12.7%	11.2%	9.4%	6.3%	3.5%	2.3%	1.1%	.4%	.2%			

¹ Prisoners who are serving a bulk of their sentence in a county jail.

C3b 2013 Age Breakdown of Non-White Prisoner Population by Location Page 1 of 2

Barraga Max. Carr. Fac. (MAF) 4 125 140 101 83 60 48 67 83% 4.1% 53.96 1.9% 8.9% 0.0% 0.0% 0.0% 0.0% 0.0% 0.0% 0.0% 0																		
Berrage Max. Cerr. Fac. (AMF) 4 1 45 21 40 10 18 8 60 48 8 51 61 61 61 40 0 0 0 0 32 34 66 62 68 68 68 68 68 68 68 68 68 68 68 68 68	INSTITUTION	< 20	20-24	25-29	30-34	35-39	40-44	45-49	50-54	55-59	60-64	65-69	70-74	75-79	80+	MED AGE	AVG AGE	COUNT
Barlaga Max. Corr. Fac. (AMF)	Alger Corr. Fac. (LMF)	1										_	ı ĭı	ΥĮ	-	29	32	607
Belliumy Creek Corr. Fac. (IBC)		2.3%										.8%						
Bellamy Creek Corr. Fac. (IRF)	Baraga Max. Corr. Fac. (AMF)	4	l .		-					l .		4	1 1	- 1		32	34	626
Marting Mart	Bollamy Crook Corr Eac (IBC)												0.0%	0.0%		21	24	1 0/1
Foreisks, Earnest C. Corr. Fac. (LRF)	Bellatily Greek Coll. Fac. (IBC)		l .							l .			4%	0.0%] 31	34	1,041
Carson City Corr. Fac. (DRF)	Brooks, Earnest C. Corr. Fac. (LRF)													1		36	37	685
Central Michigan Corr. Fac. (STF) 16 152 189 193 194 179 118 156 153 189 193 194 179 118 156 153 189 193 194 179 151 118 180	,		l .	15.5%	12.7%		11.2%	10.7%	8.3%	l .		.7%	.7%	.1%				
Central Michigan Corr. Fac. (STF) 16	Carson City Corr. Fac. (DRF)	20	160	163	176	136	159	129	124	66	34	13	6	0	0	37	38	1,186
Chippewa Corr. Fac. (URF) 20 14.6														0.0%				
Chippewa Corr. Fac. (URF)	Central Michigan Corr. Fac. (STF)	1											1 1	0		37	38	1,297
1.5% 1.4.9% 16.7% 14.7% 15.1% 10.1% 11.7% 6.6% 5.5% 2.7% 7.9% 2.9% 1.9% 0.0%	OLI CONTRACTOR (UDE)															0.5	0.7	4.057
Cooper Street Corr. Fac. (ICS)	Chippewa Corr. Fac. (URF)	1								1			1 1	-1	_	35	3/	1,357
Cotton, G. Robert Corr. Fac. (ICF) 22 194 139 135 129 122 145 86 61 46 19 8 8 4 2 37 38 1,112 Egeler, C.E. Reception & Guidance (RGC) 34 123 91 70 70 76 45 46 39 21 15 9 5 2 1 1 32 35 577 Egeler, C.E. Reception & Guidance (RGC) 34 123 91 70 70 76 45 86 39 21 15 9 5 2 1 1 32 32 35 577 Handlon, Richard A. Corr. Fac. (MTU) 24 98 92 91 92 95 66 51 33 92 4 9 5 1 1 0 0 36 38 687 Harrison, Gus Corr. Fac. (ARF) 23 112 171 161 150 150 133 123 119 66 39 13 5 3 3 0 0 38 39 1.118 Intensive Reentry Prog Female (IRF) 0 6 0 2 0 0 0 0 0 0 0 0 0 0 0 0 0 0 23 24 25 154 Intensive Reentry Prog Female (IRR) 9 81 43 14 4 4 1 1 2 0 0 0 0 0 0 0 0 0 0 0 0 0 0 0 0 0	Cooper Street Corr Fac (ICS)													. 1 /0		34	36	867
Cotton, G. Robert Corr. Fac. (JCF)	occper street corn. rue. (505)	1												.1%			00	007
Egeler, C.E. Reception & Guidance (RGC) 34 123 91 70 76 45 46 39 21 15 9 5 2 1 32 32 35 577 Handlon, Richard A. Corr. Fac. (MTU) 24 98 9 21 91 92 95 66 51 39 24 9 5 1 1 0 36 38 687 Harrison, Gus Corr. Fac. (ARF) 23 112 171 161 150 133 150 133 119 66 39 13 5 3 0 38 39 1.118 Larrison, Gus Corr. Fac. (ARF) 23 112 171 161 150 133 132 119 66 39 13 15 3 0 38 39 1.118 Larrison, Gus Corr. Fac. (ARF) 23 112 171 161 150 133 132 119 66 39 13 15 3 0 38 39 1.118 Larrison, Gus Corr. Fac. (ARF) 23 112 171 161 150 133 123 119 66 39 13 15 3 0 0 8 Larrison, Gus Corr. Fac. (ARF) 24 10 0 6 0 2 0 0 0 0 0 0 0 0 0 0 0 0 0 0 0	Cotton, G. Robert Corr. Fac. (JCF)															37	38	1,112
Handlon, Richard A. Corr. Fac. (MTU) 24 98 92 91 92 95 66 51 39 24 9 5 5 1 0 36 08 38 687 Harrison, Gus Corr. Fac. (ARF) 23 112 171 161 150 133 123 119 66 39 13 5 0 0 38 39 111 181 171 161 150 133 123 119 66 39 13 5 0 0 0 0 0 0 0 0 0 0 0 0 0 0 0 0 0 0		2.0%	17.4%	12.5%	12.1%	11.6%	11.0%	13.0%	7.7%	5.5%	4.1%	1.7%	.7%	.4%	.2%			
Handlon, Richard A. Corr. Fac. (MTU)	Egeler, C.E. Reception & Guidance (RGC)		123	91	70	76		46		21	15	9	1 - 1	2		32	35	577
Harrison, Gus Corr. Fac. (ARF) 23 112 171 161 150 133 123 119 66 39 13 5 3 0 38 39 1.118 2.1\text{**10.0\text{**}} 15.3\text{***14.4\text{**}} 13.4\text{****} 11.0\text{***} 15.0\text{***} 13.4\text{***} 11.0\text{***} 15.0\text{***} 13.4\text{***} 11.0\text{***} 15.0\text{***} 13.4\text{***} 11.0\text{***} 15.0\text{***} 12.0\text{***} 10.0\text{***} 15.3\text{***} 14.4\text{***} 13.4\text{***} 11.0\text{***} 15.0\text{***} 12.0\text{***} 10.0\text{***} 15.3\text{***} 14.4\text{***} 13.4\text{***} 11.0\text{***} 10.0\text{***} 65.0\text{***} 25.0\text{***} 0.0\text{***} 25.0\text{***} 0.0\text{***} 0.0\text{****} 0.0\text{****} 0.0\text{****} 0.0\text{****} 0.0\text{*****} 0.0\text{*****} 0.0\text{*****} 0.0\text{******} 0.0\text{*********} 0.0***********************************														.3%				
Harrison, Gus Corr. Fac. (ARF)	Handlon, Richard A. Corr. Fac. (MTU)									l .			l I	1		36	38	687
Company Comp	Herrison Cus Corr Foe (ADE)													.1%		20	20	1 110
Intensive Reentry Prog Female (IRF)	Harrison, Gus Con. Fac. (ARF)	1									1		~	20/	_	38	39	1,118
Intensive Reentry Prog Male (IRM)	Intensive Reentry Prog Female (IRF)	2.170	10.076		14.470	13.478	11.970									23	24	8
Intensive Reentry Prog Male (IRM)	mensive Reentry Freg. Termine (IRI)	0.0%	75.0%		25.0%	0.0%	0.0%		_	1	ı "I	_	1 - 1		-			Ĭ
Ionia Max Corr. Fac. (ICF)	Intensive Reentry Prog Male (IRM)	9		43		4	1	2	0	0	0	0	-	0	0	24	25	154
1.9% 22.2% 19.1% 12.5% 9.2% 13.0% 6.6% 5.4% 3.5% 4.7% .9% .5% .2% 0.0%		5.8%	52.6%	27.9%	9.1%	2.6%	.6%	1.3%	0.0%	0.0%	0.0%	0.0%	0.0%	0.0%	0.0%			
Kinross Corr. Fac. (KCF) 10 90 123 158 205 181 140 119 68 37 18 3 11 0 39 40 1,153 Lakeland Corr. Fac. (LCF) 9 55 75 78 83 108 104 72 96 63 43 12 3 2 44 44 803 1.1% 6.8% 9.3% 9.3% 9.7% 10.3% 13.4% 13.0% 9.0% 12.0% 7.8% 5.4% 1.5% 1.5% 1.5% 1.5% 1.5% 1.5% 1.5% 1.5	Ionia Max Corr. Fac. (ICF)	8				39							l I	1		32	35	423
1.6 1.7 1.8														.2%				
Lakeland Corr. Fac. (LCF) 9 55 75 78 83 108 104 72 96 63 43 12 3 2 44 44 803 1.1% 6.8% 9.3% 9.7% 10.3% 13.4% 13.0% 9.0% 12.0% 7.8% 5.4% 1.5% .4% .2% Macomb Corr. Fac. (MRF) 20 132 114 129 117 141 87 71 40 23 11 4 0 0 0 36 37 889 2.2% 14.8% 12.8% 14.5% 13.2% 15.9% 9.8% 8.0% 4.5% 2.6% 1.2% .4% 0.0% 0.0% Marquette Branch Prison (MBP) 7 103 94 79 77 72 56 29 22 8 5 1 1 0 0 34 36 554 1.3% 18.6% 17.0% 14.3% 13.9% 13.0% 10.1% 5.2% 4.0% 1.4% .9% .2% 0.0% Michigan Reformatory (RMI) 37 188 126 107 104 81 62 56 33 21 9 4 0 0 0 33 35 828 4.5% 22.7% 15.2% 12.9% 12.6% 9.8% 7.5% 6.8% 4.0% 2.5% 1.1% .5% 0.0% 0.0% Muskegon Corr. Fac. (MCF) 4 52 79 119 116 129 112 97 76 42 18 6 2 0 42 42 852 .5% 6.1% 9.3% 14.0% 13.6% 15.1% 13.1% 11.4% 8.9% 4.9% 2.1% .7% .2% 0.0% Newberry Corr. Fac. (NCF) 6 6 69 82 95 73 78 67 51 28 11 3 1 0 0 0 36 38 564 1.1% 12.2% 14.5% 16.8% 12.9% 13.8% 11.9% 9.0% 5.0% 2.0% .5% .2% 0.0% 0.0% Oaks Corr. Fac. (ECF) 17 159 123 93 74 67 52 32 20 8 2 1 0 0 0 31 33 648	Kinross Corr. Fac. (KCF)												1 - 1	1	_	39	40	1,153
1.1% 6.8% 9.3% 9.7% 10.3% 13.4% 13.0% 9.0% 12.0% 7.8% 5.4% 1.5% .4% .2% .2% .2% .2% 14.8% 12.8% 14.5% 13.2% 15.9% 9.8% 8.0% 4.5% 2.6% 1.2% .4% 0.0% 0.0% .2% .2% .4% .2% .4% .2% .4% .2% .4% .2% .2% .4% .2% .4% .2% .4% .2% .2% .4% .2% .4% .2% .2% .4% .2% .	Lakeland Carr Fac (LCF)	.9%														4.4	4.4	002
Macomb Corr. Fac. (MRF) 20 132 114 129 117 141 87 71 40 23 11 4 0 0 36 37 889 Marquette Branch Prison (MBP) 7 103 94 79 77 72 56 29 22 8 5 1 1 0 34 36 554 Michigan Reformatory (RMI) 37 188 126 107 104 81 62 56 33 21 9 4 0 0 33 35 828 Michigan Reformatory (RMI) 37 188 126 107 104 81 62 56 33 21 9 4 0 0 33 35 828 Muskegon Corr. Fac. (MCF) 4 52 79 119 116 129 112 97 76 42 18 6 2 0 42 42 852 Newberr	Lakeland Corr. Fac. (LCF)	1 10/		1										I		44	44	803
Marquette Branch Prison (MBP) 7 103 94 79 77 72 56 29 22 8 5 1 1 0 34 36 554	Macomb Corr Fac (MRF)															36	37	889
Marquette Branch Prison (MBP) 7 103 94 79 77 72 56 29 22 8 5 1 1 0 34 36 554 Michigan Reformatory (RMI) 37 188 126 107 104 81 62 56 33 21 9 4 0 0 33 35 828 Muskegon Corr. Fac. (MCF) 4 52 79 119 116 129 112 97 76 42 18 6 2 0 42 42 852 Newberry Corr. Fac. (NCF) 6 69 82 95 73 78 67 51 28 11 3 1 0 0 36 38 564 Oaks Corr. Fac. (ECF) 17 159 123 93 74 67 52 32 20 8 2 1 0 0 36 38 564	massing seminasi (imiti)	l .											'	- 1	-		0,	007
Michigan Reformatory (RMI) 37 188 126 107 104 81 62 56 33 21 9 4 0 0 33 35 828 Muskegon Corr. Fac. (MCF) 4 52 79 119 116 129 112 97 76 42 18 6 2 0 42 42 852 .5% 6.1% 9.3% 14.0% 13.6% 15.1% 13.1% 11.4% 8.9% 4.9% 2.1% .7% .2% 0.0% 0.0% Newberry Corr. Fac. (NCF) 6 69 82 95 73 78 67 51 28 11 3 1 0 0 36 38 564 Oaks Corr. Fac. (ECF) 17 159 123 93 74 67 52 32 20 8 2 1 0 0 31 33 648	Marquette Branch Prison (MBP)	7											-	1		34	36	554
Muskegon Corr. Fac. (MCF) 4 52 79 119 116 129 112 97 76 42 18 6 2 0 42 42 852 .5% 6.1% 9.3% 14.0% 13.6% 15.1% 13.1% 11.4% 8.9% 4.9% 2.1% .7% .2% 0.0% </td <td></td> <td>1.3%</td> <td>18.6%</td> <td>17.0%</td> <td>14.3%</td> <td>13.9%</td> <td>13.0%</td> <td>10.1%</td> <td>5.2%</td> <td>4.0%</td> <td>1.4%</td> <td>.9%</td> <td>.2%</td> <td>.2%</td> <td>0.0%</td> <td></td> <td></td> <td></td>		1.3%	18.6%	17.0%	14.3%	13.9%	13.0%	10.1%	5.2%	4.0%	1.4%	.9%	.2%	.2%	0.0%			
Muskegon Corr. Fac. (MCF) 4 52 79 119 116 129 112 97 76 42 18 6 2 0 42 42 852 .5% 6.1% 9.3% 14.0% 13.6% 15.1% 13.1% 11.4% 8.9% 4.9% 2.1% .7% .2% 0.0% 0.0% Newberry Corr. Fac. (NCF) 6 69 82 95 73 78 67 51 28 11 3 1 0 0 36 38 564 1.1% 12.2% 14.5% 16.8% 12.9% 13.8% 11.9% 9.0% 5.0% 2.0% .5% .2% 0.0% 0.0% Oaks Corr. Fac. (ECF) 17 159 123 93 74 67 52 32 20 8 2 1 0 0 31 33 648	Michigan Reformatory (RMI)	37	188	126	107	104	81	62	56	33	21	9	4	0	0	33	35	828
Newberry Corr. Fac. (NCF) 6.1% 9.3% 14.0% 13.6% 15.1% 13.1% 11.4% 8.9% 4.9% 2.1% .7% .2% 0.0% Newberry Corr. Fac. (NCF) 6 69 82 95 73 78 67 51 28 11 3 1 0 0 36 38 564 1.1% 12.2% 14.5% 16.8% 12.9% 13.8% 11.9% 9.0% 5.0% 2.0% .5% .2% 0.0%		4.5%																
Newberry Corr. Fac. (NCF) 6 69 82 95 73 78 67 51 28 11 3 1 0 0 36 38 564 1.1% 12.2% 14.5% 16.8% 12.9% 13.8% 11.9% 9.0% 5.0% 2.0% .5% .2% 0.0% 0.0% Oaks Corr. Fac. (ECF) 17 159 123 93 74 67 52 32 20 8 2 1 0 0 31 33 648	Muskegon Corr. Fac. (MCF)	4								1			1 1			42	42	852
1.1% 12.2% 14.5% 16.8% 12.9% 13.8% 11.9% 9.0% 5.0% 2.0% .5% .2% 0.0% 0.0% Oaks Corr. Fac. (ECF) 17 159 123 93 74 67 52 32 20 8 2 1 0 0 31 33 648	Nowherm Core Fee (NCE)	.5%														2/	20	F/ 4
Oaks Corr. Fac. (ECF) 17 159 123 93 74 67 52 32 20 8 2 1 0 0 31 33 648	Newberry Corr. Fac. (NCF)	1 10/					_	_						- 1		36		564
	Oaks Corr. Fac. (ECF)															31	33	648
	22.13 00.11 (201)		1										l I	- 1		"		

2013 Age Breakdown of Non-White Prisoner Population by Location Page 2 of 2

INSTITUTION	< 20	20-24	25-29	30-34	35-39	40-44	45-49	50-54	55-59	60-64	65-69	70-74	75-79	80+	MED AGE	AVG AGE	COUNT
Ojibway Corr. Fac. (OCF)	11	79	107	97	98	84	56	42	22	13	3	1	0	0	35	36	613
	1.8%	12.9%		15.8%			9.1%	6.9%		2.1%		.2%	0.0%	0.0%			
Parnall Corr. Fac. (SMT)	11	63	64	77	90	111	85	60	44	26	4	2	0	0		40	637
	1.7%	9.9%		12.1%			13.3%	9.4%	6.9%	4.1%		.3%	0.0%	0.0%			
Pugsley Corr. Fac. (MPF)	5	67	77	80	108	81	89	58	34	16	9	0	0	0	J ,	39	624
	.8%	10.7%		12.8%	17.3%	13.0%	14.3%	9.3%	5.4%	2.6%		0.0%	0.0%	0.0%			
Ryan Corr. Fac. (RRF)	0	0		1	4	7	11	18	7	11	5	2	0	0		52	67
	0.0%	0.0%		1.5%				26.9%			7.5%	3.0%	0.0%	0.0%			
Saginaw Corr. Fac. (SRF)	30	185	135	118	113	81	69	55	34	19	5	3	0	0		35	847
	3.5%	21.8%	15.9%	13.9%	13.3%	9.6%		6.5%	4.0%	2.2%	 	.4%	0.0%	0.0%			
Special Alt. Incar. Fac Female (ZLW)	1	2	1	3	1	0	0	0	0	0	0	0	0	0		28	8
	12.5%	25.0%		37.5%	12.5%	0.0%		0.0%	0.0%	0.0%	0.0%	0.0%	0.0%	0.0%			
Special Alt. Incar. Fac Male (ZLI)	9	23	4	3	0	2	3	1	0	0	0	0	0	0		25	45
	20.0%	51.1%		6.7%		4.4%		2.2%		0.0%		0.0%	0.0%	0.0%			
St. Louis Corr. Fac. (SLF)	45	307	181	91	60	57	37	30	18	5	_	2	1	0		30	836
	5.4%		21.7%	10.9%		6.8%		3.6%		.6%		.2%	.1%	0.0%			
Thumb Corr. Fac. (TCF)	86	45		59	73	71	55	49	44	33		8	0	1	J ,	39	576
	14.9%	7.8%		10.2%		12.3%		8.5%	7.6%	5.7%	3.5%	1.4%	0.0%	.2%			
Virtual Prisons ¹	13	70	"	41	32	28	14	7	3	0	1	0	0	0		31	267
	4.9%	26.2%		15.4%				2.6%	1.1%	0.0%		0.0%	0.0%	0.0%			
West Shoreline Corr. Fac. (MTF)	7	65	84	104	73	93	81	52	39	16	9	3	0	0	38	39	626
	1.1%	10.4%	13.4%	16.6%			12.9%	8.3%	6.2%	2.6%	1.4%	.5%	0.0%	0.0%			
Women's Huron Valley Corr. Fac. (WHV)	12	124	106	103	144	100	118	75	46	19	9	2	0	0	37	38	858
	1.4%	14.5%	12.4%	12.0%	16.8%	11.7%	13.8%	8.7%	5.4%	2.2%	1.0%	.2%	0.0%	0.0%			
Woodland Center Corr. Fac. (WCC)	2	16		26	29	18	16	10	10	13	4	0	1	0		40	165
	1.2%	9.7%		15.8%		10.9%		6.1%	6.1%	7.9%	2.4%	0.0%	.6%	0.0%			
Total	621	3,889	3,612	3,296	3,154	2,904	2,490	1,856	1,242	711	294	103	24	9	35	37	24,205
	2.6%	16.1%	14.9%	13.6%	13.0%	12.0%	10.3%	7.7%	5.1%	2.9%	1.2%	.4%	.1%	.0%			

¹ Prisoners who are serving a bulk of their sentence in a county jail.



2013 Prisoner Movement Summary: Institutions Only

INTAKE	
New Court Commitment	5,135
Probation Violator (Technical or New Sentence)	2,708
Parole Violator New Sentence	1,387
Escaper New Sentence	0
TOTAL	9,230
EXITS	
Movement to Parole	10,540
Release to Court on Writ	2,499
Return to Parole Status After Temporary Prison Return	133
Discharge from Sentence	898
Temporarily Housed at a County Jail	2
Death	126
Release to Mental Health Hospital or Criminal Justice Agency	0
Escape	1
TOTAL	14,199
RETURNS	
Return from Court without Additional Sentence Imposed	1,310
Technical Parole Violator Return	2,029
Return from Court with Additional Sentence Imposed	1,016
Return from County Jail	1
Temporary Prison Return While on Parole Status	715
Return from Mental Health Hospital or Criminal Justice Agency	2
Return from Escape of MDOC Custody	6
TOTAL	5,079
2013 Institution Population Change	+ 110

NOTES: Includes institution and SAI-Prison movements.

Only movements affecting the total population count are shown (e.g., excludes movements between institutions and temperature may emphasize to (from beautitals)

tions and temporary movements to/from hospitals).

C5 Prisoner Escapes from Secure DOC Custody Calendar Years 2006 - 2013

Prisoner escapes from secure DOC custody include any and all escapes from:

- MDOC institutions.
- MDOC custody (i.e., while under MDOC control, such as while in transit or hospitalized).
- Special Alternative Incarceration (prisoners only).

Prisoner Escapes from Secure DOC Custody

Calendar Years 2006 - 2013

Location	2006	2007	2008	2009	2010	2011	2012	2013
CFA	4	4	2	2	0	0	1	1
SAI - Prison	1	0	0	0	0	0	0	0
TOTALS	5	4	2	2	0	0	1	1

NOTE: Felony probation and parole absconds from SAI Probation and Residential Reentry supervision are now excluded from this table, and data for prior years has been adjusted in this table, in this report.

Parole Board



This section summarizes 2013 data on offender movement to parole, and Parole Board activity and decisions. It also examines the parole outcomes of offenders who paroled in 1998-2010.

Table-Chart D shows the total number of prisoner movements to parole each year from 1999 through 2013.

Table D1 compares 2013 Parole Board activity and decisions to that of the previous twenty years. **Table D1a** provides more detail regarding the 2013 activity of the Parole Board.

Table D3 in this report was the product of work to re-engineer the tracking of offender outcomes following parole. The new effort began with tracking outcomes for a standardized two years (shorter only in the event of return to prison as a failure). This has since been extended to a standardized follow-up period of three years to meet legislative reporting requirements — thus eliminating the D2 Table. The table shows outcomes for several annual parole release cohorts to enable comparisons over time.

Table D3 represents a change from what was reported on this subject in annual MDOC Statistical Reports prior to 2005; so further explanation is warranted. The genesis of Prisoner Reentry – discussed in Section G – required a re-engineering of the old parole outcomes analysis methodology. The past table format was based on very old computer programming that tracked outcomes only until the parole terms expired. So, there were no controls on time at risk of failure in the tables because parole terms ranged from as short as a couple of months for parole-to-max cases to as long as four years for paroled lifers, while the most common parole terms are 18 to 24 months. Outcomes subsequent to the expiration of the parole terms were not reflected in the data.

The old production analysis that was generated by the data system for parole outcomes also provided only statewide results and could not be analyzed in greater depth than was present in the report tables. As Prisoner Reentry began to be planned and implemented, it quickly became apparent that a more robust method of outcome tracking would be needed. A bridge to the past would also be needed to enable new annual parole cohorts to be compared to older release years using a consistent methodology.

Calendar year 1998 was established as the baseline parole release year of the analysis for comparison with the outcomes of future annual parole cohorts. Calendar 1998 was selected as the baseline year because it was the most recent year that would provide a full four years of potential follow-up for an entire cohort year before the follow-up periods would reach into calendar year 2003 when the Prisoner Reentry initiative began.

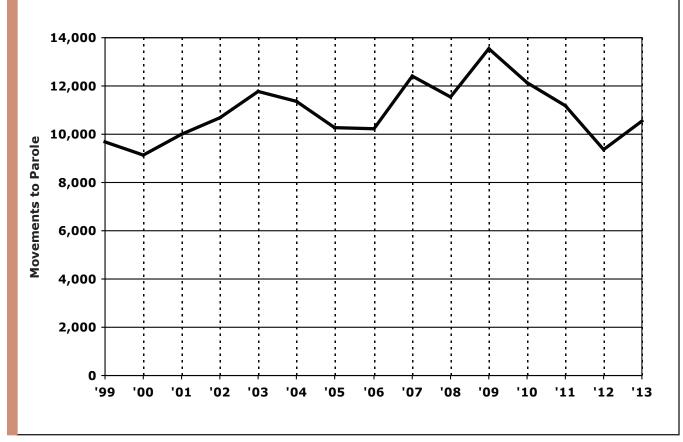
As can be seen from the **D3 Table**, the current primary definition of failure continues to be return to prison as either a parole violator technical return or with a new sentence (although the latter can now occur after the parole term expired).

Table D3 also shows offenders who were on parole absconder status at the end of the follow-up period. While on absconder status, parolees are obviously not succeeding at that point; but it is also important to note that they are not automatically headed back to prison. The determining factor in the disposition of a parole absconder is an assessment of offender risk. When risk is determined to be low (such as when an absconder is still employed and generally following parole rules, but failed to report), then the parole agent may continue to work with the case and impose local sanctions, possibly increase supervision of the case, and engage the community in service delivery designed to intervene in the behavior that led to the abscond and enable the absconder to become a successful parolee.

Annual Movements to Parole

Calendar Years 1999 - 2013

Year	Movement to Parole	Numerical Change	Percent Change
1999	9,682	(824)	(7.8)
2000	9,133	(549)	(5.7)
2001	10,001	868	9.5
2002	10,697	696	7.0
2003	11,752	1,055	9.9
2004	11,344	(408)	(3.5)
2005	10,284	(1,060)	(9.3)
2006	10,240	(44)	(0.4)
2007	12,429	2,189	21.4
2008	11,556	(873)	(7.0)
2009	13,541	1,985	17.2
2010	12,139	(1,402)	(10.4)
2011	11,162	(977)	(8.0)
2012	9,361	(1,801)	(16.1)
2013	10,540	1,179	12.6



Parole Board Activity
Calendar Years 1993 - 2013

Year	Interviews	Paroles Without Interview	Total Paroles Ordered	Parole Denials	Parole Violation Continuances	Actual Movement to Parole
1993	9,974	2,133	11,177	6,486	1,908	9,881
1994	10,884	1,879	9,795	7,262	1,952	8,370
1995	13,119	1,988	9,678	7,923	2,050	9,078
1996	15,288	2,235	10,306	7,480	2,228	9,465
1997	14,011	2,554	9,751	7,898	2,480	8,758
1998	13,814	2,837	10,366	9,845	2,675	10,506
1999	13,665	2,578	10,775	10,151	3,173	9,682
2000	19,445	2,116	10,479	11,664	2,942	9,133
2001	19,958	2,428	10,874	11,936	2,807	10,001
2002	21,106	1,766	11,736	12,533	2,921	10,697
2003	22,280	1,539	12,902	11,892	1,436	11,752
2004	22,131	1,412	12,391	11,669	1,891	11,344
2005	21,038	1,180	12,104	10,023	1,864	10,284
2006	22,784	858	11,807	10,983	1,913	10,240
2007	24,896	941	12,930	11,690	1,444	12,429
2008	22,244	596	13,373	9,645	1,155	11,556
2009	26,514	571	16,695	10,044	1,224	13,541
2010	22,064	455	12,178	9,620	1,425	12,139
2011	16,541	468	11,265	5,907	1,434	11,162
2012	16,016	484	10,299	5,545	1,413	9,361
2013	15,850	367	10,835	5,188	1,301	10,540

Source: Corrections Management Information System (CMIS)

D1a 2013 Parole Board Actions

Total Actions - 26,024

	l
Code/Title	Number
PAROLES AND REINSTATEMENTS	
60 Reinstatement on Parole	219
61 Regular Parole	5,540
62 Parole in Custody	354
64 Special Parole	19
67 Reparoled on Same Term	486
68 Contract Special Parole	0
69 SAI Parole*	620
70 Prisoner Reentry	3,230
76 Paroled Without Interview	367
Total	10,835
SERVICE CONTINUED	
19 Technical Violation Sustained	1,301
20 Further Demonstration	8
29 Risk to Community	5,180
Total	6,489

Code/Title	Number
DISPOSITION DEFERRED	
42 Current Psychiatric Report	3,523
46 Further Discussion	205
47 Mentally Ill Offender Reentry Plan	742
48 Satisfactory Placement	257
Total	4,727
LIFERS AND LONG INDETERMINATE	
92 Lifer Law Interview	265
93 Murder First Interview	586
97 Foster-Bey Class Action Lawsuit	0
Total	851
OTHER ACTION	
18 Board Referred to List	493
30 Contract Terminated	0
35 Board Denied Special	5
38 Rescinded Parole	1,826
39 Suspended Parole	703
41 Insufficient Information	0
52 Complete Program	0
81 Spec. Consideration Interview	95
Total	3,122

Source: Corrections Management Information System (CMIS)

^{*}SAI paroles are not subject to Parole Board review.

Three-Year Follow-Up Outcomes of Offenders Who Paroled in 1998 to 2010 by Year Flat Three-Year Follow-Up Regardless of Parole Status

			SUCCESS	5			FAILURE			BY PERCENT TO TOTAL					
YEAR	TOTAL CASES ¹	Total	Still on Parole ²	Dis- charged ³	Total	Absconds ⁴	Technical Violators ⁵	New Sentence	Return To Prison ⁷	Total Success	Total Failure	Absonds	Technical Violators	New Sentence	Return To Prison
1998	10,055	5,017	352	4,665	5,038	438	2,983	1,617	4,600	49.9	50.1	4.4	29.7	16.1	45.7
1999	9,276	4,737	330	4,407	4,539	370	2,795	1,374	4,169	51.1	48.9	4.0	30.1	14.8	44.9
2000	8,709	4,534	426	4,108	4,175	387	2,362	1,426	3,788	52.1	47.9	4.4	27.1	16.4	43.5
2001	9,591	4,958	482	4,476	4,633	618	2,356	1,659	4,015	51.7	48.3	6.4	24.6	17.3	41.9
2002	10,254	5,300	589	4,711	4,954	926	2,159	1,869	4,028	51.7	48.3	9.0	21.1	18.2	39.3
2003	11,207	5,787	630	5,157	5,420	1,035	2,290	2,095	4,385	51.6	48.4	9.2	20.4	18.7	39.1
2004	10,818	5,471	705	4,766	5,347	936	2,262	2,149	4,411	50.6	49.4	8.7	20.9	19.9	40.8
2005	9,801	5,460	1,414	4,046	4,341	357	1,918	2,066	3,984	55.7	44.3	3.6	19.6	21.1	40.6
2006	9,694	5,846	1,672	4,174	3,848	310	1,476	2,062	3,538	60.3	39.7	3.2	15.2	21.3	36.5
2007	11,805	7,548	1,536	6,012	4,257	335	1,601	2,321	3,922	63.9	36.1	2.8	13.6	19.7	33.2
2008	11,044	7,314	1,051	6,263	3,730	248	1,507	1,975	3,482	66.2	33.8	2.2	13.6	17.9	31.5
2009	12,829	8,694	942	7,752	4,135	211	1,919	2,005	3,924	67.8	32.2	1.6	15.0	15.6	30.6
2010	11,552	8,042	804	7,238	3,510	164	1,788	1,558	3,346	69.6	30.4	1.4	15.5	13.5	29.0

¹Follow-up includes three years from parole for prisoners paroled to Michigan counties.

²Still on Parole status after three years from parole; either parole term given is longer than three years or parole term extended.

³Discharged are cases not Still on Parole; they include death.

⁴On Abscond status after three years from parole.

⁵If a prisoner returned as a Technical Violator but also received a New Sentence within three years of parole without reparoling, the case is counted only in the New Sentence column.

⁶Includes all new sentence commitments to prison within three years of release including cases discharged from parole.

Return to Prison only includes cases that were returned on upheld Technical Violations or for a New Sentence within three years of release.

Probation and Parole Supervision



This section contains data and information regarding the supervision programs for probationers and parolees within the Department's Field Operations Administration (FOA).

FOA is responsible for the supervision of all adult felons on probation and parole. Selected parolees and probationers are also supervised on electronic monitoring.

In addition, FOA is responsible for administration and operation of the Department's residential Reentry programs located in Lake and Wayne Counties. These programs assist parolees with housing, employment, substance abuse treatment, and other adjustment problems. These programs are now included under the umbrella of Prisoner Reentry, a collaborative effort between the Michigan Department of Corrections and the departments of Community Health, Labor and Economic Growth, Human Services, and numerous community partners.

Field operations are administered through Regional and Area offices (see the map on page E-2). The Metropolitan Region covers Wayne, Oakland, Macomb, and Washtenaw counties; and the Outstate Region covers the rest of the lower peninsula and all of the upper peninsula.

Table E1 shows the number of parolees returned to prison for technical violations and new sentences, broken down by gender and year. This table also shows the number of parole revocation hearings held each year.

Chart E2a presents a breakdown of Field Operations *personnel* by type of offender supervised and by employee job classification. **Chart E2b** displays a breakdown of Field Operations *funds* by type of offender supervised.

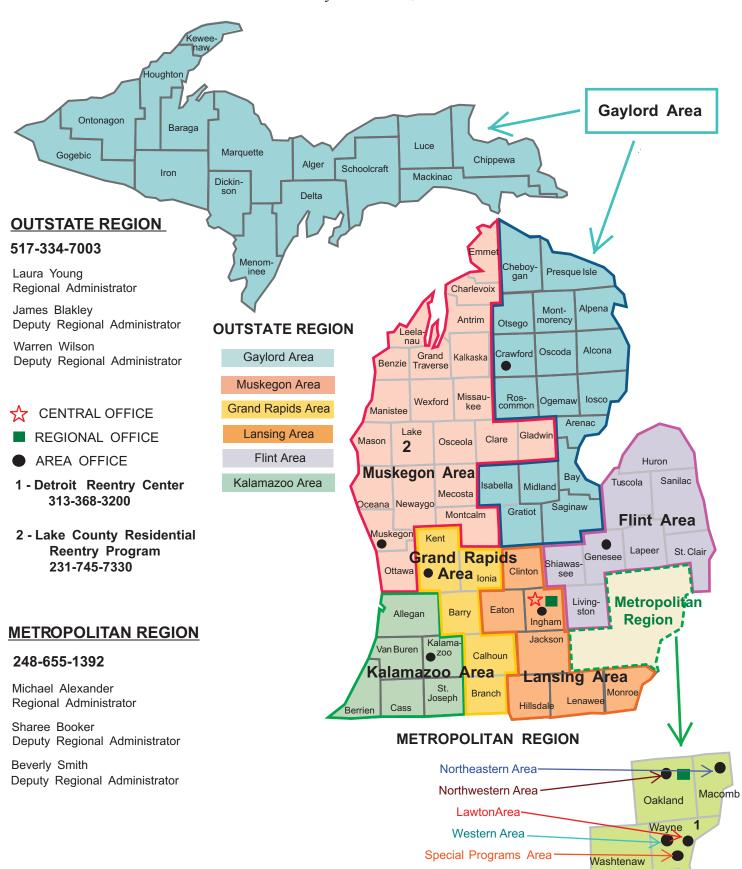
Chart E3a shows the distribution of investigations conducted, by type, and **Chart E3b** shows a breakdown of the average number of offenders supervised, by type.

Chart E4 displays the number of pre-sentence investigations conducted each year for the last ten years.

Chart E5 shows the average number of parolees, and **Chart E6** the average number of probationers under supervision for the last ten years.

Michigan Department of Corrections Field Operations Administration Regions and Areas

As of December 31, 2013



E1 Violations of Parole Supervision 2004 - 2013

TECHNICAL VIOLATOR RETURNS (Includes Returns from Out-of-State)

NEW SENTENCE RETURNS

PAROLE REVOCATION HEARINGS

Total

650

869

1,283

1,159

1,013

1,891

1,952

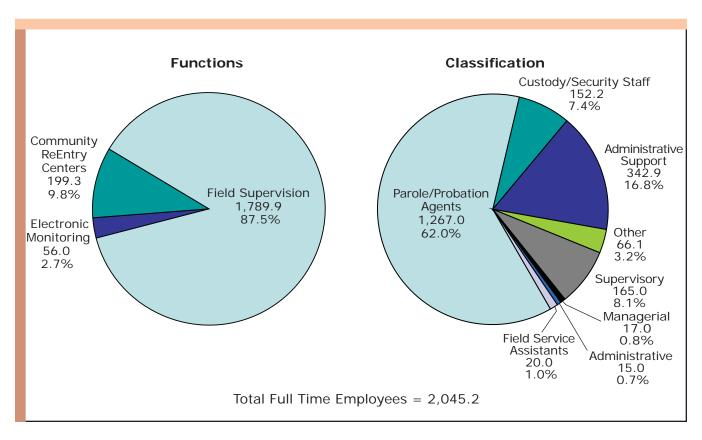
1,881

1,240

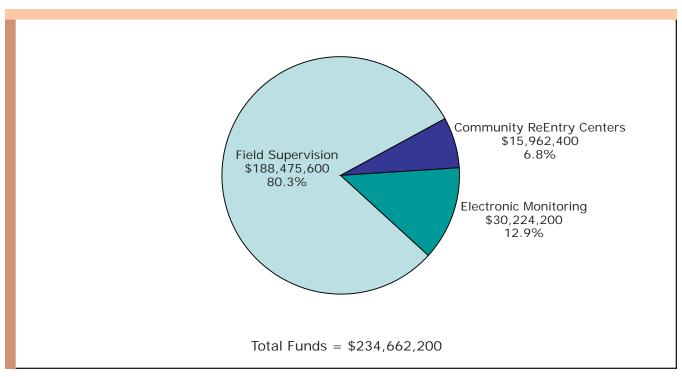
1,383

							1	
Year	Male	Female	Total	Year	Male	Female	Total	Year
2004	2,763	250	3,013	2004	1,717	85	1,802	2004
2005	2,712	148	2,860	2005	1,779	97	1,876	2005
2006	2,983	189	3,172	2006	1,910	109	2,019	2006
	2,700	,	57172		.,,,,,	.07	27017	
2007	1,971	124	2,095	2007	1,888	105	1,993	2007
2008	1,808	77	1,885	2008	1,941	88	2,029	2008
2009	2,057	80	2,137	2009	1,873	95	1,968	2009
2010	2,312	79	2,391	2010	1,703	90	1,793	2010
2011	1,825	70	1,895	2011	1,470	53	1,523	2011
2012	2,578	116	2,694	2012	1,345	61	1,406	2012
2013	1,914	115	2,029	2013	1,335	52	1,387	2013

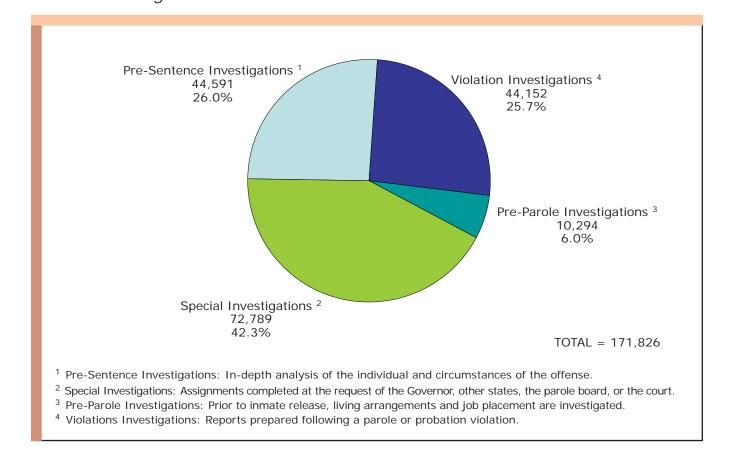
E2a FY 2013 Field Operations Personnel Distributions



E2b FY 2013 Field Operations Funds Distribution

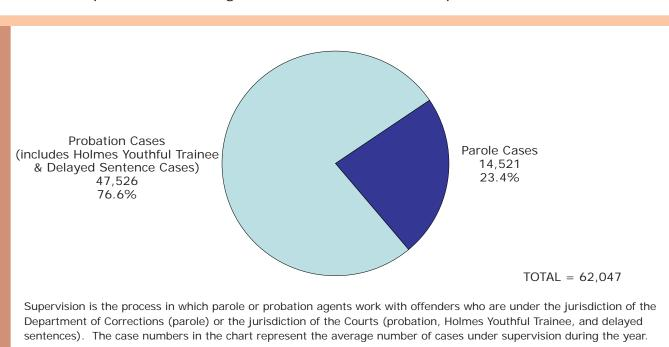


E3a 2013 Field Operations Work Distribution Investigations

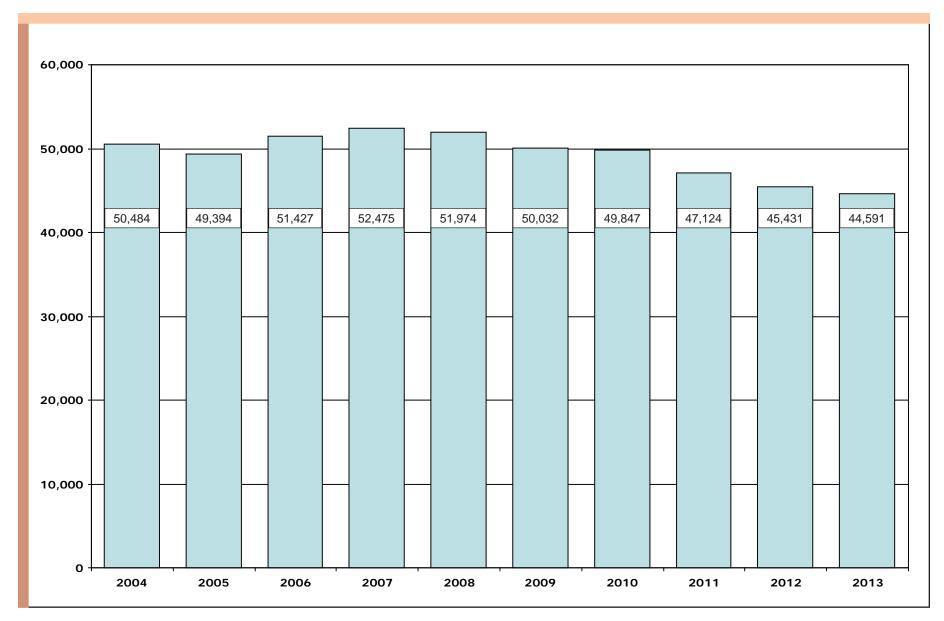


E3b 2013 Field Operations Work Distribution

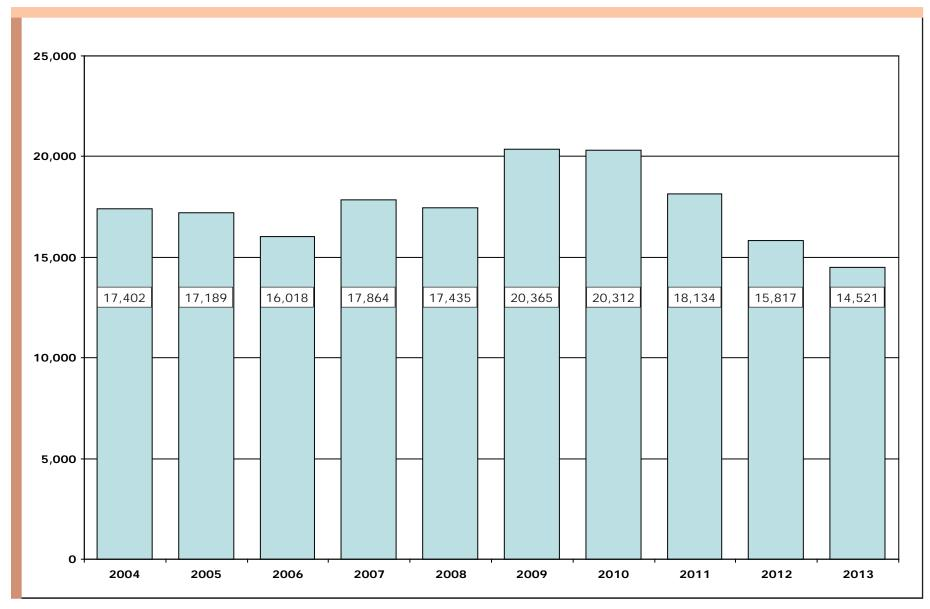
Supervision: Average Number of Offenders Supervised



E4 Number of Pre-Sentence Investigations 2004 - 2013

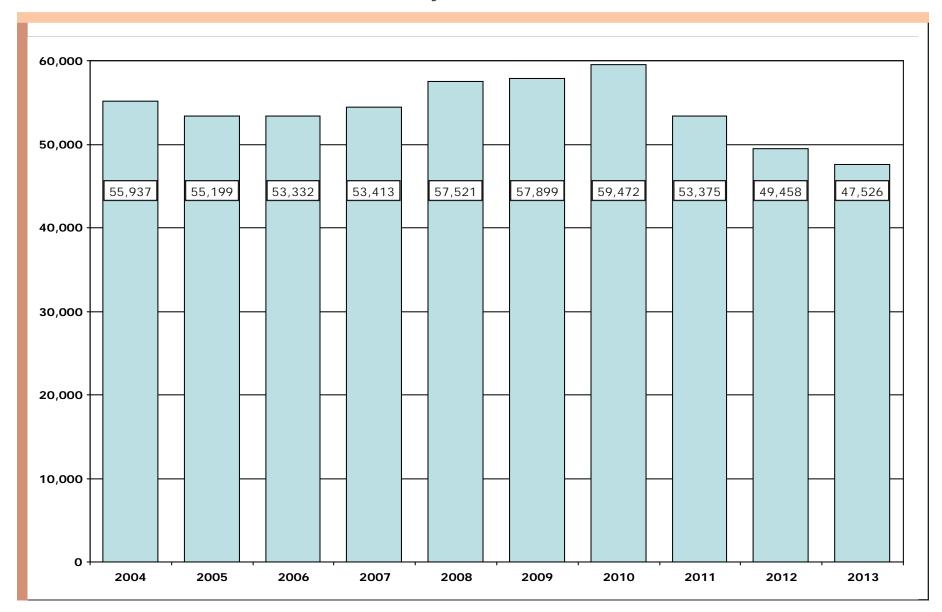


E5 Average Number of Parolees Supervised 2004 - 2013



E6 Average Number of Probationers Supervised 2004 - 2013

Includes Holmes Youthful Trainees and Delayed Sentences



Department Operations



This section contains data and information about a variety of Departmental programs and administrative functions, operations and services.

There are four subsections:

- Prisoner Program, Disciplinary and Litigation Statistics
- Michigan State Industries
- · Bureau of Health Care Services
- Department Expenditures and Personnel Summaries

Department Operations



Prisoner Program, Disciplinary and Litigation Statistics

Table F1 provides statistics regarding the faith preferences of the prisoner population.

Table F2 provides the number of prisoners enrolled in academic and vocational programs. The education statistical reporting format was revised in 2005. The year-to-date (YTD) completion figures represent cumulative totals for FY 2013, while the enrollment and waiting list figures are based on numbers from the fourth quarter of FY 2013 (July 2013 - September 2013)

Tables F3a - F3c provide enhancements to what in previous years was referred to as Table F3, 'Major Misconduct Statistics'. Effective November 1, 2010, policy changes were made to the prisoner disciplinary process, such that former major misconducts are now split in to Class I and Class II misconducts and the former minor misconducts are now Class III misconducts. While reconstructing the tables to separate Class I and Class II misconducts, a minor correction was made such that the actual location and date of the misconduct is the basis for the data instead of the location and date of the misconduct hearing.

Class I misconduct violations may result in a prisoner's placement in segregation or loss of sentence credits (for those still serving eligible sentences). Statute requires Class I misconducts be conducted by attorney hearing officers due to the potential for placement in segregation or loss of sentence credits resulting from a guilty finding. Class II and Class III misconducts are handled through an informal hearing process conducted by facility staff instead of attorney hearing officers. Under the new policy, any Class II misconduct may be elevated to a Class I by the reviewing officer prior to the hearing based on the seriousness of the charge. In addition, a hearing officer can find cause at a hearing to reduce a Class I or Class II misconduct to a Class II or Class III offense based on the evidence on the record.

Table F4 is a summary of the number of lawsuits filed against the Department, by category and year (2009 - 2013).

F1 2013 Total Prisoner Faith Preferences

This table represents the approved religions in the MDOC facilities and the number of prisoners claiming each as their religious preference.

Faith Preference	Number of Prisoners	Percent
Atheist	80	0.18%
Buddhism	1,416	3.24%
Catholicism	4,177	9.56%
Hare Krishna	5	0.02%
Jehovah's Witness	628	1.44%
Jewish	779	1.78%
Melanic	2	0.00%
Moorish Science Temple	2,227	5.10%
Muslim	1,788	4.09%
Nation of Islam	2,053	4.70%
Native American Traditional Ways	877	2.01%
Protestant	18,011	41.21%
Scientology	36	0.08%
Seventh Day Adventist	445	1.02%
All Other Faiths/Religions	2,932	6.71%
No Preference	6,088	13.93%
Unknown Faith	2,160	4.94%
Total	43,704	100.00%

NOTE: Faith programming varies among the different facilities depending on population and

classification levels.

SOURCE: Corrections Management Information System (CMIS)

F2 Institutional Academic and Vocational Program Statistics, FY 2013

Facility	School	Ged	GED	Prisoners	Voc.	Pre-		Average 7	# Enrolled		Average	# On Wai	ting List
		Exams Passed - Subtest	Exams Passed - Complete	Paroled w/o GED	(CTE) Program Complete	Release Complete	Academic (GED)	Special Ed	Pre- Release	Voc. (CTE)	Academic (GED)	Pre- Release	Voc. (CTE)
LMF	Alger Facility	0	225	0	38	0	0	0	0	0	0	133	0
AMF	Baraga Facility	37	345	6	64	1	4	0	0	10	61	106	0
IBC	Bellamy Creek Facility	66	805	13	116	1	35	30	139	7	93	356	37
LRF	Brooks Facility	0	0	3	15	0	15	6	35	0	0	59	0
DRF	Carson City Facility	34	264	11	94	1	6	12	181	0	0	200	0
STF	Central Michigan Facility	0	486	6	110	1	36	1	73	0	168	264	0
URF	Chippewa Facility	5	329	2	63	0	2	16	274	12	20	273	0
JCS	Cooper Street Facility	63	1006	19	222	8	64	1	49	0	0	253	0
JCF	G. Robert Cotton Facility	60	505	8	70	5	110	0	18	13	155	318	29
RGC	Egeler Recept. & Guide Cntr	0	0	0	0	0	0	0	0	0	0	0	0
ARF	Gus Harrison Facility	39	519	5	90	2	95	5	109	18	313	188	19
MTU	Handlon Facility	14	273	5	50	3	47	17	211	0	26	204	17
ICF	Ionia Facility	0	33	0	16	0	0	0	0	0	3	78	5
KCF	Kinross Facility	8	351	1	62	0	1	20	226	13	100	92	0
LCF	Lakeland Facility	24	348	6	48	2	21	6	53	0	70	86	0
MRF	Macomb Facility	0	77	0	27	2	34	11	229	0	0	161	18
MBP	Marquette Branch Prison	43	396	11	66	0	5	3	29	10	170	139	5
RMI	Michigan Reformatory	6	344	2	50	0	4	3	77	0	15	116	18
MCF	Muskegon Facility	6	156	5	41	1	11	19	29	20	67	69	0
NCF	Newberry Facility	16	307	4	54	0	3	0	0	0	211	180	0
ECF	Oaks Facility	37	302	4	52	0	3	12	14	0	10	72	0
OCF	Ojibway Facility	66	371	10	59	0	23	6	125	0	24	179	0
SMT	Parnall Facility	0	280	0	97	3	94	10	112	14	143	192	13
MPF	Pugsley Facility	36	305	0	56	16	147	8	81	0	53	156	0
SRF	Saginaw Facility	0	229	0	46	4	47	11	95	0	8	161	27
SLF	St. Louis Facility	60	528	10	76	0	0	3	63	0	10	186	37
TCF	Thumb Facility	12	112	8	115	1	67	0	142	0	11	342	74
MTF	West Shoreline Facility	44	44	7	45	5	95	8	76	0	0	110	0
WHV	Women's Huron Valley	106	391	16	73	13	55	23	237	0	62	251	4
	TOTAL	782	9331	162	1915	69	1024	231	2677	117	1793	4924	303

NOTES: Numbers exclude facilities without education programs.

SOURCE: Correctional Facilities Administration, Office of Employment Readiness.

F3a 2013 Prisoner Misconducts: Calendar Year Totals Class I and Class II Charges ¹

	Total	Total	Charges	Charges	Charges	Charges	Charges	Charges	_
Facility	Misconducts	Charges	# Not	% Not	# Dismissed	% Dismissed	% Not G/	# Poducod	% Reduced
racinty			Guilty	Guilty	DISHIISSEU	DISHIISSEU	Dism	Reduced	Reduced
Alger Corr Fac (LMF)	1,925	2,077	32	1.5%	91	4.4%	5.9%	61	2.9%
Baraga Corr Fac (AMF)	1,698	1,869	27	1.4%	67	3.6%	5.0%	43	2.3%
Bellamy Creek Corr Fac (IBC)	4,089	4,390	119	2.7%	101	2.3%	5.0%	29	0.7%
Brooks, Earnest C. Corr Fac (LRF)	3,857	4,445	303	6.8%	43	1.0%	7.8%	106	2.4%
Carson City Corr Fac (DRF)	3,763	4,225	192	4.5%	69	1.6%	6.2%	84	2.0%
Central Michigan Corr Fac (STF)	3,298	3,531	137	3.9%	60	1.7%	5.6%	44	1.2%
Chippewa Correctional Facility (URF)	6,484	6,952	260	3.7%	75	1.1%	4.8%	92	1.3%
Cooper Street Corr Fac (JCS)	2,372	2,664	106	4.0%	46	1.7%	5.7%	45	1.7%
Cotton, G Robert Corr Fac (JCF)	5,401	6,052	110	1.8%	60	1.0%	2.8%	220	3.6%
Duane L. Waters (DWH)	14	14	0	0.0%	0	0.0%	0.0%	0	0.0%
Egeler, Charles E. Recep & Guide (RGC)	1,787	1,959	102	5.2%	60	3.1%	8.3%	37	1.9%
Handlon, Richard A. Corr Fac (MTU)	3,116	3,367	186	5.5%	65	1.9%	7.5%	36	1.1%
Harrison, Gus Corr Fac (ARF)	5,572	6,071	190	3.1%	110	1.8%	4.9%	72	1.2%
Ionia Corr Fac (ICF)	1,998	2,126	108	5.1%	62	2.9%	8.0%	52	2.4%
Kinross Corr Fac (KCF)	2,873	3,151	145	4.6%	49	1.6%	6.2%	32	1.0%
Lakeland Corr Fac (LCF)	2,347	2,569	65	2.5%	48	1.9%	4.4%	232	9.0%
Macomb Corr Fac (MRF)	3,004	3,283	88	2.7%	44	1.3%	4.0%	132	4.0%
Marquette Branch Prison (MBP)	2,263	2,469	69	2.8%	67	2.7%	5.5%	11	0.4%
Michigan Reformatory (RMI)	2,934	3,230	172	5.3%	108	3.3%	8.7%	32	1.0%
Muskegon Corr Fac (MCF)	1,827	1,982	84	4.2%	58	2.9%	7.2%	43	2.2%
Newberry Corr Fac (NCF)	1,474	1,554	52	3.3%	26	1.7%	5.0%	63	4.1%
Oaks Corr Fac (ECF)	2,418	2,625	91	3.5%	38	1.4%	4.9%	89	3.4%
Ojibway Corr Fac (OCF)	2,060	2,375	125	5.3%	29	1.2%	6.5%	115	4.8%
Parnall Corr Fac (SMT)	2,194	2,414	110	4.6%	59	2.4%	7.0%	63	2.6%
Pugsley Corr Fac (MPF)	2,422	2,650	54	2.0%	54	2.0%	4.1%	50	1.9%
Ryan Corr Fac (RRF)	7	7	1	14.3%	0	0.0%	14.3%	0	0.0%
Saginaw Corr Fac (SRF)	2,455	2,773	146	5.3%	79	2.8%	8.1%	69	2.5%
SAI Programs/Intensive Reentry	146	161	4	2.5%	4	2.5%	5.0%	5	3.1%
St. Louis Corr Fac (SLF)	2,404	2,579	146	5.7%	38	1.5%	7.1%	69	2.7%
Thumb Corr Fac (TCF)	1,279	1,463	149	10.2%	49	3.3%	13.5%	44	3.0%
West Shoreline Corr Fac (MTF)	1,488	1,605	91	5.7%	58	3.6%	9.3%	34	2.1%
Women's Huron Valley Corr Fac (WHV)	3,605	4,164	258	6.2%	165	4.0%	10.2%	213	5.1%
Woodland Center Corr Fac (WCC)	201	210	8	3.8%	6	2.9%	6.7%	1	0.5%
Total	82,775	91,006	3,730	4.1%	1,888	2.1%	6.2%	2,218	2.4%

SOURCE: Corrections Management Information System (CMIS).

NOTE: This information is reported based upon the date and location at which the misconduct occurred.

¹ This table reproduces what in previous years was referred to as Table F3 (Major Misconduct Statistics). Table F3a includes all Class I's and Class II's - <u>including</u> all Class I's reduced to a Class II. As in previous years, Table F3a generally <u>excludes</u> Class III (Minor) Misconducts - except for Class I's and Class II's reduced to a Class III. It is important to note that due to 'reduced' charges, the totals in Tables F3b and F3c will not add up to the totals found in Table F3a.

F3b 2013 Prisoner Misconducts: Calendar Year Totals Class I Charges ¹

							•
	Total	Total	Charges	Charges	Charges	Charges	Charges
Facility	Misconducts	Charges	# Not	% Not	# Dismissed	% Dismissed	% Not G/
raciiity			Guilty	Guilty	Distriisseu	Distriissed	Dism
Alger Corr Fac (LMF)	746	789	19	2.4%	47	6.0%	8.4%
Baraga Corr Fac (AMF)	856	896	7	0.8%	30	3.3%	4.1%
Bellamy Creek Corr Fac (IBC)	1,231	1,325	51	3.8%	56	4.2%	8.1%
Brooks, Earnest C. Corr Fac (LRF)	811	893	82	9.2%	31	3.5%	12.7%
Carson City Corr Fac (DRF)	960	1,018	67	6.6%	38	3.7%	10.3%
Central Michigan Corr Fac (STF)	497	531	31	5.8%	25	4.7%	10.5%
Chippewa Correctional Facility (URF)	2,205	2,307	53	2.3%	45	2.0%	4.2%
Cooper Street Corr Fac (JCS)	328	350	31	8.9%	19	5.4%	14.3%
Cotton, G Robert Corr Fac (JCF)	1,120	1,183	62	5.2%	30	2.5%	7.8%
Duane L. Waters (DWH)	7	7	0	0.0%	0	0.0%	0.0%
Egeler, Charles E. Recep & Guide (RGC)	575	609	53	8.7%	31	5.1%	13.8%
Handlon, Richard A. Corr Fac (MTU)	912	972	74	7.6%	33	3.4%	11.0%
Harrison, Gus Corr Fac (ARF)	1,361	1,442	98	6.8%	31	2.1%	8.9%
Ionia Corr Fac (ICF)	879	947	36	3.8%	41	4.3%	8.1%
Kinross Corr Fac (KCF)	874	929	56	6.0%	18	1.9%	8.0%
Lakeland Corr Fac (LCF)	494	522	27	5.2%	26	5.0%	10.2%
Macomb Corr Fac (MRF)	1,161	1,261	70	5.6%	30	2.4%	7.9%
Marquette Branch Prison (MBP)	1,051	1,107	31	2.8%	31	2.8%	5.6%
Michigan Reformatory (RMI)	1,451	1,565	73	4.7%	83	5.3%	10.0%
Muskegon Corr Fac (MCF)	423	443	27	6.1%	30	6.8%	12.9%
Newberry Corr Fac (NCF)	243	247	18	7.3%	5	2.0%	9.3%
Oaks Corr Fac (ECF)	793	844	32	3.8%	28	3.3%	7.1%
Ojibway Corr Fac (OCF)	348	366	17	4.6%	17	4.6%	9.3%
Parnall Corr Fac (SMT)	449	473	22	4.7%	9	1.9%	6.6%
Pugsley Corr Fac (MPF)	362	382	19	5.0%	17	4.5%	9.4%
Ryan Corr Fac (RRF)	3	3	1	33.3%	0	0.0%	33.3%
Saginaw Corr Fac (SRF)	1,040	1,167	88	7.5%	35	3.0%	10.5%
SAI Programs/Intensive Reentry	88	92	3	3.3%	1	1.1%	4.3%
St. Louis Corr Fac (SLF)	747	797	40	5.0%	14	1.8%	6.8%
Thumb Corr Fac (TCF)	355	388	23	5.9%	13	3.4%	9.3%
West Shoreline Corr Fac (MTF)	258	273	37	13.6%	28	10.3%	23.8%
Women's Huron Valley Corr Fac (WHV)	597	630	55	8.7%	42	6.7%	15.4%
Woodland Center Corr Fac (WCC)	181	189	8	4.2%	5	2.6%	6.9%
Total	23,406	24,947	1,311	5.3%	889	3.6%	8.8%

SOURCE: Corrections Management Information System (CMIS).

NOTE: This information is reported based upon the date and location at which the misconduct occurred.

¹ This table represents a breakout of what in previous years was included in Table F3 (Major Misconduct Statistics). It includes all of what are now referred to as Class I's - <u>excluding</u> those that were reduced to either a Class II or a Class III.

F3c 2013 Prisoner Misconducts: Calendar Year Totals Class II Charges ¹

	Total	Total	Charges	Charges	Charges	Charges	Charges	Charges	Charges
	Misconducts	Charges	#	%	#	%	%	#	%
Facility			Not	Not	Dismissed	Dismissed	Not G/	Reduced	Reduced
			Guilty	Guilty			Dism		
Alger Corr Fac (LMF)	1,180	1,231	13	1.1%	41	3.3%	4.4%	4	0.3%
Baraga Corr Fac (AMF)	885	930	20	2.2%	35	3.8%	5.9%	0	0.0%
Bellamy Creek Corr Fac (IBC)	2,914	3,040	68	2.2%	45	1.5%	3.7%	4	0.1%
Brooks, Earnest C. Corr Fac (LRF)	3,066	3,449	218	6.3%	12	0.3%	6.7%	3	0.1%
Carson City Corr Fac (DRF)	2,836	3,129	123	3.9%	31	1.0%	4.9%	4	0.1%
Central Michigan Corr Fac (STF)	2,803	2,956	104	3.5%	34	1.2%	4.7%	0	0.0%
Chippewa Correctional Facility (URF)	4,353	4,553	202	4.4%	30	0.7%	5.1%	0	0.0%
Cooper Street Corr Fac (JCS)	2,067	2,273	74	3.3%	23	1.0%	4.3%	4	0.2%
Cotton, G Robert Corr Fac (JCF)	4,303	4,651	43	0.9%	26	0.6%	1.5%	2	0.0%
Duane L. Waters (DWH)	7	7	0	0.0%	0	0.0%	0.0%	0	0.0%
Egeler, Charles E. Recep & Guide (RGC)	1,222	1,315	49	3.7%	29	2.2%	5.9%	1	0.1%
Handlon, Richard A. Corr Fac (MTU)	2,226	2,372	112	4.7%	32	1.3%	6.1%	8	0.3%
Harrison, Gus Corr Fac (ARF)	4,298	4,560	91	2.0%	79	1.7%	3.7%	3	0.1%
Ionia Corr Fac (ICF)	1,092	1,130	72	6.4%	21	1.9%	8.2%	2	0.2%
Kinross Corr Fac (KCF)	2,060	2,190	89	4.1%	30	1.4%	5.4%	0	0.0%
Lakeland Corr Fac (LCF)	1,691	1,815	38	2.1%	22	1.2%	3.3%	0	0.0%
Macomb Corr Fac (MRF)	1,799	1,891	18	1.0%	14	0.7%	1.7%	1	0.1%
Marquette Branch Prison (MBP)	1,269	1,351	38	2.8%	36	2.7%	5.5%	0	0.0%
Michigan Reformatory (RMI)	1,520	1,650	99	6.0%	25	1.5%	7.5%	9	0.5%
Muskegon Corr Fac (MCF)	1,414	1,496	57	3.8%	27	1.8%	5.6%	0	0.0%
Newberry Corr Fac (NCF)	1,206	1,258	34	2.7%	20	1.6%	4.3%	14	1.1%
Oaks Corr Fac (ECF)	1,599	1,692	57	3.4%	10	0.6%	4.0%	0	0.0%
Ojibway Corr Fac (OCF)	1,737	1,894	103	5.4%	12	0.6%	6.1%	0	0.0%
Parnall Corr Fac (SMT)	1,761	1,878	86	4.6%	49	2.6%	7.2%	0	0.0%
Pugsley Corr Fac (MPF)	2,070	2,218	35	1.6%	37	1.7%	3.2%	0	0.0%
Ryan Corr Fac (RRF)	4	4	0	0.0%	0	0.0%	0.0%	0	0.0%
Saginaw Corr Fac (SRF)	1,445	1,537	57	3.7%	44	2.9%	6.6%	0	0.0%
SAI Programs/Intensive Reentry	59	65	1	1.5%	3	4.6%	6.2%	1	1.5%
St. Louis Corr Fac (SLF)	1,639	1,716	106	6.2%	24	1.4%	7.6%	2	0.1%
Thumb Corr Fac (TCF)	939	1,033	126	12.2%	36	3.5%	15.7%	1	0.1%
West Shoreline Corr Fac (MTF)	1,246	1,298	54	4.2%	28	2.2%	6.3%	0	0.0%
Women's Huron Valley Corr Fac (WHV)	3,026	3,322	192	5.8%	118	3.6%	9.3%	1	0.0%
Woodland Center Corr Fac (WCC)	19	20	0	0.0%	1	5.0%	5.0%	0	0.0%
Total	59,755	63,924	2,379	3.7%	974	1.5%	5.2%	64	0.1%

 $\textbf{SOURCE:} \quad \text{Corrections Management Information System (CMIS)}.$

NOTE: This information is reported based upon the date and location at which the misconduct occurred.

This table represents a breakout of what in previous years was included in Table F3 (Major Misconduct Statistics). It includes all Class II's - including Class I's reduced to a Class II, and excluding Class II's that were reduced to a Class III.

F4 Litigation Statistics, 2009-2013

CATEGORY	2009	2010	2011	2012	2013
Access to Courts	8	4	6	9	10
Conditions of Confinement	18	13	13	10	17
Disciplinary Process	9	8	8	7	7
Discrimination	10	5	3	4	2
Employee - Civil Service Commission	0	0	0	0	2
Employee – Discrimination	7	8	13	9	8
Employee – Other	10	8	8	15	7
Failure to Protect – Prisoner	12	8	9	13	21
Failure to Protect - Public	0	0	0	0	1
Federal Habeas Corpus	487	463	392	386	352
Food	0	0	1	0	2
Freedom of Information Act	6	4	3	2	1
Harassment	35	41	54	28	50
Mail – Legal	14	10	8	6	1
Mail – Non Legal	7	1	2	4	1
Medical	61	66	67	62	62
Miscellaneous	15	15	10	16	20
Parole Appeal ¹	57	71	28	37	31
Parole Revocation Process	46	32	30	18	10
Personal Injury - Prisoner	7	5	5	2	3
Personal Injury - Public	1	0	0	1	3
Petitions for Review – APA	155	108	112	50	74
Programming	3	1	1	3	2
Property	10	3	11	5	4
Property – Legal	2	3	3	5	2
Religion	19	8	18	14	17
Searches	0	2	0	4	2
Security Classification	10	6	2	1	6
State Habeas (Challenge Conviction)	96	97	106	94	92
Time Computation	23	17	9	20	6
Transfer	5	2	4	0	0
Uncategorized	0	0	0	0	13
Use of Force	13	11	19	12	14
Use of Restraints	0	0	0	0	0
Visits	0	4	3	4	0
TOTAL LAWSUITS	1,146	1,024	948	841	843

This category includes all appeals of Parole Board decisions to Circuit Court under MCL 791.234(7). It includes most cases which were in the "Parole Release Process" category in earlier years.

SOURCE: Operations Support Administration, Office of Legal Affairs

Department Operations



Michigan State Industries

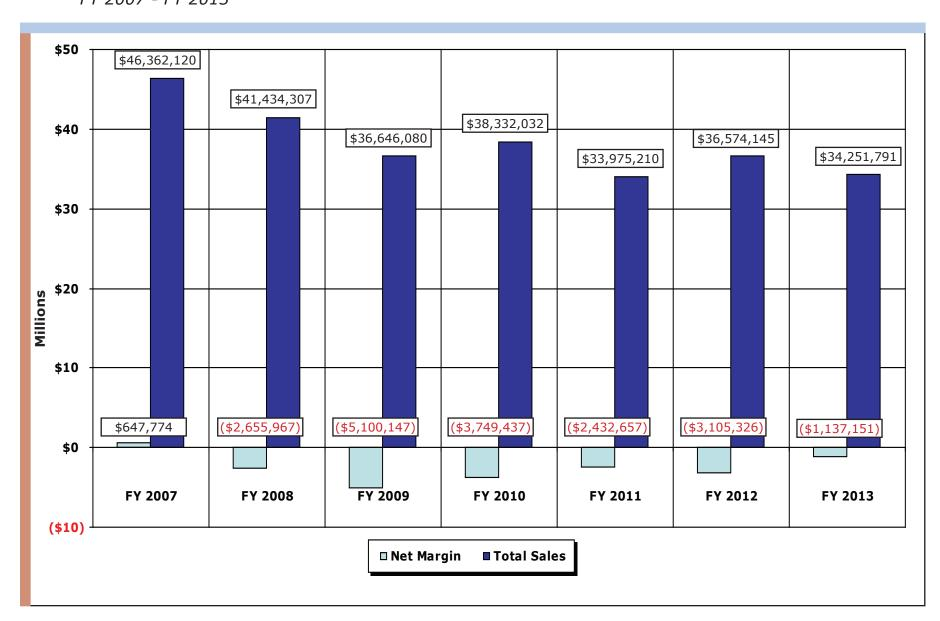
Michigan State Industries (MSI), a division of The Office of Employment Readiness, provides prisoners of the Michigan Department of Corrections academic, career and technical education, along with workplace skills and training programs in order to acquire and maintain a job. MSI provides manufactured goods and services to State Agencies, Federal Government and 501(c)3 Non-Profit Organizations. The types of products and services include garments, dental, janitorial, printing, recycling, safety apparel, signage and much more.

Chart F5 is a 7 year history of total sales and net margin for MSI.

Table F6 provides a comparison of total sales and net margin from factory operations, broken down by individual factory and fiscal years (FY 2012 and FY 2013).

Table F7 shows the hourly pay schedule for prisoners employed in correctional industries.

MSI Seven-Year History of Total Sales and Net Margin *FY 2007 - FY 2013*



Source: Correctional Facilities Administration, Office of Employment Readiness

Comparison of Total Sales and Net Margin From Factory Operations *FY 2012 - FY 2013* **F6**

In Thousands

Factory On outliens	S	ales	Net Marg	in or (Loss)
Factory Operations	FY 2012	FY 2013	FY 2012	FY 2013
Brooks Laundry	\$ 2,465	\$ 2,231	\$ 291	\$ (26)
Carson City Garment	4,101	3,229	796	531
Carton	34	0	(39)	0
Chippewa Garment	0	0	(84)	0
Chippewa Laundry	1,436	1,314	(266)	(501)
Dental Lab	213	190	(63)	4
Huron Valley Garment	854	1,209	(62)	185
I-Max Garment	1,668	1,298	62	(133)
Jackson Dairy	5,209	5,575	(467)	(169)
Jackson Garment	472	0	36	0
Jackson Laundry	0	0	(148)	(274)
Janitorial Products	2,599	2,774	(339)	166
Kinross Garment	2,823	2,110	(136)	(66)
License Plate	2,468	2,679	(8)	110
Marquette Dairy	0	0	0	0
Marquette Garment	694	694	(35)	(78)
Mattress	1,987	1,770	244	94
Meat Processing	3,499	3,014	(643)	(467)
Metal Furniture	424	88	(1,849)	(256)
Optical Lab	320	340	(71)	(75)
Print Shop	688	664	(83)	(71)
Sawmill	0	0	0	0
Shoe	1,999	2,119	60	174
Sign Shop	372	802	(208)	(53)
Textile	0	0	81	0
Thumb Laundry	2,212	2,119	(138)	(188)
Vinyl Products	34	35	(35)	(45)
TOTAL	\$ 36,571	\$ 34,254	\$ (3,104)	\$ (1,138)

NOTES: Dollar amounts are rounded to the nearest thousand.

Negative Net Margin represents a loss.

Differences between figures in Tables F5 and F6 are due to miscellaneous revenue.

Correctional Facilities Administration, Office of Employment Readiness Source:

F7 2013 Correctional Industries Hourly Pay Schedule

	Auton	natic Incr	eases
CLASS	Start	30-Day	60-Day
	А	В	С
2. Semi-Skilled	.35	.40	.45
3. Skilled	.50	.55	.60
4. Highly Skilled	.65	.70	.75
5. Specialist	.80	.85	.90

NOTE: There is no Class 1 pay grade. Prisoners start at 2A and receive automatic increases up to 3C.

Class 4 & 5 rates are not automatic increases. Each factory has a finite number of 4 & 5 positions. Prisoners bid on openings as they become available.

Merit increases have been eliminated. Anyone currently at a pay rate which exceeds the maximum rate for that classification will be frozen.

Source: Correctional Facilities Administration, Office of Employment Readiness

Department Operations



Bureau of Health Care Services

This section presents charts regarding the cost of health care services for prisoners. Services are provided by the Bureau of Health Care Services. The Bureau has two main goals:

- · Provide cost-effective care.
- · Provide quality care.

Charts F8 and F9 summarize the Department's prisoner health care costs.

- **Chart F8** is a table/graph combination showing costs per prisoner health care for FY 2004 through FY 2013. Prior to February 2011, F8 distinguishes between medical, dental and psychological services provided or controlled directly by the Department of Corrections versus mental health care costs provided directly by the Department of Community Health (DCH) for prisoners with serious mental illness. Effective February 2011, all mental health services are provided by the MDOC.
- **Chart F9** shows a detailed breakdown of the trend of prisoner health care costs for FY 2004 through FY 2013 under direct control of the Department of Corrections.

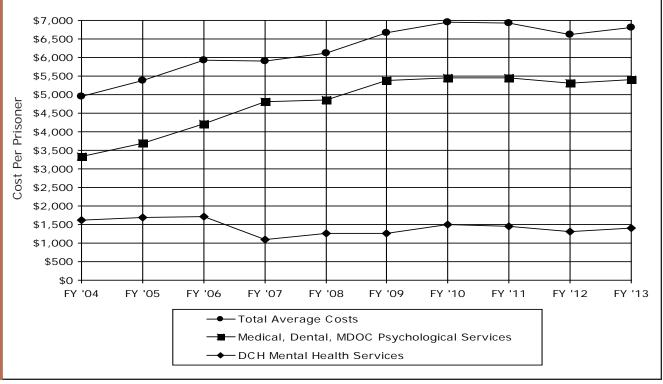
The former **Chart F10**, *Consent Decree Health Care Expenditures*, was last published in the 2008 Statistical Report. The conclusion of the Consent Decree made the chart obsolete.

F8 Health Care Expenditures Profile

FY 2004 - FY 2013

			Ave	rage Cost Pe	r Prisoner	
Fiscal Year	Average Population*	Annual Percent Change	Medical, Dental, MDOC Psychological Services (MDPS)	MDPS Annual Percent Change	Mental Health Services**	Total
2004	49,179	(2.7%)	3,322	2.2%	1,624	4,946
2005	48,907	(0.6%)	3,690	11.1%	1,698	5,388
2006	50,595	3.5%	4,223	14.4%	1,706	5,929
2007	51,397	1.6%	4,801	13.7%	1,107	5,908
2008	50,577	(1.6%)	4,849	1.0%	1,260	6,109
2009	48,435	(4.2%)	5,392	11.2%	1,265	6,657
2010	45,652	(5.8%)	5,460	1.3%	1,503	6,963
2011	44,262	(3.0%)	5,464	0.1%	1,454	6,918
2012	44,025	(0.5%)	5,303	(2.9%)	1,308	6,611
2013	44,423	0.9%	5,413	2.1%	1,400	6,813

Total Average Cost Per Prisoner



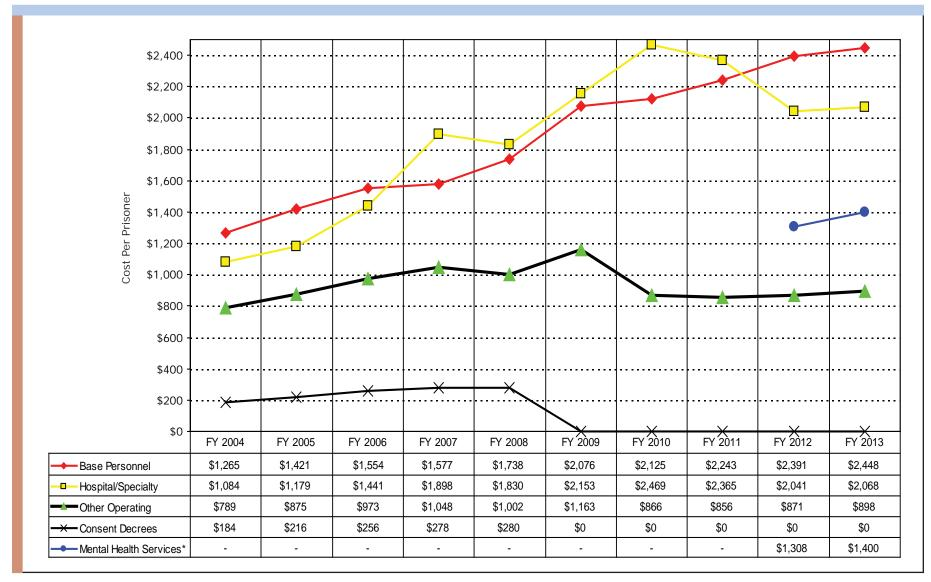
^{*} Based on Service Population. Service population includes Correctional Facilities and Reentry Centers.

NOTE: Numbers in this table reflect a system of reporting expenditures in the year they were paid.

Sources: Correctional Facilities Administration, Bureau of Health Care Services

^{**} Mental health services provided to prisoners meeting Michigan's definitions of seriously mentally ill. Until February 2011, these services were provided by the Department of Community Health (DCH). Effective February 2011, these DCH employees have become MDOC employees and all mental health services are provided by the MDOC.

F9 Trend of Per Prisoner Health Care Expenditures Under Direct Control of MDOC FY 2004 - FY 2013



^{*} As of 2012, mental health services expenditures are under the direct control of the MDOC. Until February 2011, mental health services were provided by the Department of Community Health (DCH). Effective February 2011, these DCH employees have become MDOC employees and all mental health services are provided by the MDOC.

NOTE: Costs in this table reflect a system of reporting expenditures in the year they were paid. Hadix and DOJ Consent Decree funding transferred to various accounts. Sources: Correctional Facilities Administration, Bureau of Health Care Services

Department Operations



Department Expenditures and Personnel Summaries

This section summarizes how the Department spent its fiscal year 2013 appropriations and presents statistics regarding the Department's employees.

Table F11 shows spending broken down by facilities and other Departmental operations. **Table F11a** is a summary chart of Department spending by function.

The **Tables F12** and **F12a** present information about the number and characteristics of Department employees by location.

F11 Gross Expenditures and Encumbrances Excluding Capital Outlay - FY 2013 *

Location	Percent	Expenditures
Central Office Administration 1	2.54%	\$49,517,629
Department-Wide Costs:		
County Jail Reimbursement	0.67%	\$13,137,045
Equipment and Special Maintenance	0.08%	\$1,653,510
Inmate Legal Services Program	0.04%	\$715,900
One Time Appn-Employee Lump Sum Pmts	0.58%	\$11,262,990
Prisoner Reintegration Programs	1.96%	\$38,171,265
Prosecutorial and Detainer Expenses	0.26%	\$5,151,000
Public Safety Initiative	0.08%	\$1,648,057
Substance Abuse Programs	1.23%	\$23,899,750
Training (New Employee/Projects)	0.52%	\$10,072,292
Workers Compensation	0.83%	\$16,192,468
Office of Community Corrections	1.46%	\$28,507,650
Field Operations ²	12.11%	\$235,931,103
Health Care/Clinical	15.54%	\$302,672,865
Information Technology	1.25%	\$24,402,421
Correctional Facilities:		
Correctional Facilities Administration	2.46%	\$47,938,422
Prison Food Service	3.66%	\$71,204,765
Transportation	1.14%	\$22,204,803
Prison Store Operations	0.25%	\$4,834,207
Alger Maximum Correctional Facility	1.42%	\$27,673,623
Baraga Maximum Correctional Facility	1.73%	\$33,685,741
Bellamy Creek Correctional Facility	2.09%	\$40,789,041
E.C. Brooks Correctional Facility	2.40%	\$46,786,378
Carson City Correctional Facility	2.37%	\$46,146,642
Chippewa Correctional Facility	2.40%	\$46,788,172
Cooper Street Correctional Facility	1.37%	\$26,763,144
G. Robert Cotton Correctional Facility	2.12%	\$41,295,348
City of Detroit Detention Center ³	0.11%	\$2,139,520

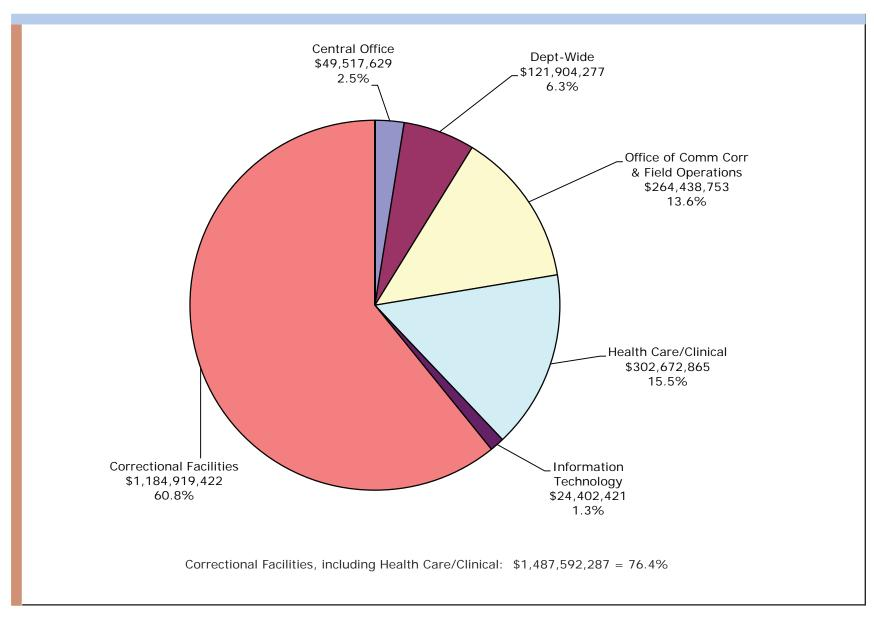
Location	Percent	Expenditures
Charles E. Egeler Correctional Facility	2.13%	\$41,543,362
Richard A Handlon Correctional Facility	1.23%	\$23,952,776
Gus Harrison Correctional Facility	2.27%	\$44,190,728
Huron Valley Complex	2.90%	\$56,500,977
Ionia Maximum Correctional Facility	1.64%	\$31,999,702
Kinross Correctional Facility	1.87%	\$36,493,771
Lakeland Correctional Facility	1.58%	\$30,863,355
Macomb Correctional Facility	1.67%	\$32,520,282
Marquette Branch Prison	1.84%	\$35,864,035
Maxey/Woodland Center Correctional Facility	1.44%	\$28,095,704
Michigan Reformatory	1.80%	\$35,035,524
Mound Correctional Facility ³	0.00%	\$0
Muskegon Correctional Facility ⁴	1.17%	\$22,867,450
Newberry Correctional Facility	1.20%	\$23,370,633
Northern Region Admin and Support	0.25%	\$4,802,024
Oaks Correctional Facility	1.64%	\$31,849,331
Ojibway Correctional Facility	1.09%	\$21,223,529
Parnall Correctional Facility	1.36%	\$26,500,357
Central Michigan Correctional Facility	2.25%	\$43,778,485
Pugsley Correctional Facility	1.20%	\$23,431,650
Ryan Correctional Facility ²	0.00%	\$0
Saginaw Correctional Facility	1.64%	\$32,042,117
Southern Region Admin and Support	1.15%	\$22,378,066
Special Alt Inc Prog (Cassidy Lake)	0.65%	\$12,685,584
St. Louis Correctional Facility	1.73%	\$33,700,633
Thumb Correctional Facility	1.59%	\$30,979,541
Total	100.00%	\$1,947,855,367

SOURCE: Operations Support Administration, Bureau of Fiscal Management

^{*} This report includes all funds. FY13 gross expenditures report contains costs funded by \$2,139,520 in reimbursements from local governments, \$12,092,141 in offender collections, \$3,164,220 in grants, and \$7,034,964 in other revenues. Total other funding sources \$24,430,845.

¹ Includes \$5 million Neal, et al settlement payment increase. ² Ryan Correctional Facility closed and re-opened under Field Operations as Detroit Reentry Center October 2012. ³ Mound Correctional Facility closed January 2012 and re-opened August 2013 as the City of Detroit Detention Center. ⁴ Muskegon Correctional Facility re-opened October 2012.

F11a FY 2013 Corrections Operating Expenditures: \$1,947,855,3637



SOURCE: Operations Support Administration, Bureau of Fiscal Management

F12 Number of Employees as of December 21, 2013

Location	Employees	Total Minority Employees	Total Corrections Officers ¹	Total Female Corrections Officers	Total Minority Corrections Officers
Alger Correctional Facility (LMF)	266	18	180	24	11
Baraga Correctional Facility (AMF)	295	22	205	14	16
Bellamy Creek Correctional Facility (IBC)	417	50	269	34	34
Brooks, Earnest C. Correctional Facility (LRF)	489	124	309	57	79
Carson City Correctional Facility (DRF)	429	31	279	36	19
Central Michigan Correctional Facility (STF)	442	44	307	48	28
Central Office (COF)	526	87	30	5	5
CFA Regional Offices - Northern (Admin & Support)	41	8	0	0	0
CFA Regional Offices - Southern (Admin & Support)	121	14	0	0	0
CFA Regional Support - Ionia (Bus Off, Maint, Transp)	48	6	18	3	6
Chippewa Correctional Facility (URF)	455	67	296	36	52
Cooper Street Correctional Facility (JCS)	410	85	268	43	53
Cotton, G. Robert Correctional Facility (JCF)	437	98	293	51	69
Detroit Detention Center (DDC)	57	46	43	17	35
Detroit Reentry Center (DRC)	230	170	144	35	113
Egeler, Charles E. Recep & Guid Center (RGC)	591	109	321	47	51
Field Operations Administration (FOA) - Metro	762	445	0	0	0
Field Operations Administration (FOA) - Outstate	927	128	1	0	0
Handlon, Richard A. Corr. Facility (MTU)	316	34	172	31	17
Harrison, Gus Correctional Facility (ARF)	528	58	336	46	46
Ionia Correctional Facility (ICF)	303	37	217	32	28
Kinross Correctional Facility (KCF)	366	61	246	35	49
Lakeland Correctional Facility (LCF)	287	22	183	25	15
Macomb Correctional Facility (MRF)	336	148	210	53	103
Marquette Branch Prison (MBP)	344	17	218	21	10
Michigan Reformatory (RMI)	327	58	222	30	45
Michigan State Industries (MSI)	90	8	0	0	0
Muskegon Correctional Facility (MCF)	222	61	128	26	35
Newberry Correctional Facility (NCF)	221	15	134	19	12
Oaks Correctional Facility (ECF)	304	8	210	25	7
Ojibway Correctional Facility (OCF)	212	6	128	5	4
Parnall Correctional Facility (SMT)	285	61	177	29	36
Pugsley Correctional Facility (MPF)	244	11	147	14	6
Saginaw Correctional Facility (SRF)	312	51	194	35	32
St. Louis Correctional Facility (SLF)	330	29	221	27	17
Thumb Correctional Facility (TCF)	296	56	196	36	37
Women's Huron Valley Corr. Facility (WHV)	581	333	368	296	241
Woodland Center Correctional Facility (WCC)	324	136	225	28	103
TOTALS	13,171	2,762	6,895	1,263	1,414

¹ Includes Corrections Officers (CO), Corrections Medical Offiers (CMO) and Corrections Medical Unit Officers (CMUO).

SOURCE: Operations Support Administration, Bureau of Human Resources

F12a Corrections Officers 1 as of December 21, 2013

INSTITUTION	MALES	FEMALES	TOTAL
Alger Correctional Facility (LMF)	156	24	180
Baraga Correctional Facility (AMF)	191	14	205
Bellamy Creek Correctional Facility (IBC)	235	34	269
Brooks, Earnest C. Correctional Facility (LRF)	252	57	309
Carson City Correctional Facility (DRF)	243	36	279
Central Michigan Correctional Facility (STF)	259	48	307
Central Office (COF)	25	5	30
CFA Regional Support - Ionia (Bus Off, Maint, Transp)	15	3	18
Chippewa Correctional Facility (URF)	260	36	296
Cooper Street Correctional Facility (JCS)	225	43	268
Cotton, G. Robert Correctional Facility (JCF)	242	51	293
Detroit Detention Center (DDC)	26	17	43
Detroit Reentry Center (DRC)	109	35	144
Egeler, Charles E. Recep & Guid Center (RGC)	274	47	321
Field Operations Administration (FOA) - Metro	0	0	0
Field Operations Administration (FOA) - Outstate	1	0	1
Handlon, Richard A. Corr. Facility (MTU)	141	31	172
Harrison, Gus Correctional Facility (ARF)	290	46	336
Ionia Correctional Facility (ICF)	185	32	217
Kinross Correctional Facility (KCF)	211	35	246
Lakeland Correctional Facility (LCF)	158	25	183
Macomb Correctional Facility (MRF)	157	53	210
Marquette Branch Prison (MBP)	197	21	218
Michigan Reformatory (RMI)	192	30	222
Muskegon Correctional Facility (MCF)	102	26	128
Newberry Correctional Facility (NCF)	115	19	134
Oaks Correctional Facility (ECF)	185	25	210
Ojibway Correctional Facility (OCF)	123	5	128
Parnall Correctional Facility (SMT)	148	29	177
Pugsley Correctional Facility (MPF)	133	14	147
Saginaw Correctional Facility (SRF)	159	35	194
St. Louis Correctional Facility (SLF)	194	27	221
Thumb Correctional Facility (TCF)	160	36	196
Women's Huron Valley Corr. Facility (WHV)	72	296	368
Woodland Center Correctional Facility (WCC)	197	28	225
TOTALS	5,632	1,263	6,895

¹ Includes Corrections Officers (CO), Corrections Medical Offiers (CMO) and Corrections Medical Unit Officers (CMUO).

SOURCE: Operations Support Administration, Bureau of Human Resources

Community Reentry Program and Electronic Monitoring



The Community Reentry Program impacts prison admissions by intervening and diverting eligible parole violators who would otherwise be returned to prison. At the end of 2013, the average time before reparole for a parole technical violator was 13.9 months. The 2013 average successful Residential Reentry Program (RRP) stay was 84.5 days, or 2.8 months, which saved an average of 11.1 months per parole technical violator RRP participant. The following two programs fall under the Community Reentry Program:

- The Residential Reentry Program (RRP), which currently operates as two sites – the Lake County Residential Reentry Program (LCRRP) and the Detroit Reentry Center (DRC).
- The Intensive Detention Reentry Program (IDRP) which provides parole agents the opportunity to detain parolees with compliance problems before they become more serious parole violators. The IDRP currently operates at two sites - the Ingham County Jail IDRP and the Wayne County IDRP located within the DRC.

Electronic Monitoring allows for the monitoring and enforcement of curfews and other conditions of community supervision. Electronic Monitoring includes radio frequency (RF) electronic tether monitoring and global positioning system (GPS) monitoring:

RF electronic monitoring is a curfew monitoring program that allows the MDOC to verify the offender's compliance with a court or parole board ordered curfew. RF electronic monitoring may be imposed as an initial condition of sentencing or release, or as a sanction for violation behavior. RF monitoring consists of three broad offender types: probationers, parolees, and contractual. Probationers and parolees may be further divided by whether they participated in the Special Alternative Incarceration (SAI) program or not. The Electronic Monitoring

Center also contracts to provide monitoring services for Community Electronic Monitoring (CEM) and for the Regional Detention Services System (RDSS).

• GPS monitoring allows for the tracking of offender movement in order to determine compliance with supervision plans. The Department only uses active GPS monitoring, which constantly monitors offender movements and provides agents with dynamic alerts of boundary violations. Offenders monitored on GPS consist of parolees, probationers who are monitored based on extenuating circumstances surrounding the nature of their offense, and offenders who have completed their parole and are wearing Lifetime GPS.

Table H1 shows the number of new Community Reentry Program participants by month and program site.

Table H2 shows the number of Community Reentry Program terminations by month and program site.

Table H3 shows the end of month populations by program site for the Community Reentry Program.

Table H4 breaks down the new electronic monitoring participants monthly by offender type.

Table H5 outlines monthly electronic monitoring terminations by offender type.

Table H6, lists end of month electronic monitoring populations by offender type.

Table H7, shows the 2013 end of month populations experienced by the GPS electronic tether program.

New Community Reentry Program Participants Monthly by Program Site

Calendar Years 2012 and 2013

In October 2007, the Intensive Detention Reentry Program (IDRP) was brought into the Community Reentry Programs. The IDRP began in July of 2004 as a result of the need to have an alternative for technical parole violators in counties where jail overcrowding had diminished the Department's ability to detain them. The goal was to provide parole agents the opportunity to detain parolees with compliance problems before they became more serious parole violators and, if needed, repeated incidents of noncompliance could be handled with repeated detentions.

Currently, the Department contracts with the Ingham County Jail to house parole violators for an average stay of about 30 days. In October 2012 the contract with the Clinton County Jail ended and the Wayne County IDRP was established within the Detroit

Reentry Center. One field agent is assigned to the Ingham County Jail to supervise the IDRP population. The field agent at the jail assists field agents in the community by developing an updated release plan for the parolee, which includes updated placement information, and outpatient or residential substance abuse recommendations based on assessments to determine level of care needed. While in the iails, parolees receive cognitive programming and Michigan Works employability skills training, including enrollment in the Michigan Works Talent Bank. Parolees complete and receive copies of resumes to use while searching for employment upon release.

The Residential Reentry Program (RRP) is currently operating at two sites. In 2008, the last Technical Rule Violator (TRV) center, Lake County TRV, changed its focus to Reentry by becoming the Lake County Residential Reentry Program. In October 2012, the Ryan Correctional Facility was repurposed and renamed the Detroit Reentry Center (DRC). The Tuscola Residential Reentry Program closed on October 23, 2012 and the program was reestablished inside the DRC.

Both sites house and work with parolees who need a Reentry refresher course when their behavior exhibits early signs of parole failure. DRC also provides programming to new parolees placed as a condition of their parole. DRC houses male parolees. Lake County houses both male and female parolees.

The below table shows the number of new Community Reentry Program participants by month and program site.

				IDI	RP					RF	RP			Tot	al
		Clir	iton	Ingl	nam	Wa	yne	Lake (County	Tus	cola	Det	roit	10	
Mo	onth	2012	2013	2012	2013	2012	2013	2012	2013	2012	2013	2012	2013	2012	2013
J.	an	62	-	199	132	-	302	116	134	48	-	-	85	425	653
F	eb	47	-	190	104	-	283	107	81	53	-	-	73	397	541
N	/lar	62	-	212	107	-	291	141	84	97	-	-	61	512	543
A	۱pr	60	-	229	118	-	232	109	98	60	-	-	91	458	539
M	lay	71	-	233	129	-	204	138	106	72	-	-	78	514	517
J	un	69	-	253	116	-	194	126	86	61	-	-	53	509	449
J	Jul	88	-	259	136	-	202	120	90	76	-	-	147	543	575
А	lug	73	-	271	142	-	138	138	91	100	-	-	159	582	530
S	Бер	64	-	217	111	-	184	100	97	66	-	-	76	447	468
C	Oct	39	-	262	134	-	158	132	117	32	-	125*	24	590	433
N	lov	-	-	182	111	226	138	89	84	-	-	50	85	547	418
D	Эес		-	152	116	228	170	63	94	-	-	59	17	502	397
To	otal	635	-	2,659	1,456	454	2,496	1,379	1,162	665	-	234	949	6,026	6,063
A	vg	63.5	_	221.6	121.3	227.0	208.0	114.9	96.8	66.5	-	78.0	79.1	502.2	505.3

^{* 100} were transfers from Tuscola RRP.

H2 Community Reentry Program Terminations Monthly by Program Site

Calendar Years 2012 and 2013

In 2013, out of the total 4,088 IDRP terminations (Ingham and Wayne), there were 4,085 parolees that successfully completed the IDRP. Among the total 1,982 RRP terminations (Lake County and Detroit), 1,831 parolees successfully completed the RRP. The 2013 average successful stay for parolees in the IDRP was 26.3 days (up from 24.3 days in 2012), and for the RRP 84.5 days (up from 65.1 days in 2012).

Unsuccessful IDRP and RRP terminations occurred in about 2.5% of all terminations for 2013. Parolees failed the RRP after an average of 39.4 days in 2013, compared to 35.9 days in 2012. Typical reasons for unsuccessful terminations from the RRP include:

- Abscond violation
- Medically/Psychologically unmanageable
- Substance abuse violations
- Rule violation (non-substance abuse)

- New felony/misdemeanor
- Threatening/assaultive behavior
- · Creating a disturbance
- Failure to follow rules of Reentry Center
- As determined by Central Office or Area Manager/ Center Manager

	ı						ı							
			ID	RP					RF	RP			Tot	al
	Clir	nton	Ingl	nam	Wa	yne	Lake (County	Tus	cola	Det	roit		
Month	2012	2013	2012	2013	2012	2013	2012	2013	2012	2013	2012	2013	2012	2013
Jan	50	-	154	173	-	282	100	137	83	-	-	24	387	616
Feb	61	-	216	103	-	276	103	79	73	-	-	58	453	516
Mar	49	-	189	106	-	292	129	77	49	-	-	91	416	566
Apr	62	-	233	116	-	271	97	125	55	-	-	67	447	579
May	72	-	243	123	-	239	129	86	96	-	-	107	540	555
Jun	64	-	235	120	-	187	120	84	60	-	-	59	479	450
Jul	88	-	273	134	-	221	139	106	73	-	-	97	573	558
Aug	79	-	261	144	-	170	135	98	68	-	-	54	543	466
Sep	60	-	220	114	-	161	117	100	74	-	-	63	471	438
Oct	97	-	261	133	-	199	138	101	88	-	0	104	584	537
Nov	-	-	220	115	1	140	79	84	-	-	66	57	366	396
Dec	-	-	160	112	211	157	64	82	-	-	50	42	485	393
Total	682	-	2,665	1,493	212	2,595	1,350	1,159	719	-	116	823	5,744	6,070
Avg	68.2	-	222.1	124.4	106.0	216.3	112.5	96.6	71.9	-	58.0	68.6	478.7	505.8

H3 End of Month Community Reentry Program Populations by Program Site

Calendar Years 2012 and 2013

The monthly new Community Reentry Program participants, monthly terminations, and average lengths of stay resulted in the end of month populations shown in the table below.

			IDI	RP					R	RP				
	Clir	nton	Ingl	nam	Wa	yne	Lake (County	Tus		Det	roit	Tot	al
Month	2012	2013	2012	2013	2012	2013	2012	2013	2012	2013	2012	2013	2012	2013
Jan	60	-	185	85	-	262	255	263	119	-	-	179	619	789
Feb	45	-	159	96	-	269	261	265	93	-	-	194	558	824
Mar	58	-	182	97	-	268	271	272	147	-	-	164	658	801
Apr	56	-	182	99	-	229	283	245	152	-	-	188	673	761
May	55	-	171	105	-	194	292	265	128	-	-	159	646	723
Jun	60	-	189	101	-	201	298	267	129	-	-	153	676	722
Jul	60	-	175	103	-	182	279	250	132	-	-	203	646	738
Aug	54	-	184	101	-	150	282	243	164	-	-	308	684	802
Sep	58	-	181	98	-	173	265	240	156	-	-	321	660	832
Oct	-	-	182	99	-	132	259	256	-	-	125	241	566	728
Nov	-	-	147	95	225	130	269	256	-	-	109	269	750	750
Dec	-	-	139	99	242	143	269	268	-	-	118	244	768	754
Avg	56.2	-	173.0	98.2	233.5	194.4	273.6	257.5	135.6	-	117.3	218.6	658.7	768.7

New Electronic Monitoring Participants Monthly by Offender Type Calendar Years 2012 and 2013

The Electronic Monitoring Center is staffed 24/7 year round. Monitored probationers and parolees are assigned to and supervised by field agents throughout the State, but all monitoring of the equipment, alert processing and notification, and inventory control is managed through the Monitoring Center. The Center also contracts to provide monitoring services for Community Electronic Monitoring (CEM) and for the Regional Detention Services System (RDSS).

The table below breaks down the new electronic monitoring participants by month and type of offender.

	Pai	role	Parol	e SAI	Prob	ation	Probati	ion SAI	CE	EM	RD	ss	То	tal
Month	2012	2013	2012	2013	2012	2013	2012	2013	2012	2013	2012	2013	2012	2013
Jan	244	209	112	139	155	126	19	23	16	8	37	35	583	540
Feb	250	162	136	79	140	121	32	14	9	11	35	29	602	416
Mar	298	198	133	112	133	100	29	21	12	11	25	13	630	455
Apr	262	193	135	136	128	139	24	10	10	7	36	22	595	507
May	276	220	145	115	129	155	23	22	9	12	29	27	611	551
Jun	232	165	133	104	124	111	20	22	14	9	37	27	560	438
Jul	*	220	*	136	*	125	*	28	*	7	*	23	*	539
Aug	264	193	150	100	133	133	19	24	19	9	32	27	617	486
Sep	188	223	104	122	99	118	19	28	15	5	32	19	457	515
Oct	218	325	106	130	118	168	24	19	11	5	30	29	507	676
Nov	195	185	93	90	136	107	19	22	9	9	18	21	470	434
Dec	145	171	103	111	107	99	16	26	17	5	25	16	413	428
Total	2,572	2,464	1,350	1,374	1,402	1,502	244	259	141	98	336	288	6,045	5,985
Avg	233.8	205.3	122.7	114.5	127.5	125.2	22.2	21.6	12.8	8.2	30.5	24.0	549.5	498.8

^{*} Unavailable due to electronic monitoring software platform conversion.

Sources: Corrections Management Information System (CMIS) and Field Operations Administration

H5 Monthly Electronic Monitoring Terminations by Offender Type

Calendar Years 2012 and 2013

The table below shows the monthly electronic monitoring terminations by offender type. The following are typical reasons for unsuccessful terminations on electronic monitoring:

- Substance abuse violation
- Curfew violation
- · Tampering with tether device
- · Abscond violation

- New felony
- Administrative termination, which occurs when the offender is unable to continue for reasons beyond their control, such as loss of home placement, hospitalization, or commitment to a treatment program.

	Pai	role	Parol	e SAI	Prob	ation	Probati	ion SAI	CE	ΕM	RD	ss	То	tal
Month	2012	2013	2012	2013	2012	2013	2012	2013	2012	2013	2012	2013	2012	2013
Jan	325	243	104	130	127	129	16	24	12	19	28	38	612	583
Feb	298	191	79	89	121	116	7	25	13	9	24	23	542	453
Mar	277	170	111	96	134	124	21	13	11	13	36	37	590	453
Apr	292	206	108	104	108	126	22	16	10	8	18	33	558	493
May	303	229	101	149	135	140	16	28	10	11	36	18	601	575
Jun	282	217	119	107	126	131	25	23	8	12	17	34	577	524
Jul	*	240	*	134	*	147	*	22	*	9	*	27	*	579
Aug	304	190	128	118	137	132	21	16	16	8	41	27	647	491
Sep	244	189	126	96	111	116	9	13	12	6	34	22	536	442
Oct	301	203	123	132	138	142	18	25	22	6	26	22	628	530
Nov	222	232	140	116	128	123	24	17	5	6	30	24	549	518
Dec	203	198	118	105	117	114	19	26	8	7	25	18	490	468
Total	3,051	2,508	1,257	1,376	1,382	1,540	198	248	127	114	315	323	6,330	6,109
Avg	277.4	209.0	114.3	114.7	125.6	128.3	18.0	20.7	11.5	9.5	28.6	26.9	575.5	509.1

^{*} Unavailable due to electronic monitoring software platform conversion.

Sources: Corrections Management Information System (CMIS) and Field Operations Administration

H6 End of Month Electronic Monitoring Populations by Offender Type Calendar Years 2012 and 2013

The Electronic Monitoring Center has equipment to handle approximately 2,800 offenders on RF monitoring. While fully operational at that level in the past, a considerable reduction in numbers has occurred since the implementation of the 1998 Truth-in-Sentencing legislation, which has caused the number of prisoners in the Community Residential Program (CRP) to fall from around 1,500 prisoners on electronic monitoring

to no prisoners in the CRP as of December 31, 2009.

The monthly new monitoring participants, monthly monitoring terminations, and average lengths of stay resulted in the end of month electronic monitoring populations shown in the table below.

	Pare	ole	Parol	e SAI	Prob	ation	Probat	ion SAI	CE	EΜ	RD	ss	То	tal
Month	2012	2013	2012	2013	2012	2013	2012	2013	2012	2013	2012	2013	2012	2013
Jan	1,324	840	298	293	481	412	47	59	30	13	99	65	2,279	1,682
Feb	1,238	783	333	284	476	410	69	48	34	16	92	72	2,242	1,613
Mar	1,225	807	340	300	469	387	73	55	16	13	70	54	2,193	1,616
Apr	1,207	804	344	329	488	402	74	47	18	11	76	45	2,207	1,638
May	1,142	762	361	300	473	417	69	45	11	13	65	53	2,121	1,590
Jun	1,081	708	374	301	469	397	60	47	17	10	76	49	2,077	1,512
Jul	1,050	705	354	303	442	377	53	51	15	8	71	44	1,985	1,488
Aug	1,075	696	381	285	433	376	51	61	18	8	70	43	2,028	1,469
Sep	1,038	733	360	312	424	383	59	78	22	8	71	46	1,974	1,560
Oct	951	781	346	313	403	413	67	71	11	7	74	53	1,852	1,638
Nov	920	739	296	289	414	404	64	75	15	9	68	52	1,777	1,568
Dec	853	715	282	293	412	389	59	75	24	9	69	52	1,699	1,533
Avg	1,092.0	756.1	339.1	300.2	448.7	397.3	62.1	59.3	19.3	10.4	75.1	52.3	2,036.2	1,575.6

H7 Monthly GPS Electronic Tether Program Activity Calendar Year 2013

The use of Global Positioning System (GPS) monitoring allows for the tracking of offender movement in order to determine compliance with supervision plans. The Department only uses active GPS monitoring which constantly monitors offender movements and provides agents with dynamic alerts of boundary violations. Passive GPS monitoring, which stores offender movement information for later review, is no longer used by the Department.

Offenders monitored on GPS consist of parolees who may be monitored up to 2 years, 23 probationers who are monitored based on extenuating circumstances surrounding the nature of their instant offense, and 49 offenders who have completed their parole and are wearing Lifetime GPS.

Pursuant to state law, if an offender is sentenced to prison for CSC 2nd the sentencing court also must sentence the offender to lifetime GPS if the offense was committed on or after August 28, 2006, at the time of the offense the offender was 17 years of age or older, and the victim was less than 13 years of age. The same held true for CSC 1st offenders until an appellate court ruling dated

May 17, 2012 which stated that if an offender is sentenced to prison for CSC 1st for an offense that was committed on or after August 28, 2006 the sentencing court must also sentence the offender to lifetime GPS regardless of the age of the defendant or the age of the victim.

Alerts for Lifetime GPS offenders who have completed their parole are routed through the Michigan State Police for investigation and possible referral for a new felony warrant. The Department does not have any jurisdiction over Lifetime GPS offenders who have completed their parole. To balance public safety interests and available resources, parolees released from prison on or after January 8, 2007 whose current offense requires registration under the Sex Offender Registration Act shall be monitored on some form of electronic monitoring whenever practical. The Parole Board may waive GPS monitoring when medical and/or mental capacity issues make it impractical. GPS monitoring may also be used for select parolees as an intervention or sanction for non-compliance with the order for parole.

GPS electronic monitoring shall be used for prisoners granted parole for offenses listed below:

Conviction Charge	Technology/Length (Revised March 2, 2012)	
CSC - 1st Degree	If Lifetime GPS: GPS for life (current term and beyond). If not Lifetime GPS case: - If any VASOR (or any other MDOC approved sex offender assessment tool) or COMPAS (Violence/Recidivism) score is HIGH or victim was a stranger or non-family member, GPS is required for their entire term. - If the offenders highest VASOR (or any other MDOC approved sex offender assessment tool) or COMPAS (Violence/Recidivism) score is MODER-ATE or LOW and the victim was a family member, GPS is only required for the first year. If the parolee is in compliance with supervision they shall be reduced to RF for the remainder of their parole term.	
CSC - 2nd Degree	If Lifetime GPS: GPS for life (current term and beyond). If not Lifetime GPS case: GPS for the first year. If the parolee is in compliance with supervision they shall be reduced to RF for the remainder of their parole term.	
CSC - 3rd Degree	GPS for the first year. If the parolee is in compliance with supervision they shall be reduced from GPS to RF for the remainder of their term.	

Conviction Charge	Technology/Length (Revised March 2, 2012)	
Requires Sex Offender Registration	GPS for a minimum of the first 6 months. If the parolee is in compliance with supervision they shall be reduced from GPS to RF for the remainder of their term.	
Failure to Register as Sex Offender	GPS for a minimum of the first 6 months. If the parolee is in compliance with supervision they shall be reduced from GPS to RF for the remainder of their term.	
Aggravated Stalking or serving any other sentence with a concurrent probation term for Aggravated Stalking	GPS for the entire term of parole.	
Domestic Violence - Third Offense	GPS for the first six months for offenders whose parole date is on or after 2/17/12. For offenders who paroled prior to 2/17/12, RF for the first six months. Parolees convicted of Domestic Violence 3rd on or after 2/17/12 who are not returned to prison as a result of the conviction are required to be on GPS for six months after community supervision continues.	
Parole Board Ordered to GPS	GPS for a minimum of the first 6 months. If the parolee is in compliance with supervision they shall be reduced from GPS to RF for a minimum of 6 additional months.	

During 2013, there were 3,205 GPS activations and 3,522 terminations. Of the 3,522 terminations, 426 (12.1%) were for administrative reasons. For the remaining 3,096 terminations, 413 (13.3%) were a result of technical violations, 113 (3.6%) were a result of new sentence failures, 123 (4.0%) are currently absconders, and 2,447 (69.5%) were a result of

successful completion of GPS. Of the 413 terminations that were a result of technical violations, 128 were for uncharged criminal behavior, making up 31.0% of technical violations and 3.6% of all terminations.

The table below shows the 2013 end of month GPS populations.

	Global Positioning System (GPS)
Jan	2,356
Feb	2,321
Mar	2,322
Apr	2,358
May	2,365
Jun	2,343
Jul	2,310
Aug	2,349
Sep	2,373
Oct	2,482
Nov	2,433
Dec	2,363

Office of Community Corrections



This section provides data on the Office of Community Corrections (OCC).

OCC works with local units of government and criminal justice professionals to implement Michigan's Community Corrections Act, P.A. 511 of 1988. The purpose of the Act is to increase the range and utilization of community sanctions and services for non-violent offenders in order to reduce admissions to prison. The OCC implements program policies, guidelines and standards, and provides technical assistance to local units of government to develop and implement locally-developed comprehensive corrections plans. These plans outline criminal justice problems and how policies and practices and P.A. 511 funds will address them.

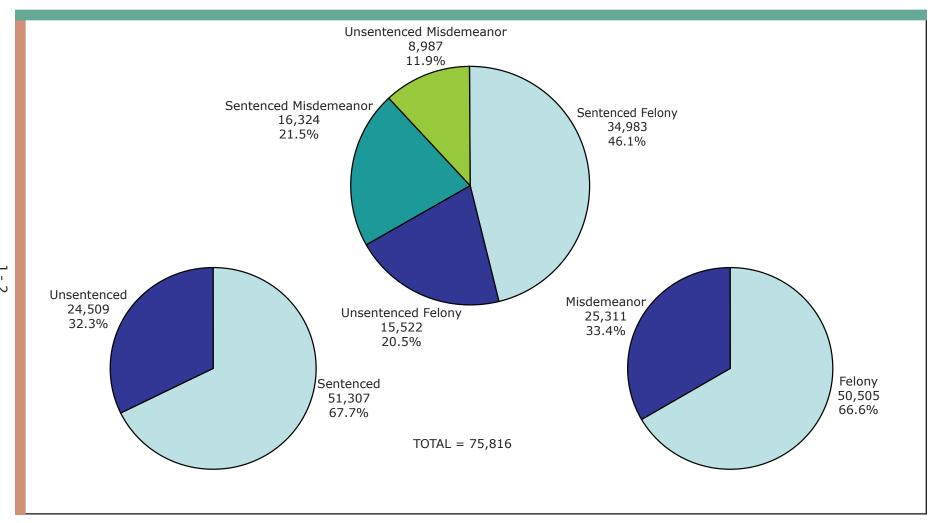
Local governments voluntarily participate in the implementation of the Act through forming Community Corrections Advisory Boards (CCABs) which have responsibilities for developing comprehensive corrections plans. The plans establish the framework for applications for funds. At various times since 1989, 80 of the 83 counties across the state have elected to participate in implementation of the Act through the formulation of single-county, multi-county and county-city Community Corrections Advisory Boards.

During Fiscal Year 2013, \$13,503,120 was awarded for community corrections plans and services to 73 counties, \$16,075,500 for probation residential services, and \$1,396,303 for the drunk driver jail reduction and community treatment program.

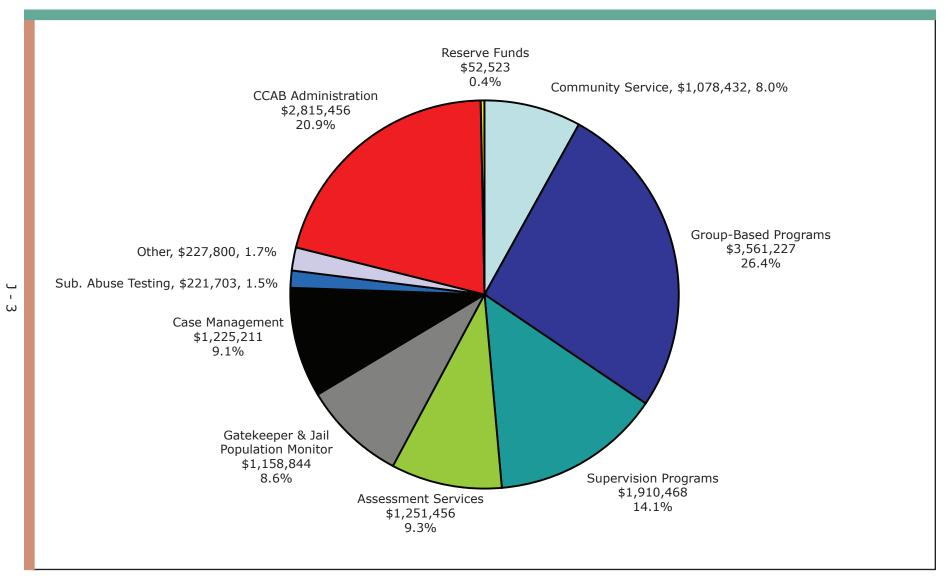
The number of new enrollees in community corrections programs during FY 2013 was 75,816. **Chart J1** shows the number of offenders determined eligible and enrolled in programs by crime class and legal status. **Chart J2** shows the award of comprehensive plans and services funds by program category. **Table J3** details the actual average daily population of probation residential services.

J1 Offenders Enrolled in P.A. 511 Community Corrections Programs FY 2013

By Crime Class and Legal Status at Enrollment



Source: Office of Community Corrections



Source: Office of Community Corrections

J3 FY 2013 Probation Residential Services

	ACTUAL AVERAGE
PROGRAM	DAILY POPULATION
ALLEGAN	7.2
BARRY	2.8
BAY	15.7
BERRIEN	27.1
BRANCH	4.3
CALHOUN	15.4
CASS	7.2
CHARLEVOIX	0.4
CLINTON	3.9
Central U.P.	0.3
EASTERN U.P.	0.6
EATON	9.6
EMMET	0.2
GENESEE	74.6
GRATIOT	0.2
INGHAM	19.5
IONIA	3.0
ISABELLA	2.6
JACKSON	19.9
KALAMAZOO	39.6
KENT	58.6
LENAWEE	4.4
LIVINGSTON	10.1
MACOMB	66.2
MANISTEE/BENZIE	0.5
MARQUETTE	1.6
MECOSTA	1.5
MIDLAND	5.7
MONROE	23.1
MONTCALM	2.9
MUSKEGON	32.6
NORTHERN MICHIGAN	1.8
OAKLAND	87.6
OGEMAW/ARENAC	0.4
OTTAWA	2.9
ROSCOMMON	0.7
	38.5
SAGINAW SHIAWASSEE	
	0.5
ST. CLAIR	20.2
ST. JOSEPH	17.7
SUNRISE SIDE	2.2
13th JUDICIAL CIRCUIT	3.7
THUMB AREA REGIONAL	16.6
VAN BUREN	9.9
WASHTENAW	13.5
WAYNE	138.0
WEST CENTRAL U.P.	7.1
WEXFORD/MISSAUKEE	1.2
TOTAL	823.9*

 $[\]ensuremath{^{*}}$ Total is rounded to the nearest tenth.

Source: Office of Community Corrections